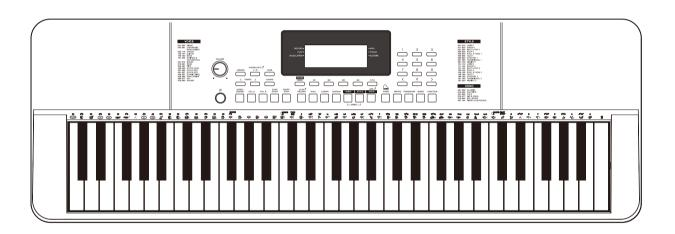






Owner's Manual







•











INFORMATION FOR YOUR SAFETY!

THE FCC REGULATION WARNING (for USA)

This equipment has been tested and found to comply with the limits for a Class B digital device, pursuant to Part 15 of the FCC Rules

These limits are designed to provide reasonable protection against harmful interference in a residential installation. This equipment generates, uses, and can radiate radio frequency energy and, if not installed and used in accordance with the instructions, may cause harmful interference to radio communications. However, there is no guarantee that interference will not occur in a particular installation. If this equipment does cause harmful interference to radio or television reception, which can be determined by turning the equipment off and on, the user is encouraged to try to correct the interference by one or more of the following measures:

- Reorient or relocate the receiving antenna.
- Increase the separation between the equipment and receiver
- Connect the equipment into an outlet on a circuit different from that to which the receiver is connected.
- Consult the dealer or an experienced radio/TV technician for help.

Unauthorized changes or modification to this system can void the user's authority to operate this equipment.

CAUTION

The normal function of the product may be disturbed by Strong Electro Magnetic Interference. If so, simply reset the product to resume normal operation by following the owner's manual. In case the function could not resume, please use the product in other location.

PRECAUTIONS

PLEASE READ CAREFULLY BEFORE PROCEEDING

Please keep this manual in a safe place for future reference.

Power Supply

Please connect the designated DC adaptor to an AC outlet of the correct voltage.

Do not connect it to an AC outlet of voltage other than that for which your instrument is intended.

Unplug the DC power adaptor when not using the instrument, or during electrical storms.

Connections

Before connecting the instrument to other devices, turn off the power to all units. This will help prevent malfunction and / or damage to other devices.

Location

Do not expose the instrument to the following conditions to avoid deformation, discoloration, or more serious damage:

- Direct sunlight
- Extreme temperature or humidity
- Excessive dusty or dirty location
- Strong vibrations or shocks
- Close to magnetic fields

Interference with other electrical devices

Radios and televisions placed nearby may experience reception interference. Operate this unit at a suitable distance from radios and televisions.

Cleaning

Clean only with a soft, dry cloth.

Do not use paint thinners, solvents, cleaning fluids, or chemical-impregnated wiping cloths.

Handling

Do not apply excessive force to the switches or controls.

Do not let paper, metallic, or other objects into the instrument. If this happens, remove the electric plug from the outlet. Then have the instrument inspected by qualified service personnel.

Disconnect all cables before moving the instrument.













Contents

Panel & Display Description
Front Panel4
Rear Panel5
Display5
Setup
Power Supply6
Connections
Connecting an MP3/CD Player7
Connecting an Audio Equipment7
Connecting a pair of Headphones7
Connecting a Microphone7
Connecting a Sustain Pedal7
Connecting a Computer7
Power Switch and Master Volume8
District the Demos
Playing the Demos8
Playing the Voices
Playing a Voice9
Playing Two Voice Simultaneously-DUAL9
Playing Different Voices with Both hands-LOWER9
Touch9
Sustain
DSP Effect
Transpose
Octave
Piano Mode
Auto Accompaniment
Selecting a Style11
Playing a Fill11
Intro/Ending11
Sync Start12
Fade In/Out12
Accompaniment Volume12
Tempo12
Auto Bass Chord13
Chord Basics13
One Touch Setting14
Metronome
Turning on the Metronome14
Selecting the Beat14

Arpeggiator	15
Mixer	15
Function Menu	40
•	
• •	
Auto Power Off	18
Register Memory	r
Selecting a Registration Bank	19
Chord Dictionary	19
Playing the Songs	
Lesson Mode	20
Recording and Playback	21
MIDI Function	
What's MIDI?	21
MIDI Connection	21
Trouble Shooting	22
Specifications	22
Appendices	
Voice List	23
Style List	28
Song List	30
MIDI Implementation Chart	32



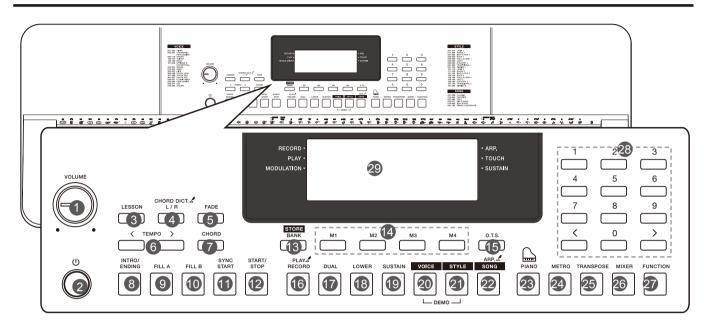






Panel & Display Description

Front Panel



1. [VOLUME] Knob

Adjust the master volume.

2. [0] Button

Turn the power on or off.

3. [LESSON] Button

Enter the lesson mode.

4. [L/R] Button

Choose to practice the left hand or right hand part.

[CHORD DICT.] Button

Turn the chord dictionary function on or off.

5. [FADE] Button

Turn the Fade In/Out function on or off.

6. [TEMPO +/-] Buttons

Adjust the current tempo value.

7. [CHORD] Button

Enter the Chord Mode.

8. [INTRO/ENDING] Button

Play the Intro or Ending pattern.

9. [FILL A] Button

Play the fill-in pattern A.

10. [FILL B] Button

Play the fill-in pattern B.

11. [SYNC START] Button

Turn the Sync Start function on or off.

12. [START/STOP] Button

Start or stop playing the style or song.

13. [BANK] Button

Switch between memory banks.

[STORE] Button

Register the current panel settings.

14. [M1]~[M4] Buttons

Recall the registered panel settings.

15. [O.T.S.] Button

Turn the One Touch Setting function on or off.

16. [RECORD] Button

Enter the Record Mode. **IPLAY1 Button**

Play back the recording.

17. [DUAL] Button

Turn the dual function on or off.

18. [LOWER] Button

Turn the lower function on or off.

19. [SUSTAIN] Button

Turn the sustain function on or off.

20. [VOICE] Button

Switch to Voice Mode.

Press [VOICE] and [STYLE] at the same time to enter Demo Mode.

21. [STYLE] Button

Switch to Style Mode.

Press [VOICE] and [STYLE] at the same time to enter Demo Mode.

22. [SONG] Button

Switch to Song Mode.

[ARP.] Button

Turn the Arpeggiator function on or off.

23. [PIANO] Button

Turn the Piano Mode on or off.

24. [METRO] Button

Turn the metronome on or off.

25. [TRANSPOSE] Button

Adjust the Transpose value.

26. [MIXER] Button

Enter the Mixer menu.

27. [FUNCTION] Button

Enter the function menu.

28. [+]/[-] and Number Buttons

Set parameters value or select the number.

29. LCD Display

Display all parameters and values related to the current operation.











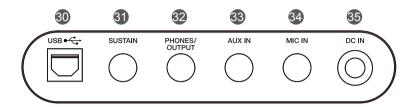






Panel & Display Description

Rear Panel



30. USB Jack

Connect to a computer.

31. SUSTAIN Jack

Connect a sustain pedal.

32. PHONES/OUTPUT Jack

Connect a pair of headphones or an audio equipment.

33. AUX IN Jack

Connect an external audio source, such as MP3 or CD player.

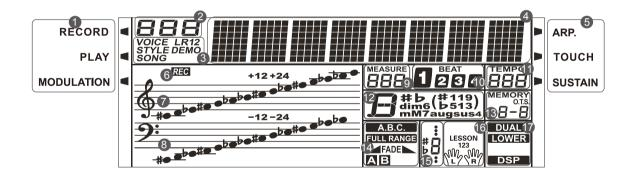
34. MIC Jack

Connect a microphone.

35. DC IN Jack

Connect the DC 12V power adapter.

Display



- 1. RECORD/PLAY/MODULATION
- 2. NUMBER
- 3. VOICE/STYLE/DEMO/SONG
- 4. CHARACTER
- 5. ARP/ TOUCH/SUSTAIN
- 6. RECORD
- 7. TREBLE CLEF
- 8. BASS CLEF
- 9. MEASURE

- 10. BEAT
- **11. TEMPO**
- 12. CHORD
- 13. MEMORY/O.T.S.
- 14. A.B.C./FULL RANGE/FADE/A/B
- **15. NOTE INDICATION**
- 16. LESSON
- 17. DUAL/LOWER/DSP



















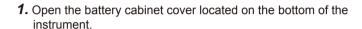
This section contains information about setting up your instrument and preparing to play. Please go through this section carefully before turning the power on.

Power Supply

You can power the instrument either by batteries or by power adaptor. Follow the instructions described below.

Using Batteries

The instrument needs 6 pieces of AA (NO.5) or equivalent alkaline batteries for power supply.





3. Replace the cabinet cover. Make sure it locks firmly in place.

Notes:

- 1. Do not mix using any used and new batteries.
- 2. Always use the same types of batteries.
- **3.** Remove the batteries when the instrument is not in use for a long period of time.

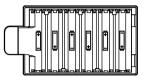
Using Power Adaptor

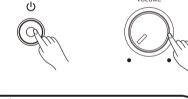
- 1. Turn down the volume before connecting to power supply.
- 2. Connect the adaptor to the DC IN jack of the instrument.
- **3.** Plug the adaptor into an AC outlet. This will automatically cut off the battery power supply.

Notes:

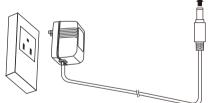
- In order to save energy, the instrument will automatically shut down after 30 minutes if it is not used. (Please refer to Auto Power Off).
- **2.** For your safety, please unplug the instrument when it is not in use or during a thunderstorm.

























Connections

Connecting an MP3/CD Player

The rear-panel AUX IN jack receives audio signals from an external audio source such as an MP3 or a CD player.

Use an audio cable to connect the AUX IN jack of the instrument to the OUTPUT jack of the MP3/CD player. The instrument's speakers will play the music transmitted from the external player, and you can play along.

Connecting an Audio Equipment

The rear-panel PHONES/OUTPUT jack delivers the output of the instrument to an external audio equipment such as a keyboard amplifier, a stereo sound system, a mixing console, or a recorder. Use an audio cable to connect the PHONES/OUTPUT jack of the instrument to the INPUT jack of the external audio equipment.

Notes:

- 1. Turn off the power to all units before connecting or disconnecting the external equipment.
- 2. To avoid damaging the speakers, please set the master volume to minimum level before turning on the power.

Connecting a pair of Headphones

A standard pair of stereo headphones can be connected to the PHONES/OUTPUT jack for private practice or late-night playing. The internal stereo speaker system is automatically shut off when a pair of head phones is plugged into this jack.

Note:

Do not listen with the headphones at high volume for long periods of time. Doing so may cause hearing loss.

Connecting a Microphone

You can plug a microphone to the MIC jack to sing along with your keyboard performance or song playback.

- 1. Set the master volume to minimum level before connecting or disconnecting a microphone.
- 2. Plug a microphone into the MIC jack.
- 3. Adjust the master volume to an appropriate level.

Connecting a Sustain Pedal

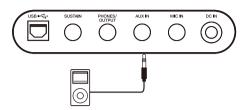
An optional footswitch can be plugged into the sustain jack and be used to switch sustain on or off. Simply by pressing the pedal, you will have a natural sustain as you play.

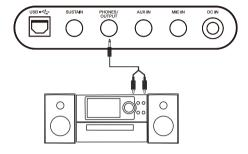
Connecting a Computer

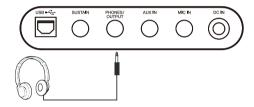
Use a standard USB cable to connect the USB jack of the instrument to the USB port of a computer. You can transmit MIDI messages between the instrument and the computer.

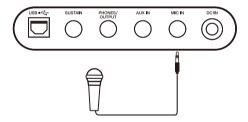
Notes:

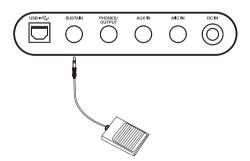
- 1. Do not set the USB device to be input and output simultaneously when setting the software on the computer. Otherwise, the sound will be overlapped when playing the keyboard.
- 2. We recommend using a USB2.0 interface to connect the instrument to computer.

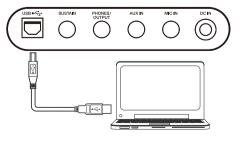


























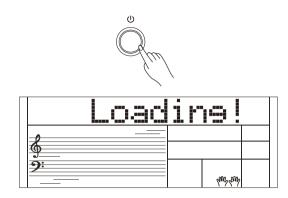


Power Switch and Master Volume

Power Switch

Before you switch your instrument on, please turn down the volume of instrument and the connected audio equipment first.

- **1.** Make sure the instrument is properly connected to power supply.
- 2. Press POWER SWITCH, the LCD screen is lit, and displays "Loading!", indicating the instrument is powered on.



Master Volume

Rotate the [VOLUME] knob clockwise to increase the master volume or counter-clockwise to decrease it. You can use the knob to set the desired volume level.

If the speakers do not produce sound, please check if the master volume is set too low or if headphones are plugged into the PHONES jack.



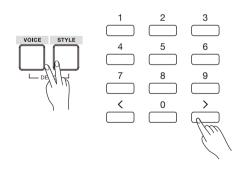
Playing the Demos

The instrument features a variety of demo songs.

- 1. Press the [STYLE] and [VOICE] buttons simultaneously to start playing all demo songs in a loop. The LCD will display the current demo number and name.
- 2. Select a demo song. Use the number keys, the [+]/[-] buttons to select the desired demo song.
- 3. Press the [STYLE] and [VOICE] buttons simultaneously again or press the [START/STOP] button to stop playing and exit the demo mode.

Note:

During demo playback, only the following buttons will work: [START/STOP], [TEMPO -]/[TEMPO +], [+]/[-], the Number buttons, [VOLUME] and [POWER].



DEMO ILIF III III III				
2		CC9	2	130 MEMORY
9 :				- 1
		A	Luns Luns	DSP















Playing the Voices

The instrument features a variety of exceptionally realistic voices. Please refer to Voice List.

Playing a Voice

1. Press the [VOICE] button. Enter the VOICE mode. LCD shows "VOICE R1", the voice number and the voice name.

2. Select a voice. Use the number keys, the [+]/[-] buttons to select the voice you want to play.

3. Play the voice. Play the keyboard and enjoy the beautiful voice.

Note:

When the DUAL and LOWER function is on, you can press [VOICE] button repeatedly to choose the voice source. The corresponding LCD indicator will highlight between R1, R2, and L.

Playing Two Voice Simultaneously-DUAL

- 1. Press the [DUAL] button to turn on the dual function. LCD shows "VOICE R2", the dual voice number and name.
- 2. Use the number keys, the [+]/[-] buttons to select a voice for VOICE R2.
- 3. Play the keyboard, you will hear two different voices layered together, just like two different instruments being played at the same time.
- 4. Press the [DUAL] button again to turn off the dual function.

Playing Different Voices with Both hands-LOWER

The Lower function splits the keyboard into two areas so as to create different voices for each of your hands. The left hand voice is the lower voice "L".

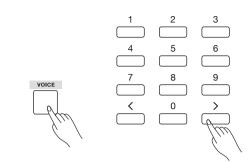
- 1. In idle mode, press the [LOWER] button to turn the lower function on. The LCD displays the left hand voice name and number, and the indicator "VOICE L" and "LOWER".
- 2. Use the number keys, the [+]/[-] buttons to select a voice for VOICE L.
- 3. Play the keyboard with both hands, and you will hear two different voices.
- 4. Press the [LOWER] button again to turn off the lower function.

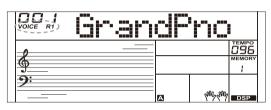
Split Point

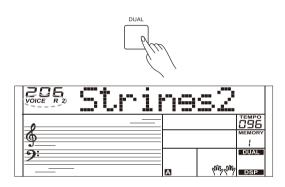
The key on the keyboard that separates voice L and voice R1/R2 is called the "split point". The default split point is at F#3 (19), however you can assign it to any other key. Refer to the Function Menu.

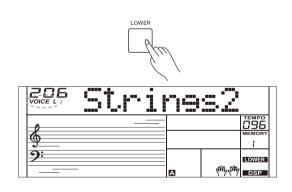
Touch

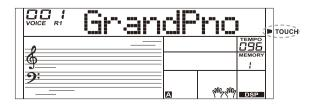
The keyboard is equipped with a touch response feature that lets you dynamically and expressively controls the level of the voice with your playing strength - just as on an acoustic instrument. Please refer to the function menu to adjust the touch level.























Playing Voices

Sustain

When the Sustain feature is ON, all notes played on the keyboard will have a longer sustain. Press the [SUSTAIN] button to turn sustain on or

Note:

When using a sustain pedal, you can produce a much stronger and more natural sustain effect than by using the [SUSTAIN] button.

DSP Effect

The DSP simulates sounds in real environment. With the DSP effects, you can add ambiance and depth to your performance in a variety of

The function is turned on by default. You can refer to the function menu to turn the DSP effect on or off.

Transpose

Transpose function allows the overall pitch of the instrument to be transposed up or down by one octave in semitone steps.

- 1. the [TRANSPOSE] button to enter transpose menu. The LCD shows the current transpose value.
- 2. Use [+]/ [-] buttons to adjust the transpose value.
- **3.** Press the [+] and [-] buttons simultaneously to reset the transposition

Octave

The octave function will shift the pitch of the specified voice layer up or down in the step of an octave.

You can refer to the function menu to adjust the octave value.

Note:

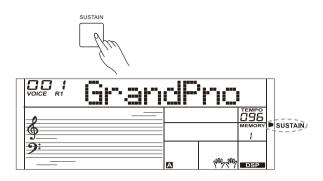
After adjusting the octave, notes in the highest and lowest keyboard range may not sound normally.

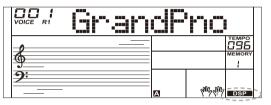
Piano mode

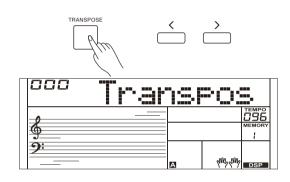
This function is to set the voice of the entire keyboard to piano instantly.

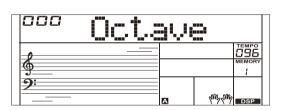
- 1. Press [PIANO] button to enter or exit piano mode.
- 2. In piano mode, you can play the accompaniment as in the other modes, but it plays only the rhythm part.

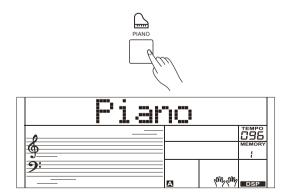
In piano mode, the A.B.C. is automatically turned off.



























The auto accompaniment function puts a full backing band at your fingertips. All you have to do is to play chords with your left hand, and the accompaniment will automatically play along, instantly following the chords you play. With auto accompaniment, even a solo performer can enjoy playing with the backing of an entire band or orchestra. The instrument features a variety of styles, please refer to the Style List. Try selecting the different styles and enjoy the auto accompaniment

Selecting a Style

- Press the [STYLE] button.
 Enter the STYLE mode. LCD shows "STYLE", the style number and the style name.
- 2. Use the number keys, the [+]/[-] buttons to select the style you want to play.
- Press the [START/STOP] button to start the rhythm tracks of the auto accompaniment.

Sync Start

When style stops, press the [SYNC START] button to turn on the function. The beats on LCD will flash along with the tempo.

- In Sycn Start mode, if the A.B.C. function is turned off, you can press
 a key on the keyboard to start playing auto accompaniment of the
 rhythm track.
- 2. In Sycn Start mode, if the A.B.C. function is in use, you can press a key on the chord range of the keyboard to start playing auto accompaniment of all tracks.

Intro/Ending

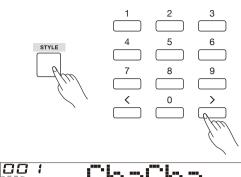
The intro is an opening section of a song. When the intro pattern finished, the system will automatically shift to the main section.


Ending is the ending section of a song. When the ending is finished, accompaniment automatically stops. The length of the ending differs depending on the selected style.

- 1. Press the [STYLE] button.
- 2. Select a style.
- 3. Turn the Chord Mode on.
- 4. Turn SYNC START on.
- **5.** Press the [INTRO/ENDING], the "A" or "B" flashes on LCD, the style is ready to play.
- 6. It will start the accompaniment as soon as you start playing in Chord section. When the playback of the intro is finished, it automatically switched to main A or B section.
- 7. Press the [INTRO/ENDING] again to play the ending section. When the ending is finished, the auto accompaniment automatically stops.

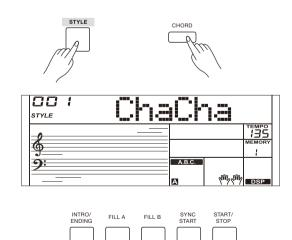
Note:

If you press [FILL A] or [FILL B] before the ending is finished, it will play a fill-in then switch to the corresponding main section.























Playing a Fill

Auto fill in function automatically adds a fill to your performance. When the fill-in is finished, accompaniment shifts to the Main section (A,B).

Note:

If you keep pressing [FILL A]/[FILL B] buttons during style playback, the fill-in pattern will repeat playing until the button is released. Playback will then shift to the related MAIN section.

When style stops, press the [FILL A]/[FILL B] buttons to select a MAIN section. "A or B" will highlight on LCD.

Fade In/Out

Fade In

Starting the style with fade in produces a smooth beginning, the volume increases from low to high. Press the [FADE] button when Style is stopped, LCD will show FADE. Press the [START/STOP] button to start Style playing. LCD will show FADE.

The Accompaniment Volume will change from 0 to the set value in about 8 seconds. The keyboard volume will change from 0 to default value at the same time.

Fade Out

Stopping the style with fade out produces a smooth ending, the volume decreases from high to low. Press the [FADE] button during Style playing. LCD will show FADE ▶.

The Accompaniment Volume will change from the set value to 0 in about 8 seconds, and the style stops.

Accompaniment Volume

The function adjusts the accompaniment volume, so as to keep an appropriate balance between the accompaniment volume and the voice volume.

Press repeatedly the [MIXER] button to enter the mixer menu, and when the LCD displays "Accomp", you can adjust the volume level over the range of 0-32. LCD will show the current volume level.

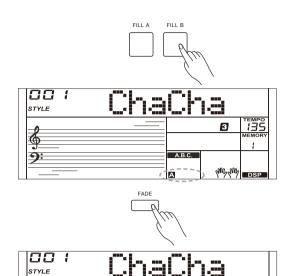
Notes:


In the mixer menu, press both [-] and [+] buttons simultaneously to mute the accompaniment part. LCD shows "OFF Accomp". Press both buttons again to unmute the accompaniment volume.

Tempo

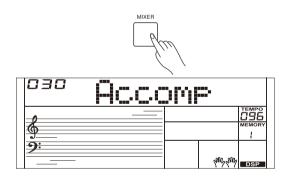
Each style of the instrument has been programmed with a default tempo; however, you can change it as needed.

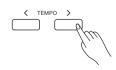
- Use the [TEMPO -]/[TEMPO +] buttons to change the tempo. The value ranges from 30 to 280.
- **2.** Hold down the [TEMPO -]/[TEMPO +] buttons to change the tempo quickly.
- **3.** Press the [TEMPO+] and [TEMPO-] buttons simultaneously to restore the default tempo setting.





TEMPO 135






















Auto Bass Chord

1. Press the [CHORD] button, the LCD will display the "A.B.C." indicator. The left hand section of the keyboard is the chord section. You can play different chords in the chord section.

Press [CHORD] button again to enter Full Range mode. The "FULL RANGE" indicator will be lit. You can play chords over the entire keyboard in multi-fingering.

- **2.** Play chords in the chord section, and the LCD will display the corresponding chord names.
- **3.** Split Point Setting Please refer to the function menu to set the split point. The split point and the keys to its left all belong to the chord section.



Chord Basics

A chord, in music, is any harmonic set of three or more notes that is heard as if sounding simultaneously. The most frequently encountered chords are triads. A triad is a set of three notes that can be stacked in thirds. When stacked in thirds, the triad's members, from lowest pitched tone to highest, are called: the Root, the Third, and the Fifth.

Triad Type

There are following basic triad types:

Major Triad	A root with a major third added above and a perfect fifth
	will consist as a "Major Triad".
Minor Triad	A root with a minor third added above and a perfect fifth
	will consist as a "Minor Triad".
Augmented	A root with a major third added above and an
Triad	augmented fifth will consist as an "Augmented Triad".
Diminished	A root with a minor third added above and a diminished
Triad	fifth will consist as a "Diminished Triad".

Chord Inversion


We define this chord its root is not in the bass (i.e., is not the lowest note) as an inversion chord. When the root is in the bass, we call the chord: root-position chord. If we put the Third and Fifth in the root position, then it forms "Inversion", we call this chord "Inversion Chord". See the following major triad and its inverted chord.

Chord Name

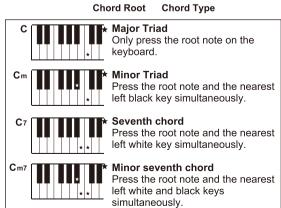
The chord name contains two parts content: Chord root and Chord type.

Single Finger

Single finger type not only can detect single finger but also can detect multi finger. And the single finger makes it easily to play chords through only one, two or three keys. Including major, minor, seventh, and minor seventh chord. Refer to relevant picture on the right for details.























Multi-finger

Multi-finger allows you to play chords in normal fingering. Try playing the 32 chord types in C scale as listed on the right.

Note:

In full range mode, the entire keyboard will only recognize chords played in normal fingering.

0	1	2	3	4	5
C	C ₆	CM ₇	CM ₇ (#11)	CM(9)	CM ₇ ⁽⁹⁾
6 C ₆ ⁽⁹⁾	7 Caug	8 Cm * *	9 Cm ₆	10 Cm ₇	11 Cm ₇ (b5)
12	13	14	15	16	17
Cm(9)	Cm ₇ (9)	Cm ₇ (11)	CmM ₇	CmM ₇ (9)	Cdim
18	19	20	21	22	23
Cdim ₇	C ₇	C _{7sus4}	C ₇ (b5)	C ₇ ⁽⁹⁾	C ₇ (#11)
24	25	26	27	28	29
C ₇ (13)	C ₇ (b9)	C ₇ (b13)	C ₇ (#9)	CM _{7aug}	C _{7aug}
30 Csus 4	31 C1+2+5				are optiona without them

One Touch Setting

When One Touch Setting is switched on, you can instantly recall all auto accompaniment related settings including voices selection and digital effects simply with a single touch of a button.

- Press the [O.T.S.] button to turns on the One Touch Setting for current style. LCD shows "O.T.S.".
- Press one of the [M1]-[M4] buttons, various panel settings (such as voice, effect, etc.) that match the selected style can be instantly recalled.
- 3. A.B.C. is automatically turned on during O.T.S. mode.
- Press the [O.T.S.] button again to quit One Touch Setting mode, the "O.T.S." indicator will disappear.

Note:

In O.T.S. mode, the memory is not selectable.

STYLE 2 TEMPO O.T.S. 2 135 3 ABC. ABC.

Metronome

Turning on the Metronome

Press the [METRO] button to turn on the metronome.

Press the [METRO] button again to turn off the metronome.

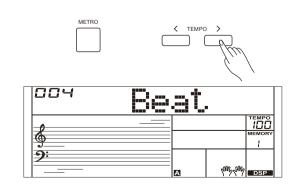
Press the [TEMPO+] / [TEMPO-] buttons to change the tempo of the metronome.

Selecting the Beat

You can set the beat type in the function menu, please refer to the function menu for details.

If you turn on the metronome during style playback, the metronome sound will start from the next beat and its beat will match the current style. When style stops, you can change the metronome beat as desired.

The metronome is not usable in song mode.



















Arpeggiator

The arpeggiator function will automatically generate arpeggios. Simply play a chord with your left hand, and the instrument will play a preset arpeggio pattern to produce a beautiful melody.

Turn the Arpeggiator on or off

Press and hold the [ARP.] button for 2 seconds to turn on the function. The corresponding indicator will be lit. Press and hold the [ARP.] button for 2 seconds again to turn off the function. The corresponding indicator will light off.

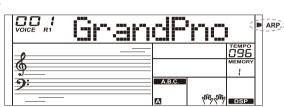
Note:

Each voice is matched with a preset arpeggio pattern, so when you change the voice, the default arpeggio pattern will change as well.

The Split Point of Arpeggiator

When you turn on the arpeggiator, the keyboard will be split into two areas. Play chords in the left hand area, and melody in the right hand area. The default split point is the same as in the lower function: F#3 (19).





Mixer

The Mixer allows you to adjust separately the volume of different tracks.

- Press the [MIXER] button to enter the mixer menu, the LCD displays the current mixer track.
- **2.** Repeatedly press the [MIXER] button to select the track you want. Then use [+]/[-] buttons to change the parameters.

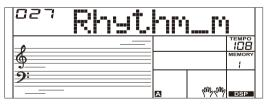
The option and parameters are as follows:

Options	LCD Display	Range
Adjust the Accomp volume	XXX Accomp	0-32
Adjust the Rhythm track volume	XXX Rhythm_m	0-32
Adjust the Bass track volume	XXX Bass	0-32
Adjust the Chord 1 track volume	XXX Chord1	0-32
Adjust the Chord 2 track volume	XXX Chord2	0-32
Adjust the Chord 3 track volume	XXX Chord3	0-32
Adjust the Upper 1 track volume	XXX Upper1	0-32
Adjust the Upper 2 track volume	XXX Upper2	0-32
Adjust the Lower track volume	XXX Lower	0-32

Note:

It will exit the mixer menu if there is no operation in 3 seconds. Pressing [+] and [-] buttons at the same time will mute the selected track, the LCD will display "OFF". Press the two buttons at the same time again to unmute the track.



















Function Menu

Press the [FUNCTION] button to enter the function menu. The LCD displays the current parameter item.

Press repeatedly the [FUNCTION] button to select an item, then use the [+]/ [-] buttons to change the value of the selected item.

Parameter items and the value range in the function menu:

Parameter Item	LCD Display	Range		
Tune	XXX Tune	-50 - +50		
Octave	XXX Octave	-2 - +2		
Split Point	XXX Split Pt	1 - 61		
Beat Type	XXX Beat	0, 2 - 9		
Touch	XXX Touch	OFF, 1 - 3		
Modulation	XXX Modul	On, OFF		
DSP	XXX Dsp	On, OFF		
Reverb Type	XXX Rev Type	1 - 10		
Reverb Level	XXX Rev Lev	0 - 32		
Chorus Type	XXX Chr Type	1 - 8		
Chorus Level	XXX Chr Lev	0 - 32		
Auto Power Off	XXX PowerOff	OFF, 30, 60		

Note:

It will exit the function menu if there is no operation in 3 seconds.

Tune

The function adjusts the pitch of the entire keyboard in a 2-cent increment.

- 1. Repeatedly press the [FUNCTION] button to select the tune menu. The LCD displays "Tune". Use the [+] / [-] buttons to change the value over the range of -50 - +50.
- 2. Pressing [+] and [-] buttons at the same time will reset the tune value to default "000".

The setting applies to both accompaniment and the voice.

000			
8			TEMPO 100 MEMORY
<u>9</u> :	A	hur and	DSP

Octave

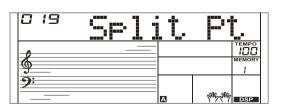
- 1. Repeatedly press the [FUNCTION] button to select the octave menu. The LCD displays "Octave". Use the [+] / [-] buttons to change the value over the range of -2 - +2.
- 2. Pressing [+] and [-] buttons at the same time will reset the octave value to default "000".

000	Oct		J	
				100
*				MEMORY
3				- 1
9:				
		Α	hus hus	DSP

Split Point

The Point on the keyboard that separates voice L and voice R1/R2 is called the "split point". Left hand section controls the auto bass chord accompaniment when the A.B.C. function is on, or it plays the lower voices when the A.B.C. function is off.

- 1. Repeatedly press the [FUNCTION] button to select split point menu. The LCD displays "Split Pt". Use [+] / [-] buttons to change Split Point. The range of Split Point is: 1~61.
- 2. Press [+] / [-] buttons simultaneously will set the split point value to its default setting: F#3 (19).















Function Menu

Beat Type

 Repeatedly press the [FUNCTION] button to select the beat menu. The LCD displays "Beat".

Use the [+]/[-] buttons to change the beat type.

Pressing [+] and [-] buttons at the same time will reset the beat type to default "004".


004	Bea	t.	
0			TEMPO
6			MEMORY
9 :			
	A	hus hus	DSP

Touch

1. Repeatedly press the [FUNCTION] button to select the touch menu. The LCD displays "Touch".

Use the [+]/[-] buttons to change the touch level.

Pressing [+] and [-] buttons at the same time will reset the touch level to default "002".



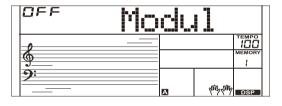
Modulation

Repeatedly press the [FUNCTION] button to select the modulation menu. The LCD displays "Modul".

Use the [+] / [-] buttons to switch modulation on or off.

Note:

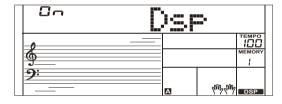
Modulation is not available for percussive voices.



DSP

Repeatedly press the [FUNCTION] button to select the DSP menu. The LCD displays "Dsp".

Use the [+] / [-] buttons to switch DSP on or off.



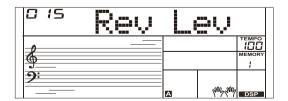
Reverb Type

- Repeatedly press the [FUNCTION] button to select the reverb type menu. The LCD displays "Rev Type".
 Use the [+]/ [-] button to change the type value.
- 2. Pressing [+] and [-] buttons at the same time will reset the reverb type to default "004".

004	Rev Type			
-0				100
6				MEMORY
9:				
		Α	hus hus	DSP

Reverb Level

- Repeatedly press the [FUNCTION] button to select the reverb level menu. The LCD displays "Rev Lev".
 Use the [+]/ [-] button to adjust the level over the range of 0-32.
- 2. Pressing [+] and [-] buttons at the same time will reset the reverb level to default.



















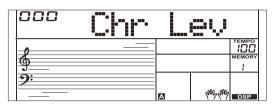
Chorus Type

- Repeatedly press the [FUNCTION] button to select the chorus type menu. The LCD displays "Chr Type".
 Use the [+]/ [-] button to change the type value.
- 2. Pressing [+] and [-] buttons at the same time will reset the chorus type to default "003".

003	unn laha			
0				TEMPO
6				MEMORY
9:		А	ans and	DSP


Chorus Level

- Repeatedly press the [FUNCTION] button to select the chorus level menu. The LCD displays "Chr Lev".
 Use the [+]/ [-] button to adjust the level over the range of 0-32.
- 2. Pressing [+] and [-] buttons at the same time will reset the chorus level to default.



Auto Power Off

- Repeatedly press the [FUNCTION] button to select the power off menu. The LCD displays "PowerOff".
 Use the [+]/ [-] button to change the time setting.
- **2.** Pressing [+] and [-] buttons at the same time will reset the setting to default "030" (30 min).

















The Registration Memory feature allows you to save virtually all panel settings to a registration memory, and you can instantly recall them by pressing a single button.

The instrument has 8 memory banks, and each bank has 4 memories (M1-M4).

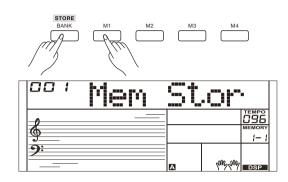
- 1. Hold down [STORE] button, then press one of the memory buttons [M1] - [M4] to save the panel settings. The LCD will display "Mem Stor" and the new settings will replace the previous memory data.
- 2. Press one of the memory buttons [M1] [M4] to recall the panel settings saved to that memory.
- **3.** You can save following parameters to the memory: Voice Parameter: voice, dual, DSP, mixer. Accompaniment Parameter: style, tempo, and chord no/off, accompaniment sections. Function Parameter: touch, some parameters in the function menu.

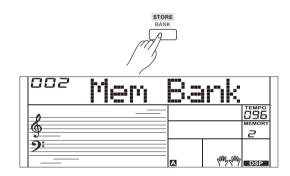
Note:

Registration memory cannot be recalled when the One Touch Setting function is in use. The registration memory will reset to default settings after power off.

Selecting a Registration Bank

- 1. Press the [BANK] button. The LCD will display the bank number.
- 2. Repeatedly press the [BANK] button to select a bank over the range of 1-8.

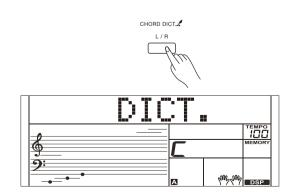




Chord Dictionary

If you know the name of a chord but don't know how to play it, you can use the Chord Dictionary function.

- 1. Press and hold the [CHORD DICT.] button for 2 seconds to enter this mode. The LCD displays the Chord Type and Chord Notes.
- **2.** The keys above C4 (including C4) are used to assign the Chord Type, and the keys above C6 (including C6) are used to assign the Chord Root. When the Chord Type and Chord Root are confirmed, the LCD will display the Chord and the staff notation.
- **3.** When you play the correct chord on the chord range of the keyboard, an applause sound will be heard.
- 4. Press and hold the [CHORD DICT.] button for 2 seconds again to exit this mode.

















Playing the Songs

The instrument has a variety of songs (Please refer to the Song List). Each song can be practiced in LESSON mode.

Listening to the Songs

- Press the [SONG] button to enter the song mode. It will play all songs circularly. Press the [SONG] button again, it will stop the song.
- In song mode, use the number keys and [+]/[-] buttons to select a song.
- **3.** During song playback, you can press the [START/STOP] button to stop the song, press it again to play the current song repeatedly.
- Use the [TEMPO+]/[TEMPO-] buttons to change the tempo of the current song.
- **5.** When the song is stopped, press [STYLE], [VOICE], [DUAL], [M1] [M4] to exit the song mode.

SONG SONG SONG SONG MEASURE SONG MEMORY MEMORY SONG MEMORY MEMORY MEMORY SONG MEMORY MEM

Lesson Mode

The instrument presets 3 different ways to practice a song, as specified in Lesson 1, Lesson 2 and Lesson3. The instrument will grade your practice when you finish a lesson, helping you to keep track of your progress.

- When song playback is stopped, press the [LESSON] button to enter the lesson mode or select a lesson to practice.
- **2.** Press the [START/STOP] button to start the lesson. The LCD displays the note that needs to be played.
- 3. Press the [START/STOP] button again to stop the lesson.
- **4.** In lesson mode, press repeatedly the [L/R] button to select to practice the left hand part, the right hand part, or both hands.
- You can select to practice one of the three lessons. It will grade your practice when you finish a lesson.

In lesson 1, you will learn to practice at the correct time value. It doesn't matter even you play the wrong notes.

In lesson 2, you will learn to play the correct notes. The lesson will continue only when you have played correctly the note displayed on LCD.

In lesson 3, you will learn to play the correct notes at the correct time value.

When you finish a lesson, the instrument will grade your practice by telling you the level you get.

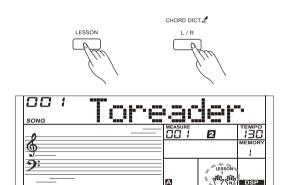
Level 1: OK.

Level 2: Good.

Level 3: Very Good.

Level 4: Excellent.

After grading, the song will play back again, and you can practice again.

















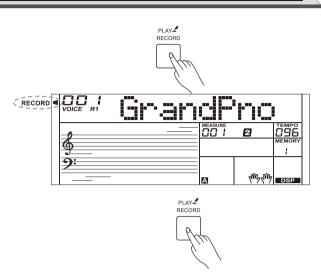
Recording and Playback


You can record you performance and then play it back.

- 1. Press the [RECORD] button, the RECORD indicator will be lit, and the beats will flash.
- 2. Play the keyboard or press the [START/STOP] button to start recording. If you want to record the accompaniment, please turn on the A.B.C. function, then play chords in the chord section of the keyboard.
- 3. Press the [RECORD] button again to stop recording. The RECORD indicator goes out.
- 4. Press and hold the [PLAY] button for 2 seconds to play back the recording. The PLAY indicator will be lit.
- 5. Press and hold the [PLAY] button for 2 seconds again to stop playback. The PLAY indicator goes out.
- 6. During recording, if you press the [PLAY] button, it will stop recording and play back the notes you have recorded.

Note:

The recording data will be lost after power off.





MIDI Function

By using the MIDI functions you can expand your musical possibilities. This section explains what MIDI is, and what it can do, as well as how you can use MIDI on your instrument.

What's MIDI?

MIDI (short for Musical Instrument Digital Interface) allows a wide variety of electronic musical instruments, computers and other related devices to connect and communicate with one another. MIDI carries event messages that specify notation, pitch and velocity, control signals for parameters such as volume, vibrato, audio panning, and program change information to change the voice selections.

The instrument can output the real-time playback information via MIDI and control external MIDI devices. The instrument can also accept incoming MIDI messages and generate sound accordingly.

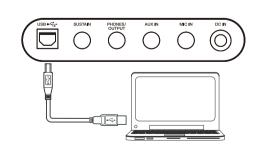
MIDI Connection

The instrument is equipped with a standard USB interface, which allows the instrument to be connected to a computer. Most computers will automatically recognize the instrument, and allow MIDI messages to be transmitted between the instrument and the computer via the USB-MIDI

Use a standard USB cable to connect the USB jack of the instrument to the USB port of a computer.

Activate the computer from a sleep/suspended/standby mode before connecting the USB cable.

Connect the USB cable to the instrument and a computer before turning the power of the instrument on.















Trouble Shooting

Problem	Possible Cause and Solution
The speakers produce a "pop" sound whenever the power is turned ON or OFF.	This is normal and is no cause for alarm.
No sound results when the keyboard is played.	Check if the master volume is set too low. Check if headphones are plugged into the PHONES jack.
When using a mobile phone, noise is produced.	Using a mobile phone in close proximity to the instrument may produce interference. To prevent this, turn off the mobile phone or use it further away from the instrument.
The auto accompaniment does not play back even Sync is in standby condition and a key is pressed.	You may be trying to start accompaniment by playing a key in the right-hand range of the keyboard. To start the accompaniment with Sync Start, make sure to play a key in the left-hand range of the keyboard.

Specifications

Keyboard & Display	
Keyboard	61 Keys with Touch Response
Touch Response	3 types, Off
Display	Multi-functional LCD
Voices	
Polyphony (max.)	32
Voices	580 prest
Layer	Left, Right1, Right2
Split	Yes
Styles	
Styles	200 preset
Style Control	Start / Stop
	Sync Start
	Intro / Ending
	Main A / Fill in A
	Main B / Fill in B
	Chord mode
	Fade in/out
	Accomp volume
O.T.S.	Yes
Chord Types	32
Effects	
Effects	DSP on / off
Reverb	10 types, 33 levels
Chorus	8 types, 33 levels
Performance Enhance	
Arpeggiator	Arpeggio pattern changes
	depending on the voice
Song & Recording	
Music Library	155 preset
	Music tutorial system
Sequencer	1 user song
Demo Song	155

Pitch Adjustment	
Transpose	-12 ~ +12
Octave	-2 ~ +2
Tuning	-50 ~ +50
Other Functions	
Mixer	Yes (8 tracks)
Performance Memory	8 preset banks x 4
Modulation	Yes
Metronome	0, 2 ~ 9
Tempo	30 ~ 280
Other control	Piano Mode, Chord Dict
Connections	
Interaction & Expansion	USB MIDI
Phones	1 standard stereo
Pedals	Sustain
USB	USB MIDI
Input	Standard stereo
Output	Yes (Phones jack)
Power Supply	
Power	DC 12V / 1 A
Power Off Protection	Yes
Amplifiers & Speakers	
Amplifiers	2.5W x 2
Speakers	3W x 2
Dimensions & Weight	
Dimensions LWH (mm)	946 x 316 x 101
Weight (kg)	4

All specifications and appearances are subject to change without notice.

















No	Englich Name	LCD Name	
1	PIANO A country Country Disease Country Disea		
	Acoustic Grand Piano	GrandPno	
2	Piano Dark	GrdPnD	
3	Piano Dark 2	GrdPnD2	
4	Octave Piano	OctPno	
5	Octave Piano 2	OctPno2	
6	Piano & Choir	Pno&Cho	
7	Grand Piano / W	GrandPnW	
8	Analog E.Piano	AnEPno	
9	Analog E.Piano 2	AnEPno2	
10	Analog E.Piano Wah	AnPnoWah	
11	Bright Piano	BritPno	
12	Bright Piano 2	BritPno2	
13	Stereo Bright Piano	BritePnS	
14	Detuned Piano	DetunPno	
15	Chorus Piano	ChoPno	
16	Chorus Piano 2	ChoPno2	
17	Bright Piano / W	BritPnW	
18	Bright Piano 2 / W	BritPnW2	
19	Piano & Vibraphone	Pno&Vib	
20	Electric Grand Piano	EPianoG	
21	Electric Grand Piano / W	E.PianoW	
22	Stereo Synth E.Piano	StSyEIPn	
23	Stereo Synth E.Piano 2	StSyEPn2	
24	Honky-Tonk Piano	HnkyTonk	
25	Honky-Tonk Dark	HnkTonkD	
26	Honky-Tonk / W		
		HnkyTkW	
27	Honky-Tonk 2 / W	HnkyTkW2	
28	E.Piano	E.Piano	
29	Stereo E.Piano	EPianoS	
30	50's E.Piano	50'sEP	
31	E.Piano / W	EPianoW	
32	E.Piano 2 / W	EPianoW2	
33	E.Piano 3 / W	EPianoW3	
34	E.Piano 4 / W	EPianoW4	
35	E.Piano 2	E.Piano2	
36	E.Piano 3	E.Piano3	
37	Detuned E.P.	DetunEP	
38	Detuned E.P. 2	DetunEP2	
39	Harpsichord	Harpsi	
40	Harpsichord / W	HarpsiW	
41	Harpsichord 2 / W	HarpsiW2	
42	Harpsichord Octave	HarpsiO	
43	Harpsichord Octave 2	HarpsiO2	
44	Harpsichord Off	HarpsiOf	
45	Digital E.Piano	DigiEP	
46	Digital E.Piano 2	DigiEP2	
47	Clavichord	Clavi	
48	Clavichord 2	Clavi2	
49	Stereo Clavichord	ClaviS	
50	Clavichord / W	ClaviW	
51	Clavichord Wah	ClaviWa	
52			
	Synth Clav	SynClav	
L COLD	CHROMATIC PERCUSSION 63 Colorta Colorta		
53	Celesta	Celesta	

	1	
54	Celesta 2	Celesta2
55	Dark Celesta	CelestD
56	Dark Celesta 2	CelestD2
57	Celesta & Sine	Cele&Sin
58	Reecho Bell	ReBell
59	Reecho Bell 2	ReBell2
60	Celesta & Music Box	Cel&Mbox
61	Glockenspiel	Glocken
62	Glockenspiel & Sine	Glkn&Sin
63	Children's Song	ChilSong
64	Analog Bell	AnaBell
65	Stereo Analog Bell	StAnaBel
66	Music Box	MusicBox
67	Vibraphone	Vibra
68	Vibraphone / W	VibraW
69	Vibraphone & Bell	Vibr&Bel
70	Vibraphone & Harpsichord	Vibr&Hrp
71	Marimba	Marimba
72	Marimba 2	Marimba2
73	Marimba / W	MarimbaW
74	Marimba 2 / W	MarimbW2
75	Sine Marimba	Marm&Sin
76	Stereo Marimba	MarimbaS
77	Marimba & Vibraphone	Marm&Vib
78	Wood Drum	WoodDrum
79	Rotating	Rotating
80	Dual Attack	DualAtta
81	Stereo TRI	StTRI
83	Xylophone 2	Xylophon Xylphon2
84	Tubular Bells	TubuBel
85	Tubular Bells 2	TubuBel2
	Tubular Bells 2	
86	100000000000000000000000000000000000000	TubuBel3
87	Rotate Octave	RotateOc
88	Synth Organ Staccato	SyOrSta
89	Synth Organ Staccato 2	SyOrSta2
_	Dulcimer	Dulcimer
91	Dulcimer 2	Dulcimr2
ORG		
92	Drawbar Organ	DrawOrg
93	Stereo Drawbar Organ	DrawOrgS
94	Soft Stereo Drawbar Organ	DrawOgSf
95	Mellow Drawbar Organ	MellDOrg
96	Bright Drawbar Organ	DrawOrgB
97	Percussive Organ	PercOrgn
98	Percussive Organ Detuned	DePerOrg
99	Rock Organ	RockOrgn
100	Rock Organ 2	RokOrgn2
101	Church Organ	ChurOrgn
1	Detuned Church Organ	DeChuOrg
102	Detailed Official Organi	
102	Octave Church Organ	ChrOrgO
103	Octave Church Organ	ChrOrgO
103 104	Octave Church Organ Octave Church Organ 2	ChrOrgO ChrOrgO2
103 104 105	Octave Church Organ Octave Church Organ 2 Finale	ChrOrgO ChrOrgO2 Finale













Voice List

109	Analog Organ 2	AnaOrg2
110	Reed Organ	ReedOrgn
111	Reed Organ 2	RedOrgn2
112	Stereo Reed Organ	ReedOrgS
113	Accordion	Acordin
114	Accordion 2	Acordin2
115	Stereo Accordion	AcordinS
116	Harmonica	Harmnica
117	Dark Harmonica	HarmnicD
118	Tango Accordion	TangoAcd
119	Dark Tango Accordion	TangAcdD
GUIT	AR	
120	Nylon Guitar	NylonGtr
121	Chorus Nylon Guitar	NylonGtC
122	Stereo Nylon Guitar	NylonGtS
123	Stereo Nylon Guitar 2	NyInGtS2
124	Steel Guitar	SteelGtr
125	12 String Guitar	12StrGtr
126	Detuned Steel Guitar	DetStlGt
127	Jazz. Guitar	JazzGtr
128	Clean Guitar	CleanGtr
129	Clean Guitar 2	CleanGt2
130	Stereo Clean Guitar	CleanGtS
131	Soft Clean Guitar	ClnGtSof
132	Chord Clean Guitar	ClnGtCho
133	Muted Guitar	MutedGtr
134	Muted Guitar 2	MutedGt2
135	Stereo Muted Guitar	MutedGtS
136	Chord Muted Guitar	MutGtCho
137	Overdrive Guitar	Ovrdrive
138	Dance Lead	DancLead
139	Distortion Guitar	DistGtr
140	Analog Distortion Guitar	AnDistGt
141	5Th Distortion	5ThDist
142	5Th Distortion 2	5ThDist2
143	Analog Distortion	AnaDist
144	Analog Distortion 2	AnaDist2
145	Analog Distortion Wah	AnDisWah
146	Analog Distortion Wah 2	AnDisWa2
147	Guitar Harmonics	GtrHarmo
STR	NGS & ORCHESTRAL	
148	Acoustic Bass	AcoBass
149	Acoustic Bass 2	AcoBass2
150	Acoustic Bass Detuned	DetAcoBs
151	Velocity Crossfade Bass	VelCroBs
152	Jazz Style	JazzSty
153	A.Bass & Mute G.T.	ABs&MtGT
154	Finger Bass	FngrBs
155	Finger Bass 2	FngrBs2
156	Finger Bass 3	FngrBs3
157	Dark Finger Bass	FngrBsD
158	Detuned Finger Bass	DetFngBs
159	Velocity Bass	VelBass
160	Bass & Distortion Guitar	Bs&DisGt
161	Pick Bass	PickBs

	T	
162	Pick Bass 2	PickBs2
163	Pick Bass 3	PickBs3
164	Mute Pick Bass	PickBsM
165	Pick & Finger Bass	Pk&FgBs
166	Pick Bass & Clean Guitar	PBs&ClGt
167	Detuned Pick Bass	DetPkBs
168	Fretless Bass	Fretles
169	Fretless Bass 2	Fretles2
170	Fretless Bass 3	Fretles3
171	Slap Bass	SlapBas
172	Slap Bass 2	SlapBas2
173	Slap Bass 3	SlapBas3
174	Slap Bass 4	· ·
175	Slap Bass 5	SlapBas4
	· ·	SlapBas5
176	Synth Bass	SynBass
177	Synth Bass 2	SynBass2
178	Synth Bass 3	SynBass3
179	Synth Bass 4	SynBass4
180	Synth Bass 5	SynBass5
	INGS & ORCHESTRAL	
181	Violin	Violin
182	Violin 2	Violin2
183	2 Violin	2Violin
184	Viola	Viola
185	Viola 2	Viola2
186	2 Viola	2Viola
187	Cello	Cello
188	Cello 2	Cello2
189	2 Cello	2Cello
190	Contrabass	Contrbs
191	Contrabass 2	Contrbs2
192	Tremolo Strings	TremStr
193	Tremolo Strings 2	TremStr2
194	Tremolo Strings 3	TremStr3
195	Pizzicato Strings	PizzStr
196	Pizzicato Strings 2	PizzStr2
197	Pizzicato Strings 3	PizzStr3
198	Orchestral Harp	Harp
199	Orchestral Harp 2	Harp2
200	Orchestral Harp 3	Harp3
201	Stereo Harp	HarpS
202	Timpani	+ '
	Timpani 2	Timpani
203	'	Timpani2
204	Timpani 3	Timpani3
205	Strings Ensemble	Strings
206	Strings Ensemble 2	Strings2
207	Strings Ensemble 3	Strings3
208	Boiling Life	Boiling
209	Stereo Strings	StringS
210	Stereo Strings 2	StringS2
211	Synth Strings	SynStrs
212	Synth Strings 2	SynStrs2
213	Synth Strings 3	SynStrs3
214	Stereo Synth Strings	SynStrS
215	Stereo Synth Strings 2	SynStrS2
	-	













Voice List

216	Analog Orchestra	AnaOrch
217	Analog String	AnaStr
218	Analog String 2	AnaStr2
	Slow Strings	SlowStr
220	Slow Strings 2	SlowStr2
221	Choir Aahs	ChoirAah
222	Choir Aahs 2	ChoirAh2
223	Dark Aahs	ChoAhD
224	Dark Aahs 2	ChoAhD2
225	Stereo Aahs	ChoAhS
226	Stereo Aahs 2	ChoAhS2
	Mellow Choir Aahs	ChoAhMel
	Aahs & SynStr	Ah&SyStr
	Big Aahs	BigAahs
	Analog Sound	AnaSound
	Analog Sound 2	AnSound2
	Analog Sound 3	AnSound3
	Voice Ooh	VoiceOoh
	Synth Voice	SynVoic
	Synth Voice 2	,
	Stereo Synth Voice	SynVoic2
	· · · · · · · · · · · · · · · · · · ·	SynVoicS
	HK 80's	HK80's
	Homesick	Homesick
	Child Interest	Interest
	Child Interest 2	Intrest2
	Mechanical Voice	MechanVo
	Power Voice	PoweVo
	Child Interest Wah	InterWah
	Orchestra Hit	OrchHit
	Orchestra Hit Stereo	OrchHitS
	Orchestra Hit Octave	HitOctO
BRA		I –
	Trumpet	Trumpet
	Trumpet 2	Trumpet2
	Dark Trumpet	TrumpetD
250	Dark Trumpet 2	TrmpetD2
251	Wah Trumpet	TrumpetW
252	Trombone	Trmbone
	Trombone 2	Trmbone2
254	Tuba	Tuba
255	Tuba 2	Tuba2
256	Muted Trumpet	MuteTrp
257	Muted Trumpet 2	MuteTrp2
258	Horn	Horn
259	Horn 2	Horn2
260	Horn 3	Horn3
261	Stereo Synth Brass	StSyBras
262	5th Horn	5thHorn
263	Brass Ensemble	Brass
264	Majestic Unison	Unison
265	Synth Brass	SynBras
266	Synth Brass 2	SynBras2
267	Synth Brass 3	SynBras3
268	Synth Brass 4	SynBras4
269	Synth Brass 5	SynBras5
270	Sharp Brass	SharpBra

272 Analog Brass 2 AnaBras2 273 Dynamics Analog Brass DyAnaBra 274 Octave Synth Brass SynBrasO REED Processor 275 Soprano Sax SprnSax 276 Soprano Sax 2 SprnSax2 277 Alto Sax AltoSax 278 Alto Sax 2 AltoSax2 279 Tenor sax TenoSax 280 Tenor sax 2 TenoSax2 281 Baritone Sax BariSax 282 Baritone Sax 2 BariSax2 283 Oboe Oboe2 284 Oboe 2 Oboe2 285 Sweet Oboe SwetOboe 286 English Horn EngHorn 287 English Horn 2 EngHorn 288 Bassoon 2 Bassoon 289 Bassoon 2 Bassoon 290 Clarinet Clarine 291 Clarinet Clarine 292 Piccolo Piccolo	271	Analog Brass	AnaBrass		
273 Dynamics Analog Brass DyAnaBra 274 Octave Synth Brass SynBrasO REED SprmSax 276 Soprano Sax 2 SprmSax2 277 Alto Sax AltoSax 278 Alto Sax 2 AltoSax2 279 Tenor sax TenoSax 280 Tenor sax 2 TenoSax2 281 Baritone Sax a BariSax 282 Baritone Sax 2 BariSax2 283 Oboe 0 Oboe 0 284 Oboe 2 Oboe2 285 Sweet Oboe SwetOboe SwetOboe SwetOboe 0 286 English Horn EngHorn 1 EngHorn 2 287 English Horn 2 EngHorn 2 288 Bassoon 2 Bassoon 2 289 Bassoon 2 Bassoon 2 290 Clarinet 2 Clarine 2 PIPE Viccolo Piccolo 292 Piccolo 2 Piccolo 293 Piccolo 2 Piccolo 294 Flute 2					
274 Octave Synth Brass SynBrasO REED 275 Soprano Sax SprmSax 276 Soprano Sax 2 SpmSax2 277 Alto Sax AltoSax 278 Alto Sax 2 AltoSax 279 Tenor sax 2 TenoSax 280 Tenor sax 2 TenoSax 281 Baritone Sax BariSax 282 Baritone Sax 2 BariSax2 283 Oboe Oboe 284 Oboe 2 Oboe2 285 Sweet Oboe SwetOboe 286 English Horn EngHorn 287 English Horn EngHorn 288 Bassoon Bassoon 289 Bassoon 2 Bassoon 280 Clarinet Clarine 291 Clarinet 2 Clarine 292 Piccolo Piccolo 293 Piccolo Piccolo 294 Flute Flute 295 Flute 2 Piccolo <td></td> <td></td> <td></td>					
REED 275 Soprano Sax SprmSax2 276 Soprano Sax 2 SprmSax2 277 Alto Sax AltoSax 278 Alto Sax 2 AltoSax 280 Tenor sax TenoSax 280 Tenor sax 2 TenoSax2 281 Baritone Sax 2 BariSax2 283 Oboe Oboe 284 Oboe 2 Oboe2 285 Sweet Oboe SwetOboe 286 English Horn EngHorn 287 English Horn 2 EngHorn 288 Bassoon 2 Bassoon 289 Bassoon 2 Bassoon 289 Bassoon 2 Bassoon 290 Clarinet Clarine 291 Clarinet 2 Clarine 292 Piccolo Piccolo 293 Piccolo 2 Piccolo 294 Flute Flute 295 Flute 2 Piccolo 296 Recorder 2 <td>274</td> <td>i i</td> <td>1 -</td>	274	i i	1 -		
276 Soprano Sax 2 SprnSax2 277 Alto Sax AltoSax 278 Alto Sax 2 AltoSax 279 Tenor sax TenoSax 280 Tenor sax 2 TenoSax 281 Baritone Sax 2 BariSax 282 Baritone Sax 2 BariSax2 283 Oboe Oboe 284 Oboe 2 Oboe2 285 Sweet Oboe SwetOboe 286 English Horn EngHorn 287 English Horn 2 EngHorn 288 Bassoon Bassoon 289 Bassoon 2 Bassoon 289 Bassoon 2 Bassoon 290 Clarinet Clarine 291 Clarinet Clarine 292 Piccolo Piccolo 293 Piccolo 2 Piccolo 294 Piute Flute 295 Flute 2 Piccolo 296 Recorder Recordr <td< td=""><td>REE</td><td colspan="4"></td></td<>	REE				
276 Soprano Sax 2 SpmSax2 277 Alto Sax AltoSax 278 Alto Sax 2 AltoSax 2 279 Tenor sax TenoSax 280 Tenor sax 2 TenoSax2 281 Baritone Sax BariSax 282 Baritone Sax 2 BariSax2 283 Oboe Oboe 284 Oboe 2 Oboe2 285 Sweet Oboe SwetOboe 286 English Horn EngHorn 287 English Horn 2 EngHorn 288 Bassoon Bassoon 289 Bassoon 2 Bassoon 289 Bassoon 2 Bassoon 290 Clarinet Clarine 291 Clarinet 2 Clarine 292 Piccolo Piccolo 293 Piccolo 2 Piccolo 294 Flute Flute 295 Flute 2 Recordr 296 Recorder 2 Recordr	275	Soprano Sax	SprnSax		
277 Alto Sax AltoSax 2 278 Alto Sax 2 AltoSax2 279 Tenor sax TenoSax 280 Tenor sax 2 TenoSax2 281 Baritone Sax 2 BariSax2 282 Baritone Sax 2 BariSax2 283 Oboe Oboe 284 Oboe 2 Oboe2 285 Sweet Oboe SwetOboe 286 English Horn EngHorn 287 English Horn 2 EngHorn2 288 Bassoon Bassoon2 289 Bassoon 2 Bassoon2 280 Clarinet Clarine 291 Clarinet Clarine 291 Clarinet Clarine 292 Piccolo Piccolo 294 Flute Flute	276	Soprano Sax 2			
279 Tenor sax 2 TenoSax2 280 Tenor sax 2 TenoSax2 281 Baritone Sax BariSax 282 Baritone Sax 2 BariSax2 283 Oboe Oboe 284 Oboe 2 Oboe2 285 Sweet Oboe SwetOboe 286 English Horn EngHorn 287 English Horn 2 EngHorn 288 Bassoon Bassoon 289 Bassoon 2 Bassoon 289 Bassoon 2 Bassoon 290 Clarinet Clarine 291 Clarinet Clarine 291 Clarinet Clarine 291 Clarinet Clarine 292 Piccolo Piccolo 293 Piccolo 2 Piccolo 294 Piute Flute 295 Flute 2 Flute 296 Recorder Recordr 297 Recorder 2 Recordr 298 </td <td>277</td> <td>Alto Sax</td> <td><u> </u></td>	277	Alto Sax	<u> </u>		
280 Tenor sax 2 TenoSax2 281 Baritone Sax BariSax 282 Baritone Sax 2 BariSax2 283 Oboe Oboe2 284 Oboe 2 Oboe2 285 Sweet Oboe SwetOboe 286 English Horn EngHorn 287 English Horn 2 EngHorn 288 Bassoon Bassoon 289 Bassoon 2 Bassoon 290 Clarinet Clarine 291 Clarinet 2 Clarine 291 Clarinet 2 Clarine 291 Piccolo Piccolo 292 Piccolo Piccolo 293 Piccolo 2 Piccolo 294 Flute Flute 295 Flute 2 Flute 2 296 Recorder Recordr 297 Recorder 2 Recordr 298 Pan Flute 2 PanFlut 299 Pan Flute 2 PanFlut <t< td=""><td>278</td><td>Alto Sax 2</td><td>AltoSax2</td></t<>	278	Alto Sax 2	AltoSax2		
281 Baritone Sax 2 BariSax2 282 Baritone Sax 2 BariSax2 283 Oboe 2 Oboe2 284 Oboe 2 Oboe2 285 Sweet Oboe SwetOboe 286 English Horn EngHorn 287 English Horn 2 EngHorn 288 Bassoon Bassoon 289 Bassoon 2 Bassoon 290 Clarinet Clarine 291 Clarinet 2 Clarine 291 Clarinet 2 Clarine 291 Piccolo Piccolo 293 Piccolo 2 Piccolo 294 Flute Flute 295 Flute 2 Flute 2 296 Recorder Recordr 297 Recorder 2 Recordr 298 Pan Flute 2 PanFlut 299 Pan Flute 2 PanFlut 300 Blown Bottle Bottle 301 Blown Bottle Bottle	279	Tenor sax	TenoSax		
282 Baritone Sax 2 BariSax2 283 Oboe Oboe 284 Oboe 2 Oboe2 285 Sweet Oboe SwetOboe 286 English Horn EngHorn 287 English Horn 2 EngHorn 288 Bassoon Bassoon 289 Bassoon 2 Bassoon 289 Bassoon 2 Bassoon 290 Clarinet Clarine 291 Clarinet 2 Clarinee 291 Piccolo Piccolo 291 Piccolo 2 Piccolo 293 Piccolo 2 Piccolo 294 Flute 2 Flute 2 295 Flute 2 Flute 2 296 Recorder Recordr Recordr 297 Recorder 2 Recordr 298 Pan Flute 2 PanFlut 299 Pan Flute 2 PanFlut 300 Blown Bottle Bottle 301 Blown Bottle Bottle	280	Tenor sax 2	TenoSax2		
283 Oboe 2 Oboe2 284 Oboe 2 Oboe2 285 Sweet Oboe SwetOboe 286 English Horn EngHorn 287 English Horn 2 EngHorn2 288 Bassoon Bassoon 289 Bassoon 2 Bassoon2 290 Clarinet Clarine 291 Clarinet 2 Clarine 291 Clarinet 2 Clarine 291 Piccolo Piccolo 291 Piccolo 2 Piccolo 293 Piccolo 2 Piccolo 294 Flute Flute 295 Flute 2 Flute2 296 Recorder Recordr 297 Recorder 2 Recordr 298 Pan Flute 2 PanFlut 299 Pan Flute 2 PanFlut 300 Blown Bottle 2 Bottle2 301 Blown Bottle 2 Bottle2 302 Shakuhachi Shakchi	281	Baritone Sax	BariSax		
284 Oboe 2 Oboe2 285 Swet Oboe SwetOboe 286 English Horn EngHorn 287 English Horn 2 EngHorn2 288 Bassoon Bassoon 289 Bassoon 2 Bassoon2 290 Clarinet Clarine 291 Clarinet 2 Clarine 291 Clarinet 2 Clarine 291 Clarinet 2 Clarine 291 Piccolo Piccolo 291 Piccolo 2 Piccolo 293 Piccolo 2 Piccolo 294 Flute Flute 295 Flute 2 Flute2 296 Recorder Recordr 297 Recorder 2 Recordr 298 Pan Flute 2 PanFlut 299 Pan Flute 2 PanFlut 300 Blown Bottle Bottle Bottle 301 Blown Bottle 2 Bottle2 302 Shakuhachi Shakchi <t< td=""><td>282</td><td>Baritone Sax 2</td><td>BariSax2</td></t<>	282	Baritone Sax 2	BariSax2		
285 Sweet Oboe SwetOboe 286 English Horn EngHorn 287 English Horn 2 EngHorn 288 Bassoon Bassoon 289 Bassoon 2 Bassoon 290 Clarinet Clarine 291 Clarinet 2 Clarine 291 Piccolo Piccolo 293 Piccolo 2 Piccolo 294 Flute 4 Flute 295 Flute 2 Flute2 296 Recorder Recordr Recordr 297 Recorder 2 Recordr 298 Pan Flute 2 PanFlut 299 Pan Flute 2 PanFlut 300 Blown Bottle Bottle 301 Blown Bottle Bottle	283	Oboe	Oboe		
286 English Horn EngHorn 287 English Horn 2 EngHorn2 288 Bassoon Bassoon 289 Bassoon 2 Bassoon2 290 Clarinet Clarine 291 Clarinet 2 Clarine2 PIPE Clarinet 2 Clarine2 291 Clarinet 2 Clarine2 292 Piccolo Piccolo 293 Piccolo 2 Piccolo 294 Flute Flute 295 Flute 2 Flute2 296 Recorder Recordr 297 Recorder 2 Recordr 298 Pan Flute PanFlut 299 Pan Flute PanFlut 299 Pan Flute PanFlut 300 Blown Bottle Bottle 301 Blown Bottle Bottle Bottle 302 Shakuhachi Shakchi 303 Shakuhachi Shakchi 304 Whistle Whistle 305 Whistle Whistle	284	Oboe 2	Oboe2		
287 English Horn 2 EngHorn2 288 Bassoon Bassoon 289 Bassoon 2 Bassoon2 290 Clarinet Clarine 291 Clarinet 2 Clarine2 PIPE Clarinet 2 Clarine2 291 Piccolo Piccolo 293 Piccolo 2 Piccolo 294 Flute Flute 295 Flute 2 Flute2 296 Recorder Recordr 297 Recorder 2 Recordr2 298 Pan Flute PanFlut 299 Pan Flute PanFlut PanFlut 300 Blown Bottle Bottle Bottle 301 Blown Bottle Bottle Bottle 302 Shakuhachi Shakchi 303 Shakuhachi Shakchi 304 Whistle Whistle 305 Whistle Whistle 306 Ocarina Ocarina 307 Ocarina 2 Ocarina	285	Sweet Oboe	SwetOboe		
288 Bassoon Bassoon 289 Bassoon 2 Bassoon2 290 Clarinet Clarine 291 Clarinet 2 Clarine2 PIPE Clarinet 2 Clarine2 291 Piccolo Piccolo 293 Piccolo 2 Piccolo 294 Flute Flute 295 Flute 2 Flute2 296 Recorder Recordr 297 Recorder 2 Recordr2 298 Pan Flute PanFlut 299 Pan Flute 2 PanFlut 300 Blown Bottle Bottle 301 Blown Bottle 2 Bottle2 302 Shakuhachi Shakchi 303 Shakuhachi Shakchi 304 Whistle Whistle 305 Whistle 2 Whistle 306 Ocarina Ocarina 307 Ocarina 2 Ocarina2 SYNTH LEAD Square Lead 3 SquarLd	286	English Horn	EngHorn		
288 Bassoon Bassoon 289 Bassoon 2 Bassoon2 290 Clarinet Clarine 291 Clarinet 2 Clarine2 PIPE Clarinet 2 Clarine2 291 Clarinet 2 Clarine2 PIPE Piccolo Piccolo 293 Piccolo 2 Piccolo 294 Flute Flute 295 Flute 2 Flute2 296 Recorder Recordr 297 Recorder 2 Recordr 298 Pan Flute PanFlut 299 Pan Flute 2 PanFlut 299 Pan Flute 2 PanFlut 300 Blown Bottle Bottle 301 Blown Bottle 2 Bottle2 302 Shakuhachi Shakchi 303 Shakuhachi Shakchi 304 Whistle Whistle 305 Whistle 2 Whistle 306 Ocarina Ocarina	287	English Horn 2	EngHorn2		
290 Clarinet Clarine2 291 Clarinet 2 Clarine2 PIPE Clarine2 292 Piccolo Piccolo 293 Piccolo 2 Piccolo 2 294 Flute Flute 295 Flute 2 Flute2 296 Recorder Recordr 297 Recorder 2 Recordr 298 Pan Flute PanFlut 299 Pan Flute PanFlut 290 PanFlut PanFlut 290 PanFlut PanFlut 290 PanFlute	288	Bassoon			
291 Clarinet 2 Clarine2 PIPE 292 Piccolo Piccolo 293 Piccolo 2 Piccolo 2 294 Flute Flute 295 Flute 2 Flute 2 296 Recorder Recordr 297 Recorder 2 Recordr 2 298 Pan Flute PanFlut 299 Pan Flute 2 PanFlut 2 300 Blown Bottle Bottle 2 301 Blown Bottle 2 Bottle 2 302 Shakuhachi Shakchi 303 Shakuhachi Shakchi 304 Whistle Whistle 305 Whistle 2 Whistle 2 306 Ocarina Ocarina 307 Ocarina 2 Ocarina 2 SYNTH LEAD Square Lead 3 SquarLd 308 Square Lead 2 SquarLd3 311 Analog Lead AnaLead 312 Lead Sine 2 SinLead 313 Lead Sine 2 SinL	289	Bassoon 2	Bassoon2		
PIPE 292 Piccolo Piccolo 293 Piccolo 2 Piccolo 2 294 Flute Flute 295 Flute 2 Flute 2 296 Recorder Recordr 297 Recorder 2 Recordr 2 298 Pan Flute PanFlut 299 Pan Flute 2 PanFlut 2 300 Blown Bottle Bottle 2 301 Blown Bottle 2 Bottle 2 302 Shakuhachi Shakchi 303 Shakuhachi Shakchi 304 Whistle Whistle 305 Whistle 2 Whistle 2 306 Ocarina Ocarina 307 Ocarina 2 Ocarina 2 SYNTH LEAD 308 Square Lead SquarLd 309 Square Lead 2 SquarLd2 310 Square Lead 3 SquarLd3 311 Analog Lead AnaLead 312 Lead Sine 2 SinLead	290	Clarinet	Clarine		
292 Piccolo Piccolo 293 Piccolo 2 Piccolo 2 294 Flute Flute 295 Flute 2 Flute 2 296 Recorder Recordr 297 Recorder 2 Recordr 2 298 Pan Flute PanFlut 299 Pan Flute 2 PanFlut 2 300 Blown Bottle Bottle 301 Blown Bottle 2 Bottle 2 302 Shakuhachi Shakchi 303 Shakuhachi Shakchi 304 Whistle Whistle 305 Whistle 2 Whistle 306 Ocarina Ocarina 307 Ocarina 2 Ocarina 2 SYNTH LEAD 308 Square Lead 2 SquarLd 309 Square Lead 3 SquarLd2 310 Square Lead 3 SquarLd3 311 Analog Lead AnaLead 312 Lead Sine 2 SinLead2 314 Analog Classic Le	291	Clarinet 2	Clarine2		
293 Piccolo 2 294 Flute 295 Flute 2 296 Recorder 297 Recorder 2 298 Pan Flute 299 Pan Flute 2 300 Blown Bottle 301 Blown Bottle 2 302 Shakuhachi 303 Shakuhachi 304 Whistle 305 Whistle 306 Ocarina 307 Ocarina 2 SYNTH LEAD 308 Square Lead 309 Square Lead 2 310 Square Lead 3 311 Analog Lead 312 Lead Sine 313 Lead Sine 2 314 Analog Electric 315 Slow Square Lead 316 Analog Classic Lead 317 Thick Square 318 Quint 319 Sine Solo 310 Pulse Lead 20 PulseLd <td< td=""><td>PIPE</td><td></td><td></td></td<>	PIPE				
294 Flute Flute 2 295 Flute 2 Flute 2 296 Recorder Recordr 297 Recorder 2 Recordr2 298 Pan Flute PanFlut 299 Pan Flute 2 PanFlut2 300 Blown Bottle Bottle 301 Blown Bottle 2 Bottle2 302 Shakuhachi Shakchi 303 Shakuhachi 2 Shakchi 304 Whistle Whistle 305 Whistle 2 Whistle 2 306 Ocarina Ocarina 307 Ocarina 2 Ocarina SYNTH LEAD SquarLd 308 Square Lead SquarLd 309 Square Lead 2 SquarLd 310 Square Lead 3 SquarLd 311 Analog Lead AnaLead 312 Lead Sine 2 SinLead2 314 Analog Electric AnaElect 315 Slow Square Lead SlowLead	292	Piccolo	Piccolo		
295 Flute 2 Flute2 296 Recorder Recordr 297 Recorder 2 Recordr2 298 Pan Flute PanFlut 299 Pan Flute 2 PanFlut2 300 Blown Bottle Bottle 301 Blown Bottle 2 Bottle2 302 Shakuhachi Shakchi 303 Shakuhachi 2 Shakchi2 304 Whistle Whistle 305 Whistle 2 Whistle 2 306 Ocarina Ocarina 307 Ocarina 2 Ocarina SYNTH LEAD SquarLd 308 Square Lead SquarLd 309 Square Lead 2 SquarLd2 310 Square Lead 3 SquarLd3 311 Analog Lead AnaLead 312 Lead Sine 2 SinLead2 314 Analog Electric AnaElect 315 Slow Square Lead SlowLead 316 Analog Classic Lead AnClasLd </td <td>293</td> <td>Piccolo 2</td> <td>Piccolo2</td>	293	Piccolo 2	Piccolo2		
296 Recorder Recordr 297 Recorder 2 Recordr2 298 Pan Flute PanFlut 299 Pan Flute 2 PanFlut2 300 Blown Bottle Bottle 301 Blown Bottle 2 Bottle2 302 Shakuhachi Shakchi 303 Shakuhachi 2 Shakchi2 304 Whistle Whistle 305 Whistle 2 Whistle2 306 Ocarina Ocarina 307 Ocarina 2 Ocarina SYNTH LEAD 308 Square Lead SquarLd 309 Square Lead 2 SquarLd2 310 Square Lead 3 SquarLd3 311 Analog Lead AnaLead 312 Lead Sine SineLead 313 Lead Sine 2 SinLead2 314 Analog Electric AnaElect 315 Slow Square Lead SlowLead 316 Analog Classic Lead AnClasLd 317 <td>294</td> <td>Flute</td> <td>Flute</td>	294	Flute	Flute		
297 Recorder 2 Recordr2 298 Pan Flute PanFlut 299 Pan Flute 2 PanFlut2 300 Blown Bottle Bottle 301 Blown Bottle 2 Bottle2 302 Shakuhachi Shakchi 303 Shakuhachi 2 Shakchi2 304 Whistle Whistle 305 Whistle 2 Whistle2 306 Ocarina Ocarina 307 Ocarina 2 Ocarina2 SYNTH LEAD SquarLd 308 Square Lead SquarLd 309 Square Lead 2 SquarLd2 310 Square Lead 3 SquarLd3 311 Analog Lead AnaLead 312 Lead Sine SinLead2 314 Analog Electric AnaElect 315 Slow Square Lead SlowLead 316 Analog Classic Lead AnClasLd 317 Thick Square ThickSq 318 Quint Quint <td>295</td> <td>Flute 2</td> <td>Flute2</td>	295	Flute 2	Flute2		
298 Pan Flute PanFlut 299 Pan Flute 2 PanFlut2 300 Blown Bottle Bottle 301 Blown Bottle 2 Bottle2 302 Shakuhachi Shakchi 303 Shakuhachi 2 Shakchi2 304 Whistle Whistle 305 Whistle 2 Whistle2 306 Ocarina Ocarina 307 Ocarina 2 Ocarina2 SYNTH LEAD SquarLd 309 Square Lead 2 SquarLd2 310 Square Lead 3 SquarLd3 311 Analog Lead AnaLead 312 Lead Sine SineLead 313 Lead Sine 2 SinLead2 314 Analog Electric AnaElect 315 Slow Square Lead SlowLead 316 Analog Classic Lead AnClasLd 317 Thick Square ThickSq 318 Quint Quint 319 Sine Solo SineSolo <td>296</td> <td>Recorder</td> <td>Recordr</td>	296	Recorder	Recordr		
299 Pan Flute 2 PanFlut2 300 Blown Bottle Bottle 301 Blown Bottle 2 Bottle2 302 Shakuhachi Shakchi 303 Shakuhachi 2 Shakchi2 304 Whistle Whistle 305 Whistle 2 Whistle2 306 Ocarina Ocarina 307 Ocarina 2 Ocarina SYNTH LEAD SquarLd 308 Square Lead SquarLd 309 Square Lead 2 SquarLd3 310 Square Lead 3 SquarLd3 311 Analog Lead AnaLead 312 Lead Sine SineLead 313 Lead Sine 2 SinLead2 314 Analog Electric AnaElect 315 Slow Square Lead SlowLead 316 Analog Classic Lead AnClasLd 317 Thick Square ThickSq 318 Quint Quint 319 Sine Solo SineSolo </td <td>297</td> <td>Recorder 2</td> <td>Recordr2</td>	297	Recorder 2	Recordr2		
300 Blown Bottle 301 Blown Bottle 2 302 Shakuhachi Shakchi 303 Shakuhachi 2 Shakchi2 304 Whistle Whistle 305 Whistle 2 Whistle2 306 Ocarina Ocarina 307 Ocarina 2 Ocarina2 SYNTH LEAD 308 Square Lead SquarLd 309 Square Lead 2 SquarLd2 310 Square Lead 3 SquarLd3 311 Analog Lead AnaLead 312 Lead Sine SineLead 313 Lead Sine 2 SinLead2 314 Analog Electric AnaElect 315 Slow Square Lead SlowLead 316 Analog Classic Lead AnClasLd 317 Thick Square ThickSq 318 Quint Quint 319 Sine Solo SineSolo 320 Pulse Lead 2 PulseLd 321 Pulse Lead 2 PulseLd 322 Mellow Wind	298	Pan Flute	PanFlut		
301 Blown Bottle 2 Bottle2 302 Shakuhachi Shakchi 303 Shakuhachi 2 Shakchi2 304 Whistle Whistle 305 Whistle 2 Whistle2 306 Ocarina Ocarina 307 Ocarina 2 Ocarina2 SYNTH LEAD SquarLd 308 Square Lead SquarLd 309 Square Lead 2 SquarLd2 310 Square Lead 3 SquarLd3 311 Analog Lead AnaLead 312 Lead Sine SineLead 313 Lead Sine 2 SinLead2 314 Analog Electric AnaElect 315 Slow Square Lead SlowLead 316 Analog Classic Lead AnClasLd 317 Thick Square ThickSq 318 Quint Quint 319 Sine Solo SineSolo 320 Pulse Lead PulseLd 321 Pulse Lead 2 PulseLd2<	299	Pan Flute 2	PanFlut2		
302 Shakuhachi Shakchi 303 Shakuhachi 2 Shakchi2 304 Whistle Whistle 305 Whistle 2 Whistle2 306 Ocarina Ocarina 307 Ocarina 2 Ocarina2 SYNTH LEAD SquarLd 308 Square Lead SquarLd 309 Square Lead 3 SquarLd3 311 Analog Lead AnaLead 312 Lead Sine SineLead 313 Lead Sine 2 SinLead2 314 Analog Electric AnaElect 315 Slow Square Lead SlowLead 316 Analog Classic Lead AnClasLd 317 Thick Square ThickSq 318 Quint Quint 319 Sine Solo SineSolo 320 Pulse Lead PulseLd 321 Pulse Lead 2 PulseLd2 322 Mellow Wind Wind	300	Blown Bottle	Bottle		
303 Shakuhachi 2 Shakchi2 304 Whistle Whistle 305 Whistle 2 Whistle2 306 Ocarina Ocarina 307 Ocarina 2 Ocarina2 SYNTH LEAD 308 Square Lead SquarLd 309 Square Lead 2 SquarLd2 310 Square Lead 3 SquarLd3 311 Analog Lead AnaLead 312 Lead Sine SineLead 313 Lead Sine 2 SinLead2 314 Analog Electric AnaElect 315 Slow Square Lead SlowLead 316 Analog Classic Lead AnClasLd 317 Thick Square ThickSq 318 Quint Quint 319 Sine Solo SineSolo 320 Pulse Lead PulseLd 321 Pulse Lead 2 PulseLd2 322 Mellow Wind Wind	301	Blown Bottle 2	Bottle2		
304 Whistle Whistle 2 305 Whistle 2 Whistle 2 306 Ocarina Ocarina 307 Ocarina 2 Ocarina 2 SYNTH LEAD Square Lead SquarLd 309 Square Lead 2 SquarLd2 310 Square Lead 3 SquarLd3 311 Analog Lead AnaLead 312 Lead Sine SineLead 313 Lead Sine 2 SinLead2 314 Analog Electric AnaElect 315 Slow Square Lead SlowLead 316 Analog Classic Lead AnClasLd 317 Thick Square ThickSq 318 Quint Quint 319 Sine Solo SineSolo 320 Pulse Lead PulseLd 321 Pulse Lead 2 PulseLd2 322 Mellow Wind Wind	302	Shakuhachi	Shakchi		
305 Whistle 2 Whistle2 306 Ocarina Ocarina 307 Ocarina 2 Ocarina2 SYNTH LEAD Square Lead SquarLd 308 Square Lead 2 SquarLd2 310 Square Lead 3 SquarLd3 311 Analog Lead AnaLead 312 Lead Sine SineLead 313 Lead Sine 2 SinLead2 314 Analog Electric AnaElect 315 Slow Square Lead SlowLead 316 Analog Classic Lead AnClasLd 317 Thick Square ThickSq 318 Quint Quint 319 Sine Solo SineSolo 320 Pulse Lead PulseLd 321 Pulse Lead 2 PulseLd2 322 Mellow Wind Wind	303	Shakuhachi 2	Shakchi2		
306 Ocarina Ocarina 307 Ocarina 2 Ocarina2 SYNTH LEAD Square Lead SquarLd 308 Square Lead 2 SquarLd2 310 Square Lead 3 SquarLd3 311 Analog Lead AnaLead 312 Lead Sine SineLead 313 Lead Sine 2 SinLead2 314 Analog Electric AnaElect 315 Slow Square Lead SlowLead 316 Analog Classic Lead AnClasLd 317 Thick Square ThickSq 318 Quint Quint 319 Sine Solo SineSolo 320 Pulse Lead PulseLd 321 Pulse Lead 2 PulseLd2 322 Mellow Wind Wind	304	Whistle	Whistle		
307 Ocarina 2 Ocarina2 SYNTH LEAD 308 Square Lead SquarLd 309 Square Lead 2 SquarLd2 310 Square Lead 3 SquarLd3 311 Analog Lead AnaLead 312 Lead Sine SineLead 313 Lead Sine 2 SinLead2 314 Analog Electric AnaElect 315 Slow Square Lead SlowLead 316 Analog Classic Lead AnClasLd 317 Thick Square ThickSq 318 Quint Quint 319 Sine Solo SineSolo 320 Pulse Lead PulseLd 321 Pulse Lead 2 PulseLd2 322 Mellow Wind Wind	305	Whistle 2	Whistle2		
SYNTH LEAD 308 Square Lead SquarLd 309 Square Lead 2 SquarLd2 310 Square Lead 3 SquarLd3 311 Analog Lead AnaLead 312 Lead Sine SineLead 313 Lead Sine 2 SinLead2 314 Analog Electric AnaElect 315 Slow Square Lead SlowLead 316 Analog Classic Lead AnClasLd 317 Thick Square ThickSq 318 Quint Quint 319 Sine Solo SineSolo 320 Pulse Lead PulseLd 321 Pulse Lead 2 PulseLd2 322 Mellow Wind Wind	306	Ocarina	Ocarina		
308 Square Lead SquarLd 309 Square Lead 2 SquarLd2 310 Square Lead 3 SquarLd3 311 Analog Lead AnaLead 312 Lead Sine SineLead 313 Lead Sine 2 SinLead2 314 Analog Electric AnaElect 315 Slow Square Lead SlowLead 316 Analog Classic Lead AnClasLd 317 Thick Square ThickSq 318 Quint Quint 319 Sine Solo SineSolo 320 Pulse Lead PulseLd 321 Pulse Lead 2 PulseLd2 322 Mellow Wind Wind	307	Ocarina 2	Ocarina2		
309 Square Lead 2 SquarLd2 310 Square Lead 3 SquarLd3 311 Analog Lead AnaLead 312 Lead Sine SineLead 313 Lead Sine 2 SinLead2 314 Analog Electric AnaElect 315 Slow Square Lead SlowLead 316 Analog Classic Lead AnClasLd 317 Thick Square ThickSq 318 Quint Quint 319 Sine Solo SineSolo 320 Pulse Lead PulseLd 321 Pulse Lead 2 PulseLd2 322 Mellow Wind Wind	SYNT	TH LEAD			
310 Square Lead 3 SquarLd3 311 Analog Lead AnaLead 312 Lead Sine SineLead 313 Lead Sine 2 SinLead2 314 Analog Electric AnaElect 315 Slow Square Lead SlowLead 316 Analog Classic Lead AnClasLd 317 Thick Square ThickSq 318 Quint Quint 319 Sine Solo SineSolo 320 Pulse Lead PulseLd 321 Pulse Lead 2 PulseLd2 322 Mellow Wind Wind	308	Square Lead	SquarLd		
311 Analog Lead AnaLead 312 Lead Sine SineLead 313 Lead Sine 2 SinLead2 314 Analog Electric AnaElect 315 Slow Square Lead SlowLead 316 Analog Classic Lead AnClasLd 317 Thick Square ThickSq 318 Quint Quint 319 Sine Solo SineSolo 320 Pulse Lead PulseLd 321 Pulse Lead 2 PulseLd2 322 Mellow Wind Wind	309	Square Lead 2	SquarLd2		
312 Lead Sine SineLead 313 Lead Sine 2 SinLead2 314 Analog Electric AnaElect 315 Slow Square Lead SlowLead 316 Analog Classic Lead AnClasLd 317 Thick Square ThickSq 318 Quint Quint 319 Sine Solo SineSolo 320 Pulse Lead PulseLd 321 Pulse Lead 2 PulseLd2 322 Mellow Wind Wind	310	Square Lead 3	SquarLd3		
313 Lead Sine 2 SinLead2 314 Analog Electric AnaElect 315 Slow Square Lead SlowLead 316 Analog Classic Lead AnClasLd 317 Thick Square ThickSq 318 Quint Quint 319 Sine Solo SineSolo 320 Pulse Lead PulseLd 321 Pulse Lead 2 PulseLd2 322 Mellow Wind Wind	311	Analog Lead	AnaLead		
314 Analog Electric AnaElect 315 Slow Square Lead SlowLead 316 Analog Classic Lead AnClasLd 317 Thick Square ThickSq 318 Quint Quint 319 Sine Solo SineSolo 320 Pulse Lead PulseLd 321 Pulse Lead 2 PulseLd2 322 Mellow Wind Wind	312	Lead Sine	SineLead		
315 Slow Square Lead SlowLead 316 Analog Classic Lead AnClasLd 317 Thick Square ThickSq 318 Quint Quint 319 Sine Solo SineSolo 320 Pulse Lead PulseLd 321 Pulse Lead 2 PulseLd2 322 Mellow Wind Wind	313		SinLead2		
316 Analog Classic Lead AnClasLd 317 Thick Square ThickSq 318 Quint Quint 319 Sine Solo SineSolo 320 Pulse Lead PulseLd 321 Pulse Lead 2 PulseLd2 322 Mellow Wind Wind	314		AnaElect		
317 Thick Square ThickSq 318 Quint Quint 319 Sine Solo SineSolo 320 Pulse Lead PulseLd 321 Pulse Lead 2 PulseLd2 322 Mellow Wind Wind					
318 Quint Quint 319 Sine Solo SineSolo 320 Pulse Lead PulseLd 321 Pulse Lead 2 PulseLd2 322 Mellow Wind Wind		•	AnClasLd		
319 Sine Solo SineSolo 320 Pulse Lead PulseLd 321 Pulse Lead 2 PulseLd2 322 Mellow Wind Wind		· ·	· ·		
320 Pulse Lead PulseLd 321 Pulse Lead 2 PulseLd2 322 Mellow Wind Wind					
321 Pulse Lead 2 PulseLd2 322 Mellow Wind Wind					
322 Mellow Wind Wind					
323 80's Digital 80'sDig					
	323	80's Digital	80'sDig		







25







324 Classic TRI ClassTRI 325 Stereo Analog Wind StAnWind 326 Stereo Analog Wind 2 StAnWid2 327 Sawtooth Lead SawLead 328 Sawtooth Lead 2 SawLead3 330 Stereo Sawtooth SawLdS 331 Stereo Sawtooth 2 SawLdS2 332 Stereo Sawtooth 3 SawLdS3 333 Electronic Lead ElecLead 334 Psychedelic Psyched 335 80's Synth 80'sSyn 336 5Th Analog 5ThAna 337 5Th Analog 5ThAna 338 Vitality Vitality 339 5th Sawtooth 5thSaw 340 5th Sawtooth 5thSaw 341 Comedy Comedy 2 Comedy 2 Comedy 341 Comedy Comedy 342 Comedy 2 Comedy 343 Fazil Lead Fazilld 344 80's Sawtooth 80'sSaw 345 Wind Chimes WindChi 346 5Th Digital Age 5ThDigAg 347 5Th Square 5ThSqu 351 Stereo Pulse 3tPulse <td< th=""><th>224</th><th>Classic TDI</th><th>ClassTDI</th></td<>	224	Classic TDI	ClassTDI
326 Stereo Analog Wind 2 StAnWid2 327 Sawtooth Lead 2 SawLead 328 Sawtooth Lead 2 SawLead3 329 Sawtooth Lead 3 SawLead3 330 Stereo Sawtooth 2 SawLdS2 331 Stereo Sawtooth 3 SawLdS3 332 Stereo Sawtooth 3 SawLdS3 333 Electronic Lead ElecLead 334 Psychedelic Psyched 335 Sterso Sawtooth SthSyn 336 5Th Analog 5ThAna 337 5Th Analog 5ThAna 337 5Th Analog 5ThAna 337 5Th Analog 5ThAna 337 5Th Analog 5ThAna 339 5th Sawtooth 5thSaw 340 5th Sawtooth 5thSaw 341 Comedy Comedy 341 Comedy 2 Comedy 343 Fazilid Ragilid 344 80's Sawtooth 80'sSaw 345			
327 Sawtooth Lead 2 SawLead2 328 Sawtooth Lead 3 SawLead3 330 Stereo Sawtooth SawLdS 331 Stereo Sawtooth 2 SawLdS2 332 Stereo Sawtooth 3 SawLdS3 332 Stereo Sawtooth 3 SawLdS3 333 Electronic Lead ElecLead 334 Psychedelic Psyched 335 80's Synth 80'sSyn 336 5Th Analog 5ThAna 337 5Th Analog 5ThAna 338 Vitality Vitality 339 5th Sawtooth 5thSaw 340 5th Sawtooth 5thSaw 341 Comedy Comedy 342 Comedy Comedy 343 Fazil Lead			
328 Sawtooth Lead 2 SawLead3 329 Sawtooth Lead 3 SawLed3 330 Stereo Sawtooth 2 SawLdS2 331 Stereo Sawtooth 3 SawLdS2 332 Stereo Sawtooth 3 SawLdS3 333 Electronic Lead ElecLead 334 Psychedellic Psyched 335 80's Synth 80'sSyn 336 5Th Analog 5ThAna 337 5Th Analog 2 5ThAna 338 Vitality Vitality 339 5th Sawtooth 5thSaw 340 5th Sawtooth 2 5thSaw2 341 Comedy Comedy 342 Comedy 2 Comedy 343 Fazil Lead FazilLd 344 80's Sawtooth 80'sSaw 345 Wind Chimes WindChi 346 5Th Digital Age 5ThDigAg 347 5Th Square 5ThSqu 349 5Th Square 5ThSqu 351 Stere		·	
329 Sawtooth Lead 3 SawLadS 330 Stereo Sawtooth SawLdS 331 Stereo Sawtooth 2 SawLdS2 332 Stereo Sawtooth 3 SawLdS3 333 Electronic Lead ElecLead 334 Psychedelic Psyched 335 80's Synth 80'sSyn 336 5Th Analog 5ThAna 337 5Th Analog 2 5ThAna 338 Vitality Vitality 339 5th Sawtooth 5thSaw 340 5th Sawtooth 5thSaw2 341 Comedy Comedy 341 Comedy 2 Comedy 342 Comedy 2 Comedy 343 Fazil Lead Fazill.d 344 80's Sawtooth 80'sSaw 345 Wind Chimes WindChi 346 5Th Digital Age 5ThDigAg 347 5Th Square 5ThSqu 349 5Th Square 5ThSqu 351 Stereo Pulse			
330 Stereo Sawtooth 2 SawLdS2 331 Stereo Sawtooth 3 SawLdS2 332 Stereo Sawtooth 3 SawLdS3 333 Electronic Lead ElecLead 334 Psychedelic Psyched 335 80's Synth 80'sSyn 336 5Th Analog 5ThAna 337 5Th Analog 2 5ThAna 338 Vitality Vitality 339 5th Sawtooth 5thSaw 340 5th Sawtooth 2 5thSaw2 341 Comedy Comedy 342 Comedy 2 Comedy2 343 Fazil Lead Fazil.d 344 80's Sawtooth 80'sSaw 345 Wind Chimes WindChi 346 5Th Digital Age 5ThDigAg 347 5Th Digital Age 2 5ThDgAg 348 5Th Square 5ThSqu 349 5Th Square 2 5ThSqu 351 Stereo Pulse 2 StPulse 352 Ana			
331 Stereo Sawtooth 2 SawLdS2 332 Stereo Sawtooth 3 SawLdS3 333 Electronic Lead ElecLead 334 Psychedelic Psyched 335 80's Synth 80'sSyn 336 5Th Analog 5ThAna 337 5Th Analog 2 5ThAna 338 Vitality Vitality 340 5th Sawtooth 5thSaw 340 5th Sawtooth 2 Comedy 341 Comedy 2 Comedy2 342 Comedy 2 Comedy2 343 Fazil Lead FazilLd 344 80's Sawtooth 80'sSaw 345 Wind Chimes WindChi 346 5Th Digital Age 5ThDigAg 347 5Th Digital Age 2 5ThDgAg2 348 5Th Square 5ThSqu 349 5Th Square 2 5ThSqu 351 Stereo Pulse 2 StPulse 351 Stereo Pulse 2 StPulse 351 Ste			
332 Stereo Sawtooth 3 SawLdS3 333 Electronic Lead ElecLead 334 Psychedelic Psyched 335 80's Synth 80'sSyn 336 5Th Analog 5ThAna 337 5Th Analog 2 5ThAna2 338 Vitality Vitality 339 5th Sawtooth 5thSaw2 340 5th Sawtooth 2 5thSaw2 341 Comedy Comedy 342 Comedy 2 Comedy2 343 Fazli Lead FazliLd 344 80's Sawtooth 80'sSaw 345 Wind Chimes WindChi 346 5Th Digital Age 5ThDigAg 347 5Th Digital Age 2 5ThDgAg2 348 5Th Square 5ThSqu 349 5Th Square 5ThSqu 351 Stereo Pulse StPulse 351 Stereo Pulse 2 StPulse 351 Stereo Electronic Lead StElecLd 353 A			
333 Electronic Lead ElecLead 334 Psychedelic Psyched 335 80's Synth 80's Syn 336 5Th Analog 5Th Ana 337 5Th Analog 2 5Th Ana 338 Vitality Vitality 339 5th Sawtooth 5th Saw 340 5th Sawtooth 2 5th Saw2 341 Comedy 2 Comedy 342 Comedy 2 Comedy2 343 Fazli Lead FazliLd 344 80's Sawtooth 80's Saw 345 Wind Chimes WindChi 346 5Th Digital Age 5Th DigAg 347 5Th Digital Age 2 5ThDgAg2 348 5Th Square 5ThSqu 349 5Th Square 2 5ThSqu 350 Stereo Pulse StPulse 351 Stereo Pulse 2 StPulse 352 Analog Signal AnSignal 353 Analog Signal 2 AnSignal 354 St			
334 Psychedelic Psyched 335 80's Synth 80'sSyn 336 5Th Analog 5Th Ana 337 5Th Analog 2 5Th Ana 338 Vitality Vitality 339 5th Sawtooth 5th Saw 340 5th Sawtooth 2 5th Saw2 341 Comedy 2 Comedy 342 Comedy 2 Comedy 2 343 Fazli Lead FazliLd 344 80's Sawtooth 80'sSaw 345 Wind Chimes WindChi 345 Wind Chimes WindChi 346 5Th Digital Age 5ThDigAg 347 5Th Digital Age 2 5ThDgAg 348 5Th Square 5ThSqu 349 5Th Square 2 5ThSqu 350 Stereo Pulse StPulse 351 Stereo Pulse 2 StPulse 352 Analog Signal AnSignal 353 Analog Signal 2 AnSignal 354 Stereo Ele			
335 80's Synth 80'sSyn 336 5Th Analog 5ThAna 337 5Th Analog 2 5ThAna2 338 Vitality Vitality 339 5th Sawtooth 5thSaw2 340 5th Sawtooth 2 5thSaw2 341 Comedy 2 Comedy 2 342 Comedy 2 Comedy 2 343 Fazli Lead FazliLd 344 80's Sawtooth 80'sSaw 345 Wind Chimes WindChi 346 5Th Digital Age 5ThDgAg 347 5Th Digital Age 2 5ThDgAg 347 5Th Square 5ThSqu 349 5Th Square 2 5ThSqu 349 5Th Square 2 5ThSqu 350 Stereo Pulse 2 StPulse 351 Stereo Pulse 2 StPulse 351 Stereo Pulse 2 StPulse 352 Analog Signal 2 AnSignl 353 Analog Signal 2 AnSignl 354 Stereo			
336 5Th Analog 5ThAna 337 5Th Analog 2 5ThAna2 338 Vitality Vitality 339 5th Sawtooth 5thSaw2 340 5th Sawtooth 2 5thSaw2 341 Comedy 2 Comedy2 342 Comedy 2 Comedy2 343 Fazli Lead FazliLd 344 80's Sawtooth 80'sSaw 345 Wind Chimes WindChi 346 5Th Digital Age 5ThDigAg 347 5Th Digital Age 2 5ThDgAg2 348 5Th Square 5ThSqu 349 5Th Square 2 5ThSqu 349 5Th Square 2 5ThSqu 350 Stereo Pulse StPulse 351 Stereo Pulse 2 StPulse 351 Stereo Pulse 2 StPulse2 352 Analog Signal 2 AnSignl2 353 Analog Signal 2 AnSignl2 354 Stereo Electronic Lead 2 StEleLd2 355			
337 5Th Analog 2 5ThAna2 338 Vitality Vitality 339 5th Sawtooth 5thSaw 340 5th Sawtooth 5thSaw2 341 Comedy Comedy 342 Comedy 2 Comedy2 343 Fazli Lead FazliLd 344 80's Sawtooth 80'sSaw 345 Wind Chimes WindChi 346 5Th Digital Age 5ThDigAg 347 5Th Digital Age 5ThDgAg 348 5Th Square 5ThSqu 349 5Th Square 5ThSqu 350 Stereo Pulse StPulse 351 Stereo Pulse StPulse 351 Stereo Pulse 3tPulse2 352 Analog Signal AnSignal 353 Analog Signal AnSignal 354 Stereo Electronic Lead StEleLd2 355 Stereo Electronic Lead StEleLd3 357 Stereo Electronic Lead StEleLd3 357 <td></td> <td>,</td> <td>· · ·</td>		,	· · ·
338 Vitality Vitality 339 5th Sawtooth 5thSaw 340 5th Sawtooth 2 5thSaw2 341 Comedy Comedy 342 Comedy 2 Comedy2 343 Fazli Lead FazliLd 344 80's Sawtooth 80'sSaw 345 Wind Chimes WindChi 346 5Th Digital Age 5ThDigAg 347 5Th Digital Age 5ThDgAg2 348 5Th Square 5ThSqu 349 5Th Square 5ThSqu 349 5Th Square 5ThSqu 350 Stereo Pulse StPulse 351 Stereo Pulse StPulse 351 Stereo Pulse StPulse 352 Analog Signal AnSignal 353 Analog Signal AnSignal 354 Stereo Electronic Lead StElecLd 355 Stereo Electronic Lead StEleLd2 356 Stereo Electronic Lead StEleLd3 357 <td></td> <td></td> <td></td>			
339 5th Sawtooth 5thSaw 340 5th Sawtooth 2 5thSaw2 341 Comedy Comedy 342 Comedy 2 Comedy2 343 Fazli Lead FazliLd 344 80's Sawtooth 80'sSaw 345 Wind Chimes WindChi 346 5Th Digital Age 5ThDigAg 347 5Th Digital Age 5ThDgAg2 348 5Th Square 5ThSqu 349 5Th Square 5ThSqu 349 5Th Square 5ThSqu 349 5Th Square 5ThSqu 350 Stereo Pulse StPulse 351 Stereo Pulse StPulse 351 Stereo Pulse 3tPulse2 352 Analog Signal AnSignal 353 Analog Signal AnSignal 354 Stereo Electronic Lead StEleLd 355 Stereo Electronic Lead 2 StEleLd2 356 Stereo Electronic Lead 3 StEleLd3 357		-	
340 5th Sawtooth 2 5th Saw2 341 Comedy Comedy 342 Comedy 2 Comedy2 343 Fazli Lead FazliLd 344 80's Sawtooth 80's Saw 345 Wind Chimes WindChi 346 5Th Digital Age 5ThDigAg 347 5Th Digital Age 2 5ThDgAg2 348 5Th Square 5ThSqu 349 5Th Square 5ThSqu 350 Stereo Pulse StPulse 351 Stereo Pulse StPulse 351 Stereo Pulse StPulse2 352 Analog Signal AnSignal 353 Analog Signal AnSignal 354 Stereo Electronic Lead StElecLd 355 Stereo Electronic Lead 3 StEleLd2 356 Stereo Electronic Lead 4 StEleLd3 357 Stereo Electronic Lead 3 CalipLd 358 Calliope Lead 2 CalipLd3 360 Calliope Lead 3 CalipLd3		· · · · · · · · · · · · · · · · · · ·	-
341 Comedy 2 Comedy 2 342 Comedy 2 Comedy 2 343 Fazli Lead FazliLd 344 80's Sawtooth 80's Saw 345 Wind Chimes WindChi 346 5Th Digital Age 5ThDigAg 347 5Th Digital Age 5ThDgAg2 348 5Th Digital Age 5ThDigAg 349 5Th Square 5ThDgAg2 348 5Th Digital Age 5ThDigAg 349 5Th Square 5ThDigAg 349 5Th Square 5ThDigAg 350 Stereo Pulse StPulse 351 Stereo Pulse 2 StPulse 352 Analog Signal AnSignal 355 Stereo Electronic Lead 3 StElecLd			
342 Comedy 2 Comedy2 343 Fazli Lead FazliLd 344 80's Sawtooth 80's Saw 345 Wind Chimes WindChi 346 5Th Digital Age 5ThDigAg 347 5Th Digital Age 2 5ThDgAg2 348 5Th Square 5ThSqu 349 5Th Square 2 5ThSqu 350 Stereo Pulse StPulse 351 Stereo Pulse 2 StPulse2 351 Stereo Pulse 2 StPulse2 352 Analog Signal AnSignal 353 Analog Signal 2 AnSignll2 354 Stereo Electronic Lead 3 StElecLd 355 Stereo Electronic Lead 3 StEleLd2 356 Stereo Electronic Lead 3 StEleLd3 357 Stereo Electronic Lead 4 StEleLd3 358 Calliope Lead 2 CalipLd 360 Calliope Lead 3 CalipLd3 361 Grand 2 Grand2 362 Grand 2 Grand2 <td></td> <td></td> <td></td>			
343 Fazli Lead FazliLd 344 80's Sawtooth 80'sSaw 345 Wind Chimes WindChi 346 5Th Digital Age 5ThDigAg 347 5Th Digital Age 2 5ThDgAg2 348 5Th Square 5ThSqu 349 5Th Square 2 5ThSqu 350 Stereo Pulse StPulse 351 Stereo Pulse StPulse2 352 Analog Signal AnSignal 353 Analog Signal 2 AnSignl2 354 Stereo Electronic Lead 3 StElecLd 355 Stereo Electronic Lead 2 StEleLd2 356 Stereo Electronic Lead 3 StEleLd3 357 Stereo Electronic Lead 4 StEleLd3 358 Calliope Lead 2 CalipLd 359 Calliope Lead 3 CalipLd 360 Calliope Lead 3 CalipLd3 361 Grand 2 Grand2 363 Octave Pad OctPad 364 Classic Lead ClassLD<		,	-
344 80's Sawtooth 80'sSaw 345 Wind Chimes WindChi 346 5Th Digital Age 5ThDigAg 347 5Th Digital Age 5ThDgAg2 348 5Th Square 5ThSqu 349 5Th Square 5ThSqu 350 Stereo Pulse StPulse 351 Stereo Pulse StPulse2 352 Analog Signal AnSignal 353 Analog Signal AnSignal 354 Stereo Electronic Lead StElecLd 355 Stereo Electronic Lead 2 StEleLd2 356 Stereo Electronic Lead 3 StEleLd3 357 Stereo Electronic Lead 4 StEleLd3 358 Calliope Lead 2 CalipLd 359 Calliope Lead 3 CalipLd 360 Calliope Lead 3 CalipLd3 361 Grand 2 Grand2 363 Octave Pad OctPad 364 Classic Lead ClassLD 365 Sawtooth Wah SawWah		-	,
345 Wind Chimes WindChi 346 5Th Digital Age 5ThDigAg 347 5Th Digital Age 2 5ThDgAg2 348 5Th Square 5ThSqu 349 5Th Square 2 5ThSqu2 350 Stereo Pulse StPulse 351 Stereo Pulse 2 StPulse2 352 Analog Signal AnSignal 353 Analog Signal 2 AnSignl2 354 Stereo Electronic Lead StEleLd 355 Stereo Electronic Lead 2 StEleLd2 356 Stereo Electronic Lead 3 StEleLd3 357 Stereo Electronic Lead 4 StEleLd3 358 Calliope Lead 2 CalipLd 360 Calliope Lead 3 CalipLd 361 Grand Grand 362 Grand 2 Grand2 363 Octave Pad OctPad 364 Classic Lead ClassLD 365 Sawtooth Wah SawWah 366 Chiff Lead 2 ChiffLd2 <td></td> <td></td> <td></td>			
3465Th Digital Age5ThDigAg3475Th Digital Age 25ThDgAg23485Th Square5ThSqu3495Th Square 25ThSqu2350Stereo PulseStPulse351Stereo Pulse 2StPulse2352Analog SignalAnSignal353Analog Signal 2AnSignl2354Stereo Electronic LeadStElecLd355Stereo Electronic Lead 2StEleLd2356Stereo Electronic Lead 3StEleLd3357Stereo Electronic Lead 4StEleLd4358Calliope LeadCalipLd359Calliope Lead 2CalipLd2360Calliope Lead 3CalipLd3361GrandGrand362Grand 2Grand2363Octave PadOctPad364Classic LeadClassLD365Sawtooth WahSawWah366Chiff LeadChiffLd367Chiff Lead 2ChiffLd2368Chiff Lead 3ChiffLd3369Charang LeadCharnLd370Charang LeadFruityLd371Fruity Lead 2FrutyLd2373Voice LeadVoiceLd374Voice Lead 2VoiceLd2375RobotRobot376Robot 2Robot2	344		
347 5Th Digital Age 2 5ThDgAg2 348 5Th Square 5ThSqu 349 5Th Square 2 5ThSqu2 350 Stereo Pulse StPulse 351 Stereo Pulse 2 StPulse2 352 Analog Signal AnSignal 353 Analog Signal 2 AnSignl2 354 Stereo Electronic Lead StElecLd 355 Stereo Electronic Lead 2 StEleLd2 356 Stereo Electronic Lead 3 StEleLd3 357 Stereo Electronic Lead 4 StEleLd3 358 Calliope Lead CalipLd 359 Calliope Lead 2 CalipLd2 360 Calliope Lead 3 CalipLd3 361 Grand Grand 362 Grand 2 Grand2 363 Octave Pad OctPad 364 Classic Lead ClassLD 365 Sawtooth Wah SawWah 366 Chiff Lead 2 ChiffLd 367 Chiff Lead 3 ChiffLd <td></td> <td></td> <td></td>			
348 5Th Square 5ThSqu 349 5Th Square 2 5ThSqu2 350 Stereo Pulse StPulse 351 Stereo Pulse 2 StPulse2 352 Analog Signal AnSignal 353 Analog Signal 2 AnSignl2 354 Stereo Electronic Lead StElecLd 355 Stereo Electronic Lead 2 StEleLd2 356 Stereo Electronic Lead 3 StEleLd3 357 Stereo Electronic Lead 4 StEleLd4 358 Calliope Lead CalipLd 359 Calliope Lead 2 CalipLd2 360 Calliope Lead 3 CalipLd3 361 Grand Grand 362 Grand 2 Grand2 363 Octave Pad OctPad 364 Classic Lead ClassLD 365 Sawtooth Wah SawWah 366 Chiff Lead 2 ChiffLd 367 Chiff Lead 3 ChiffLd3 369 Charang Lead 2 CharnLd	346		5ThDigAg
349 5Th Square 2 5Th Squ2 350 Stereo Pulse StPulse 351 Stereo Pulse 2 StPulse2 352 Analog Signal AnSignal 353 Analog Signal 2 AnSignl2 354 Stereo Electronic Lead StElecLd 355 Stereo Electronic Lead 3 StEleLd3 356 Stereo Electronic Lead 4 StEleLd3 357 Stereo Electronic Lead 4 StEleLd4 358 Calliope Lead CalipLd 359 Calliope Lead 2 CalipLd2 360 Calliope Lead 3 CalipLd3 361 Grand Grand 362 Grand 2 Grand2 363 Octave Pad OctPad 364 Classic Lead ClassLD 365 Sawtooth Wah SawWah 366 Chiff Lead 2 ChiffLd 367 Chiff Lead 3 ChiffLd3 369 Charang Lead 2 CharnLd 370 Charang Lead 2 CharnLd2	347	5Th Digital Age 2	5ThDgAg2
350Stereo PulseStPulse2351Stereo Pulse 2StPulse2352Analog SignalAnSignal353Analog Signal 2AnSignl2354Stereo Electronic LeadStElecLd355Stereo Electronic Lead 2StEleLd2356Stereo Electronic Lead 3StEleLd3357Stereo Electronic Lead 4StEleLd4358Calliope LeadCalipLd359Calliope Lead 2CalipLd2360Calliope Lead 3CalipLd3361GrandGrand362Grand 2Grand2363Octave PadOctPad364Classic LeadClassLD365Sawtooth WahSawWah366Chiff Lead 2ChiffLd367Chiff Lead 3ChiffLd3369Charang LeadCharnLd370Charang Lead 2CharnLd371Fruity Lead 2FruityLd372Fruity Lead 2FrutyLd2373Voice LeadVoiceLd374Voice Lead 2VoiceLd2375RobotRobot376Robot 2Robot2	348	5Th Square	5ThSqu
351 Stereo Pulse 2 352 Analog Signal 353 Analog Signal 2 354 Stereo Electronic Lead 3 355 Stereo Electronic Lead 2 356 Stereo Electronic Lead 3 357 Stereo Electronic Lead 4 358 Calliope Lead 2 360 Calliope Lead 2 361 Grand 3 361 Grand Grand 362 Grand 2 363 Octave Pad OctPad 364 Classic Lead 3 365 Sawtooth Wah SawWah 366 Chiff Lead 2 367 Chiff Lead 2 368 Chiff Lead 2 369 Charang Lead 2 369 Charang Lead 3 360 Charang Lead 3 361 Chiff Lead 3 361 Fruity Lead 3 362 Fruity Lead 3 363 Charang Lead 2 364 Chiff Lead 3 365 Chiff Lead 3 366 Chiff Lead 3 367 Chiff Lead 2 368 Chiff Lead 3 369 Charang Lead 3 369 Charang Lead 4 370 Charang Lead 2 371 Fruity Lead 3 372 Fruity Lead 2 373 Voice Lead 4 374 Voice Lead 2 375 Robot 3 366 Robot 2	349	5Th Square 2	5ThSqu2
352Analog SignalAnSignal353Analog Signal 2AnSignl2354Stereo Electronic Lead 2StElecLd355Stereo Electronic Lead 2StEleLd2356Stereo Electronic Lead 3StEleLd3357Stereo Electronic Lead 4StEleLd4358Calliope LeadCalipLd359Calliope Lead 2CalipLd2360Calliope Lead 3CalipLd3361GrandGrand362Grand 2Grand2363Octave PadOctPad364Classic LeadClassLD365Sawtooth WahSawWah366Chiff Lead 2ChiffLd367Chiff Lead 3ChiffLd3369Charang Lead 2CharnLd370Charang Lead 2CharnLd371Fruity Lead 2FruityLd372Fruity Lead 2FrutyLd2373Voice Lead 4VoiceLd374Voice Lead 2VoiceLd2375Robot 2Robot2	350	Stereo Pulse	StPulse
353 Analog Signal 2 AnSignl2 354 Stereo Electronic Lead StElecLd 355 Stereo Electronic Lead 2 StEleLd2 356 Stereo Electronic Lead 3 StEleLd3 357 Stereo Electronic Lead 4 StEleLd4 358 Calliope Lead CalipLd 359 Calliope Lead 2 CalipLd2 360 Calliope Lead 3 CalipLd3 361 Grand Grand 362 Grand 2 Grand2 363 Octave Pad OctPad 364 Classic Lead ClassLD 365 Sawtooth Wah SawWah 366 Chiff Lead ChiffLd 367 Chiff Lead 2 ChiffLd2 368 Chiff Lead 3 ChiffLd3 369 Charang Lead CharnLd 370 Charang Lead 2 FruityLd 371 Fruity Lead FruityLd 372 Fruity Lead 2 FrutyLd2 373 Voice Lead 2 VoiceLd 374 Voice Lead 2 Robot 376 Robot 2 Robot2	351		
354Stereo Electronic LeadStElecLd355Stereo Electronic Lead 2StEleLd2356Stereo Electronic Lead 3StEleLd3357Stereo Electronic Lead 4StEleLd4358Calliope LeadCalipLd359Calliope Lead 2CalipLd2360Calliope Lead 3CalipLd3361GrandGrand362Grand 2Grand2363Octave PadOctPad364Classic LeadClassLD365Sawtooth WahSawWah366Chiff LeadChiffLd367Chiff Lead 2ChiffLd2368Chiff Lead 3ChiffLd3369Charang LeadCharnLd370Charang Lead 2CharnLd2371Fruity LeadFruityLd372Fruity Lead 2FrutyLd2373Voice LeadVoiceLd374Voice Lead 2VoiceLd2375Robot 2Robot2	352	Analog Signal	
355 Stereo Electronic Lead 2 356 Stereo Electronic Lead 3 357 Stereo Electronic Lead 4 358 Calliope Lead 359 Calliope Lead 2 360 Calliope Lead 3 361 Grand 362 Grand 2 363 Octave Pad 364 Classic Lead 365 Sawtooth Wah 366 Chiff Lead 367 Chiff Lead 2 368 Chiff Lead 3 369 Charang Lead 2 369 Charang Lead 2 369 Charang Lead 2 360 Charludd 361 Fruity Lead 362 Fruity Lead 363 Chiff Lead 364 Chiff Lead 365 Sawtooth Wah 366 Chiff Lead 367 Chiff Lead 2 368 Chiff Lead 3 369 Charang Lead CharnLd 370 Charang Lead 2 371 Fruity Lead 3 372 Fruity Lead 2 373 Voice Lead 374 Voice Lead 2 375 Robot 376 Robot 2 376 Robot 2	353		AnSignl2
356 Stereo Electronic Lead 3 StEleLd3 357 Stereo Electronic Lead 4 StEleLd4 358 Calliope Lead 2 CalipLd 359 Calliope Lead 2 CalipLd2 360 Calliope Lead 3 CalipLd3 361 Grand Grand 362 Grand 2 Grand2 363 Octave Pad OctPad 364 Classic Lead ClassLD 365 Sawtooth Wah SawWah 366 Chiff Lead 2 ChiffLd 367 Chiff Lead 2 ChiffLd2 368 Chiff Lead 3 ChiffLd3 369 Charang Lead CharnLd 370 Charang Lead 2 CharnLd2 371 Fruity Lead 2 FruityLd 372 Fruity Lead 2 FrutyLd2 373 Voice Lead VoiceLd 374 Voice Lead 2 VoiceLd2 375 Robot 2 Robot2	354	Stereo Electronic Lead	StElecLd
357 Stereo Electronic Lead 4 StEleLd4 358 Calliope Lead CalipLd 359 Calliope Lead 2 CalipLd2 360 Calliope Lead 3 CalipLd3 361 Grand Grand 362 Grand 2 Grand2 363 Octave Pad OctPad 364 Classic Lead ClassLD 365 Sawtooth Wah SawWah 366 Chiff Lead ChiffLd 367 Chiff Lead 2 ChiffLd2 368 Chiff Lead 3 ChiffLd3 369 Charang Lead CharnLd 370 Charang Lead 2 CharnLd2 371 Fruity Lead 2 FruityLd 372 Fruity Lead 2 FrutyLd2 373 Voice Lead VoiceLd 374 Voice Lead 2 VoiceLd2 375 Robot Robot 2	355	Stereo Electronic Lead 2	StEleLd2
358 Calliope Lead CalipLd 359 Calliope Lead 2 CalipLd2 360 Calliope Lead 3 CalipLd3 361 Grand Grand 362 Grand 2 Grand2 363 Octave Pad OctPad 364 Classic Lead ClassLD 365 Sawtooth Wah SawWah 366 Chiff Lead ChiffLd 367 Chiff Lead 2 ChiffLd2 368 Chiff Lead 3 ChiffLd3 369 Charang Lead CharnLd 370 Charang Lead 2 CharnLd2 371 Fruity Lead FruityLd 372 Fruity Lead 2 FrutyLd2 373 Voice Lead VoiceLd 374 Voice Lead 2 VoiceLd2 375 Robot Robot2	356	Stereo Electronic Lead 3	StEleLd3
359 Calliope Lead 2 CalipLd2 360 Calliope Lead 3 CalipLd3 361 Grand Grand 362 Grand 2 Grand2 363 Octave Pad OctPad 364 Classic Lead ClassLD 365 Sawtooth Wah SawWah 366 Chiff Lead ChiffLd 367 Chiff Lead 2 ChiffLd2 368 Chiff Lead 3 ChiffLd3 369 Charang Lead CharnLd 370 Charang Lead 2 CharnLd2 371 Fruity Lead FruityLd 372 Fruity Lead 2 FrutyLd2 373 Voice Lead VoiceLd 374 Voice Lead 2 VoiceLd2 375 Robot Robot2	357	Stereo Electronic Lead 4	StEleLd4
360 Calliope Lead 3 CalipLd3 361 Grand Grand 362 Grand 2 Grand2 363 Octave Pad OctPad 364 Classic Lead ClassLD 365 Sawtooth Wah SawWah 366 Chiff Lead ChiffLd 367 Chiff Lead 2 ChiffLd2 368 Chiff Lead 3 ChiffLd3 369 Charang Lead CharnLd 370 Charang Lead 2 CharnLd2 371 Fruity Lead FruityLd 372 Fruity Lead 2 FrutyLd2 373 Voice Lead VoiceLd 374 Voice Lead 2 VoiceLd2 375 Robot Robot 376 Robot 2 Robot2	358	Calliope Lead	· ·
361 Grand Grand2 362 Grand 2 Grand2 363 Octave Pad OctPad 364 Classic Lead ClassLD 365 Sawtooth Wah SawWah 366 Chiff Lead ChiffLd 367 Chiff Lead 2 ChiffLd2 368 Chiff Lead 3 ChiffLd3 369 Charang Lead CharnLd 370 Charang Lead 2 CharnLd2 371 Fruity Lead FruityLd 372 Fruity Lead 2 FrutyLd2 373 Voice Lead VoiceLd 374 Voice Lead 2 VoiceLd2 375 Robot 2 Robot2	359	Calliope Lead 2	CalipLd2
362 Grand 2 Grand2 363 Octave Pad OctPad 364 Classic Lead ClassLD 365 Sawtooth Wah SawWah 366 Chiff Lead ChiffLd 367 Chiff Lead 2 ChiffLd2 368 Chiff Lead 3 ChiffLd3 369 Charang Lead CharnLd 370 Charang Lead 2 CharnLd2 371 Fruity Lead FruityLd 372 Fruity Lead 2 FrutyLd2 373 Voice Lead VoiceLd 374 Voice Lead 2 VoiceLd2 375 Robot Robot 376 Robot 2 Robot2	360	Calliope Lead 3	CalipLd3
363 Octave Pad OctPad 364 Classic Lead ClassLD 365 Sawtooth Wah SawWah 366 Chiff Lead ChiffLd 367 Chiff Lead 2 ChiffLd2 368 Chiff Lead 3 ChiffLd3 369 Charang Lead CharnLd 370 Charang Lead 2 CharnLd2 371 Fruity Lead FruityLd 372 Fruity Lead 2 FrutyLd2 373 Voice Lead VoiceLd 374 Voice Lead 2 VoiceLd2 375 Robot Robot 376 Robot 2 Robot2	361	Grand	Grand
364 Classic Lead ClassLD 365 Sawtooth Wah SawWah 366 Chiff Lead ChiffLd 367 Chiff Lead 2 ChiffLd2 368 Chiff Lead 3 ChiffLd3 369 Charang Lead CharnLd 370 Charang Lead 2 CharnLd2 371 Fruity Lead FruityLd 372 Fruity Lead 2 FrutyLd2 373 Voice Lead VoiceLd 374 Voice Lead 2 VoiceLd2 375 Robot Robot 376 Robot 2 Robot2	362	Grand 2	Grand2
365 Sawtooth Wah SawWah 366 Chiff Lead ChiffLd 367 Chiff Lead 2 ChiffLd2 368 Chiff Lead 3 ChiffLd3 369 Charang Lead CharnLd 370 Charang Lead 2 CharnLd2 371 Fruity Lead FruityLd 372 Fruity Lead 2 FrutyLd2 373 Voice Lead VoiceLd 374 Voice Lead 2 VoiceLd2 375 Robot Robot 376 Robot 2 Robot2	363	Octave Pad	OctPad
366 Chiff Lead ChiffLd 367 Chiff Lead 2 ChiffLd2 368 Chiff Lead 3 ChiffLd3 369 Charang Lead CharnLd 370 Charang Lead 2 CharnLd2 371 Fruity Lead FruityLd 372 Fruity Lead 2 FrutyLd2 373 Voice Lead VoiceLd 374 Voice Lead 2 VoiceLd2 375 Robot Robot 376 Robot 2 Robot2	364	Classic Lead	ClassLD
367 Chiff Lead 2 ChiffLd2 368 Chiff Lead 3 ChiffLd3 369 Charang Lead CharnLd 370 Charang Lead 2 CharnLd2 371 Fruity Lead FruityLd 372 Fruity Lead 2 FrutyLd2 373 Voice Lead VoiceLd 374 Voice Lead 2 VoiceLd2 375 Robot Robot 376 Robot 2 Robot2	365	Sawtooth Wah	SawWah
368 Chiff Lead 3 ChiffLd3 369 Charang Lead CharnLd 370 Charang Lead 2 CharnLd2 371 Fruity Lead FruityLd 372 Fruity Lead 2 FrutyLd2 373 Voice Lead VoiceLd 374 Voice Lead 2 VoiceLd2 375 Robot Robot 376 Robot 2 Robot2	366	Chiff Lead	ChiffLd
369 Charang Lead CharnLd 370 Charang Lead 2 CharnLd2 371 Fruity Lead FruityLd 372 Fruity Lead 2 FrutyLd2 373 Voice Lead VoiceLd 374 Voice Lead 2 VoiceLd2 375 Robot Robot 376 Robot 2 Robot2	367	Chiff Lead 2	ChiffLd2
370 Charang Lead 2 CharnLd2 371 Fruity Lead FruityLd 372 Fruity Lead 2 FrutyLd2 373 Voice Lead VoiceLd 374 Voice Lead 2 VoiceLd2 375 Robot Robot 376 Robot 2 Robot2	368	Chiff Lead 3	ChiffLd3
371 Fruity Lead FruityLd 372 Fruity Lead 2 FrutyLd2 373 Voice Lead VoiceLd 374 Voice Lead 2 VoiceLd2 375 Robot Robot 376 Robot 2 Robot2	369	Charang Lead	CharnLd
372 Fruity Lead 2 FrutyLd2 373 Voice Lead VoiceLd 374 Voice Lead 2 VoiceLd2 375 Robot Robot 376 Robot 2 Robot2	370	Charang Lead 2	CharnLd2
373 Voice Lead VoiceLd 374 Voice Lead 2 VoiceLd2 375 Robot Robot 376 Robot 2 Robot2	371	Fruity Lead	FruityLd
374 Voice Lead 2 VoiceLd2 375 Robot Robot 376 Robot 2 Robot2	372	Fruity Lead 2	FrutyLd2
375 Robot Robot 376 Robot 2 Robot2	373	Voice Lead	VoiceLd
376 Robot 2 Robot2	374	Voice Lead 2	VoiceLd2
	375	Robot	Robot
377 Modulation Distortion ModDist	376	Robot 2	Robot2
I I Modeliation Protottion	377	Modulation Distortion	ModDist
378 Modulation Distortion 2 ModDist2	378	Modulation Distortion 2	ModDist2

379	Control	Control
380	Vague Vocals	VagueVo
381	Singl Synth	SinglSyn
382	Analog Filter	AnaFilt
383	Analog Voice	AnaVo
384	Analog Voice 2	AnaVo2
385	Fifths Lead	FifthsLd
386	Ninja	Ninja
387	Ninja 2	Ninja2
388	Bass & Lead	Bs&Lead
389	Bass & Lead 2	Bs&Lead2
390	Bass & Lead 3	Bs&Lead3
391	Classic Synth	ClassSyn
392	Classic Synth 2	ClassSy2
393	Classic Synth 3	ClassSy3
394	Electron Impac	EleImpac
395	Elastic Across	Across
396	Single Sawtooth	SinglSaw
397	Analog Wind	AnaWind
398	Electron Saw	EleSaw
399	Boring Sine	BorSine
400	Steel Wire	SteelWir
401	Steel Wire 2	SteelWr2
402	Analog Pulse	AnaPulse
403	Happiness	Happines
404	Happiness 2	Happine2
405	Happiness 3	
406	Deformation Pulse	Happine3 DefPulse
400	Deloillation Fuise	Deiruise
SYNT	TH PAD	
SYN7 407	TH PAD New Age Pad	NewAgPd
SYN7 407 408	New Age Pad New Age Pad 2	NewAgPd NewAgPd2
SYN7 407 408 409	New Age Pad New Age Pad 2 New Age Pad 3	NewAgPd NewAgPd2 NewAgPd3
SYN7 407 408 409 410	New Age Pad New Age Pad 2 New Age Pad 3 Rise	NewAgPd NewAgPd2 NewAgPd3 Rise
SYNT 407 408 409 410 411	New Age Pad New Age Pad 2 New Age Pad 3 Rise Praise	NewAgPd NewAgPd2 NewAgPd3 Rise Praise
SYNT 407 408 409 410 411 412	New Age Pad New Age Pad 2 New Age Pad 3 Rise Praise Intangible	NewAgPd NewAgPd2 NewAgPd3 Rise Praise Intangi
407 408 409 410 411 412 413	New Age Pad New Age Pad 2 New Age Pad 3 Rise Praise Intangible Warm Day	NewAgPd NewAgPd2 NewAgPd3 Rise Praise Intangi WarmDay
407 408 409 410 411 412 413 414	TH PAD New Age Pad New Age Pad 2 New Age Pad 3 Rise Praise Intangible Warm Day Warm Day 2	NewAgPd NewAgPd2 NewAgPd3 Rise Praise Intangi WarmDay WarmDay2
407 408 409 410 411 412 413 414 415	TH PAD New Age Pad New Age Pad 2 New Age Pad 3 Rise Praise Intangible Warm Day Warm Day 2 Warm Day 3	NewAgPd NewAgPd2 NewAgPd3 Rise Praise Intangi WarmDay WarmDay2 WarmDay3
SYNT 407 408 409 410 411 412 413 414 415 416	TH PAD New Age Pad New Age Pad 2 New Age Pad 3 Rise Praise Intangible Warm Day Warm Day 2 Warm Day 3 Dunhuang	NewAgPd NewAgPd2 NewAgPd3 Rise Praise Intangi WarmDay WarmDay2 WarmDay3 Dunhuang
9 SYNT 407 408 409 410 411 412 413 414 415 416 417	New Age Pad New Age Pad 2 New Age Pad 2 New Age Pad 3 Rise Praise Intangible Warm Day Warm Day 2 Warm Day 3 Dunhuang Free Space	NewAgPd NewAgPd2 NewAgPd3 Rise Praise Intangi WarmDay WarmDay2 WarmDay3 Dunhuang FreeSpa
SYNT 407 408 409 410 411 412 413 414 415 416	New Age Pad New Age Pad 2 New Age Pad 3 Rise Praise Intangible Warm Day Warm Day 2 Warm Day 3 Dunhuang Free Space Plump Sawtooth	NewAgPd NewAgPd2 NewAgPd3 Rise Praise Intangi WarmDay WarmDay2 WarmDay3 Dunhuang
9 SYNT 407 408 409 410 411 412 413 414 415 416 417	New Age Pad New Age Pad 2 New Age Pad 3 Rise Praise Intangible Warm Day Warm Day 2 Warm Day 3 Dunhuang Free Space Plump Sawtooth Square Wah	NewAgPd NewAgPd2 NewAgPd3 Rise Praise Intangi WarmDay WarmDay2 WarmDay3 Dunhuang FreeSpa
SYNT 407 408 409 410 411 412 413 414 415 416 417 418 419 420	New Age Pad New Age Pad 2 New Age Pad 3 Rise Praise Intangible Warm Day Warm Day 2 Warm Day 3 Dunhuang Free Space Plump Sawtooth Square Wah Double Pulse	NewAgPd NewAgPd2 NewAgPd3 Rise Praise Intangi WarmDay WarmDay2 WarmDay3 Dunhuang FreeSpa PlumpSaw
SYNT 407 408 409 410 411 412 413 414 415 416 417 418 419	New Age Pad New Age Pad 2 New Age Pad 2 New Age Pad 3 Rise Praise Intangible Warm Day Warm Day 2 Warm Day 3 Dunhuang Free Space Plump Sawtooth Square Wah Double Pulse Comedy Wah	NewAgPd NewAgPd2 NewAgPd3 Rise Praise Intangi WarmDay WarmDay2 WarmDay3 Dunhuang FreeSpa PlumpSaw SquaWah
SYNT 407 408 409 410 411 412 413 414 415 416 417 418 419 420	New Age Pad New Age Pad 2 New Age Pad 3 Rise Praise Intangible Warm Day Warm Day 2 Warm Day 3 Dunhuang Free Space Plump Sawtooth Square Wah Double Pulse	NewAgPd NewAgPd2 NewAgPd3 Rise Praise Intangi WarmDay WarmDay2 WarmDay3 Dunhuang FreeSpa PlumpSaw SquaWah DoubPul
SYNT 407 408 409 410 411 412 413 414 415 416 417 418 419 420 421	New Age Pad New Age Pad 2 New Age Pad 2 New Age Pad 3 Rise Praise Intangible Warm Day Warm Day 2 Warm Day 3 Dunhuang Free Space Plump Sawtooth Square Wah Double Pulse Comedy Wah	NewAgPd NewAgPd2 NewAgPd3 Rise Praise Intangi WarmDay WarmDay2 WarmDay3 Dunhuang FreeSpa PlumpSaw SquaWah DoubPul ComeWah
SYNT 407 408 409 410 411 412 413 414 415 416 417 418 419 420 421 422	New Age Pad New Age Pad 2 New Age Pad 2 New Age Pad 3 Rise Praise Intangible Warm Day Warm Day 2 Warm Day 3 Dunhuang Free Space Plump Sawtooth Square Wah Double Pulse Comedy Wah Phase Shift	NewAgPd NewAgPd2 NewAgPd3 Rise Praise Intangi WarmDay WarmDay2 WarmDay3 Dunhuang FreeSpa PlumpSaw SquaWah DoubPul ComeWah PhaShift
SYNT 407 408 409 410 411 412 413 414 415 416 417 418 419 420 421 422 423	New Age Pad New Age Pad 2 New Age Pad 2 New Age Pad 3 Rise Praise Intangible Warm Day Warm Day 2 Warm Day 3 Dunhuang Free Space Plump Sawtooth Square Wah Double Pulse Comedy Wah Phase Shift Phase Shift 2	NewAgPd NewAgPd2 NewAgPd3 Rise Praise Intangi WarmDay WarmDay2 WarmDay3 Dunhuang FreeSpa PlumpSaw SquaWah DoubPul ComeWah PhaShift PhaShit2
SYNT 407 408 409 410 411 412 413 414 415 416 417 418 419 420 421 422 423 424	New Age Pad New Age Pad 2 New Age Pad 2 New Age Pad 3 Rise Praise Intangible Warm Day Warm Day 2 Warm Day 3 Dunhuang Free Space Plump Sawtooth Square Wah Double Pulse Comedy Wah Phase Shift Phase Shift 2 Warm Pad	NewAgPd NewAgPd2 NewAgPd3 Rise Praise Intangi WarmDay WarmDay2 WarmDay3 Dunhuang FreeSpa PlumpSaw SquaWah DoubPul ComeWah PhaShift PhaShit2 WarmPad
SYNT 407 408 409 410 411 412 413 414 415 416 417 418 420 421 422 423 424 425	New Age Pad New Age Pad 2 New Age Pad 2 New Age Pad 3 Rise Praise Intangible Warm Day Warm Day 2 Warm Day 3 Dunhuang Free Space Plump Sawtooth Square Wah Double Pulse Comedy Wah Phase Shift Phase Shift 2 Warm Pad Warm Pad 2	NewAgPd NewAgPd2 NewAgPd3 Rise Praise Intangi WarmDay WarmDay2 WarmDay3 Dunhuang FreeSpa PlumpSaw SquaWah DoubPul ComeWah PhaShift PhaShit2 WarmPad WarmPad2
9 SYNT 407 408 409 410 411 412 413 414 415 416 417 418 419 420 421 422 423 424 425 426	New Age Pad New Age Pad 2 New Age Pad 2 New Age Pad 3 Rise Praise Intangible Warm Day Warm Day 2 Warm Day 3 Dunhuang Free Space Plump Sawtooth Square Wah Double Pulse Comedy Wah Phase Shift Phase Shift 2 Warm Pad Warm Pad 2 Overture	NewAgPd NewAgPd2 NewAgPd3 Rise Praise Intangi WarmDay WarmDay2 WarmDay3 Dunhuang FreeSpa PlumpSaw SquaWah DoubPul ComeWah PhaShift PhaShit2 WarmPad WarmPad2 Overture
SYNT 407 408 409 410 411 412 413 414 415 416 417 418 420 421 422 423 424 425 426 427	New Age Pad New Age Pad 2 New Age Pad 2 New Age Pad 3 Rise Praise Intangible Warm Day Warm Day 2 Warm Day 3 Dunhuang Free Space Plump Sawtooth Square Wah Double Pulse Comedy Wah Phase Shift Phase Shift 2 Warm Pad Warm Pad 2 Overture	NewAgPd NewAgPd2 NewAgPd3 Rise Praise Intangi WarmDay WarmDay2 WarmDay3 Dunhuang FreeSpa PlumpSaw SquaWah DoubPul ComeWah PhaShift PhaShit2 WarmPad WarmPad2 Overture
SYNT 407 408 409 410 411 412 413 414 415 416 417 418 420 421 422 423 424 425 426 427 428	New Age Pad New Age Pad 2 New Age Pad 2 New Age Pad 3 Rise Praise Intangible Warm Day Warm Day 2 Warm Day 3 Dunhuang Free Space Plump Sawtooth Square Wah Double Pulse Comedy Wah Phase Shift 2 Warm Pad Warm Pad 2 Overture Verve Fulness Pad Overture Wah	NewAgPd NewAgPd2 NewAgPd3 Rise Praise Intangi WarmDay WarmDay2 WarmDay3 Dunhuang FreeSpa PlumpSaw SquaWah DoubPul ComeWah PhaShift PhaShit2 WarmPad WarmPad2 Overture Verve FulnesPd OvertWah
SYNT 407 408 409 410 411 412 413 414 415 416 417 418 419 420 421 422 423 424 425 426 427 428 429 430	New Age Pad New Age Pad 2 New Age Pad 3 Rise Praise Intangible Warm Day Warm Day 2 Warm Day 3 Dunhuang Free Space Plump Sawtooth Square Wah Double Pulse Comedy Wah Phase Shift 2 Warm Pad Warm Pad Warm Pad 2 Overture Verve Fulness Pad Overture Wah Digital Age	NewAgPd NewAgPd2 NewAgPd3 Rise Praise Intangi WarmDay WarmDay2 WarmDay3 Dunhuang FreeSpa PlumpSaw SquaWah DoubPul ComeWah PhaShift PhaShit2 WarmPad WarmPad2 Overture Verve FulnesPd
SYNT 407 408 409 410 411 412 413 414 415 416 417 418 419 420 421 422 423 424 425 426 427 428 429 430 431	New Age Pad New Age Pad 2 New Age Pad 3 Rise Praise Intangible Warm Day Warm Day 2 Warm Day 3 Dunhuang Free Space Plump Sawtooth Square Wah Double Pulse Comedy Wah Phase Shift 2 Warm Pad Warm Pad Warm Pad Verve Fulness Pad Overture Wah Digital Age Analog Pad	NewAgPd NewAgPd2 NewAgPd3 Rise Praise Intangi WarmDay WarmDay2 WarmDay3 Dunhuang FreeSpa PlumpSaw SquaWah DoubPul ComeWah PhaShift PhaShit2 WarmPad WarmPad2 Overture Verve FulnesPd OvertWah DigitAge
SYNT 407 408 409 410 411 412 413 414 415 416 417 418 419 420 421 422 423 424 425 426 427 428 429 430	New Age Pad New Age Pad 2 New Age Pad 3 Rise Praise Intangible Warm Day Warm Day 2 Warm Day 3 Dunhuang Free Space Plump Sawtooth Square Wah Double Pulse Comedy Wah Phase Shift 2 Warm Pad Warm Pad Warm Pad 2 Overture Verve Fulness Pad Overture Wah Digital Age	NewAgPd NewAgPd2 NewAgPd3 Rise Praise Intangi WarmDay WarmDay2 WarmDay3 Dunhuang FreeSpa PlumpSaw SquaWah DoubPul ComeWah PhaShift PhaShit2 WarmPad WarmPad2 Overture Verve FulnesPd OvertWah DigitAge AnalPd











Voice List

434	Analog Pad 4	AnalPd4
435	Analog Pad 5	AnalPd5
436	Analog Wah	AnaloWah
437	Sharp	Sharp
438	Warm Pulse	WarmPul
439	Warm Pulse 2	WarmPul2
440	Happiness Pad	
441		HappiPd
	Sawtooth Pad	SawPad
442	Sawtooth Pad 2	SawPad2
443	Poly Synth Pad	PlySyPd
444	Poly Synth Pad 2	PlySyPd2
445	Poly Synth Pad 3	PlySyPd3
446	Modulation Distortion Wah	ModDiWah
447	Choir Pad	ChoPad
448	Choir Pad 2	ChoPad2
449	Plush Pad	PlushPad
450	Dawn Wah	DawnWah
451	Chorus Pad Wah	ChoPdWah
452	Electric Pad	ElecPad
453	5Th PAD	5ThPad
454	Bowed Pad	BowdPad
455	Bowed Pad 2	BowdPad2
456	Bowed Pad 3	BowdPad3
457	Metallic Pad	MetalPad
458	Dream	Dream
459	Dream 2	Dream2
460	Dream 3	Dream3
461	Dpray	Dpray
462	Digital Pad	DigiPad
463	Organ Pad Wah	OrganWah
464	Pipe Organ Pad	PipOrPd
465	Scene Pad	ScenePad
466	Halo Pad	HaloPad
467	Halo Pad 2	HaloPad2
468	Background	Backgrd
469	Background 2	Backgrd2
470	Background 3	Backgrd3
471	Background 4	Backgrd4
472	Sweep Pad	SweepPad
473	Star Trek	StarTrek
474	Digital Wah	DigiWah
475	Warm Wah	WarmWah
476	Pulse Wah	PulseWah
477	Digital Distortion Wah	DiDisWah
478	Pulse	Pulse
479	Pulse 2	Pulse2
480	Pulse 3	Pulse2 Pulse3
	TH SFX	i uises
481	Rain	Rain
482	Mysterious Chapters of Store	Mysterio
483	Clusters of Stars	Stars
484	Additive Synthesis	AddSynth
485	Want To Go	Wanttogo
486	Additive Synth Wah	AddWah

487 Soundtrack Soundtrk 488 Lost Garden Garden 489 Far Away Far Away 490 Crystal Crystal 491 Crystal 2 Crystal3 492 Crystal 3 Crystal3 493 Drops Of Water Water 494 Game Game 495 Game 2 Game2 496 Fly Into Space Fly 497 Little Funny Funny 498 Funny Hammer FunnyHam 499 Surface Of The Water Surface 500 Water Drop WaterWah 501 Atmosphere Atmosphr 502 Clouds Clouds 503 Clouds 2 Clouds2 504 Brightness Bright Bright 505 Brightness 2 Bright2 506 Life 2 Life2 507 Life 2 Life2 508 Fresh 2 Fresh 2			
489 Far Away FarAway 490 Crystal Crystal 491 Crystal 2 Crystal2 492 Crystal 3 Crystal3 493 Drops Of Water Water 494 Game Game 495 Game 2 Game2 496 Fly Into Space Fly 497 Little Funny Funny 498 Funny Hammer FunnyHam 499 Surface Of The Water Surface 500 Water Drop WaterWah 501 Atmosphere Atmosphr 502 Clouds Clouds 503 Clouds 2 Clouds2 504 Brightness Bright 505 Brightness 2 Bright 506 Life Life 507 Life 2 Life2 508 Fresh 2 Fresh 509 Fresh 2 Fresh 509 Fresh 2 Fresh 510	487	Soundtrack	Soundtrk
490 Crystal Crystal 2 491 Crystal 2 Crystal 2 492 Crystal 3 Crystal 3 493 Drops Of Water Water 494 Game Game 495 Game 2 Game 2 496 Fly Into Space Fly 497 Little Funny Funny 498 Funny Hammer FunnyHam 499 Surface Of The Water Surface 500 Water Drop WaterWah 501 Atmosphere Atmosphr 502 Clouds Clouds 503 Clouds 2 Clouds2 504 Brightness Bright 505 Brightness 2 Bright 506 Life Life 507 Life 2 Life2 508 Fresh Fresh 509 Fresh 2 Fresh 509 Fresh 2 Fresh 510 Goblins Goblins 511	488	Lost Garden	Garden
491 Crystal 2 Crystal 3 492 Crystal 3 Crystal 3 493 Drops Of Water Water 494 Game Game 495 Game 2 Game2 496 Fly Into Space Fly 497 Little Funny Funny 498 Funny Hammer FunnyHam 499 Surface Of The Water Surface 500 Water Drop WaterWah 501 Atmosphere Atmosphr 502 Clouds Clouds 503 Clouds 2 Clouds2 504 Brightness Bright 505 Brightness 2 Bright 506 Life Life 507 Life 2 Life2 508 Fresh 2 Fresh 2 509 Fresh 2 Fresh 2 510 Goblins Goblins 511 Fantasy Fantasy 512 Space Trojan SpaceTro 513<	489	Far Away	FarAway
491 Crystal 2 Crystal 3 492 Crystal 3 Crystal 3 493 Drops Of Water Water 494 Game Game 495 Game 2 Game2 496 Fly Into Space Fly 497 Little Funny Funny 498 Funny Hammer FunnyHam 499 Surface Of The Water Surface 500 Water Drop WaterWah 501 Atmosphere Atmosphr 502 Clouds Clouds 503 Clouds 2 Clouds2 504 Brightness Bright 505 Brightness 2 Bright 506 Life Life 507 Life 2 Life2 508 Fresh 2 Fresh 2 509 Fresh 2 Fresh 2 510 Goblins Goblins 511 Fantasy Fantasy 512 Space Trojan SpaceTro 513<	490	Crystal	Crystal
492 Crystal 3 Crystal3 493 Drops Of Water Water 494 Game Game 495 Game 2 Game2 496 Fly Into Space Fly 497 Little Funny Funny 498 Funny Hammer FunnyHam 499 Surface Of The Water Surface 500 Water Drop WaterWah 501 Atmosphere Atmosphr 502 Clouds Clouds 503 Clouds 2 Clouds2 504 Brightness Bright 505 Brightness 2 Bright 506 Life Life 507 Life 2 Life2 508 Fresh Fresh 509 Fresh 2 Life2 508 Fresh 4 Fresh 509 Fresh 2 Fresh 510 Goblins Goblins 511 Fantasy Fantasy 512 Spac	491	Crystal 2	
493 Drops Of Water Water 494 Game Game 495 Game 2 Game2 496 Fly Into Space Fly 497 Little Funny Funny 498 Funny Hammer FunnyHam 499 Surface Of The Water Surface 500 Water Drop WaterWah 501 Atmosphere Atmosphr 502 Clouds Clouds 503 Clouds 2 Clouds2 504 Brightness Bright 505 Brightness 2 Bright 505 Brightness 2 Bright 505 Brightness 2 Bright 505 Brightness 2 Bright 506 Life Life 507 Life 2 Life 508 Fresh Fresh 509 Fresh 2 Fresh 510 Goblins Goblins 511 Fantasy Fantasy 512	492		
495 Game 2 Game2 496 Fly Into Space Fly 497 Little Funny Funny 498 Funny Hammer FunnyHam 499 Surface Of The Water Surface 500 Water Drop WaterWah 501 Atmosphere Atmosphr 502 Clouds Clouds 503 Clouds 2 Clouds2 504 Brightness Bright 505 Brightness 2 Bright 505 Brightness 2 Bright 505 Brightness 2 Bright 506 Life Life 507 Life 2 Life2 508 Fresh Fresh 509 Fresh 2 Fresh 509 Fresh 2 Fresh 510 Goblins Goblins 511 Fantasy Fantasy 512 Space Trojan SpaceTro 513 Ceremony Ceremony 514	493	Drops Of Water	
496 Fly Into Space Fly 497 Little Funny Funny 498 Funny Hammer FunnyHam 499 Surface Of The Water Surface 500 Water Drop WaterWah 501 Atmosphere Atmosphr 502 Clouds Clouds 503 Clouds 2 Clouds2 504 Brightness Bright 505 Brightness 2 Bright2 506 Life Life 507 Life 2 Life2 508 Fresh Fresh 509 Fresh 2 Fresh2 510 Goblins Goblins 511 Fantasy Fantasy 512 Space Trojan SpaceTro 513 Ceremony Ceremony 514 Phonism Phonism 515 Phonism 2 Phonism2 516 Echoes Echoes 517 Echoes 2 Echoes2 518 Empty Empty 519 Empty 2 Empty 520 Deformation Deformat 521 Deformation 2 Deforma2 522 Sci-Fi 523 Sci-Fi 2 Sci-Fi 524 WindBells WindBell 525 WindBells 2 WindBell 525 Artistic Artistic 527 Artistic 2 Artistic 531 Digital Effect DigitaEf 532 Abyss Abyss 533 Abyss 2 Abyss 536 Spectrum 2 Spectru3 ETHNIC MISC. 538 Sitar Sitar	494		Game
497 Little Funny 498 Funny Hammer 499 Surface Of The Water 500 Water Drop 501 Atmosphere 502 Clouds 503 Clouds 2 504 Brightness 505 Brightness 2 506 Life 507 Life 2 508 Fresh 509 Fresh 2 510 Goblins 511 Fantasy 512 Space Trojan 513 Ceremony 514 Phonism 515 Phonism 2 516 Echoes 517 Echoes 2 518 Empty 519 Empty 2 520 Deformation 521 Deformation 2 522 Sci-Fi 523 Sci-Fi 2 524 WindBells 525 Artistic 527 Artistic 2 537 Spectrum 536 Spectrum 536 Spectrum 536 Spectrum 536 Spectrum 536 Sitar	495	Game 2	Game2
497 Little Funny 498 Funny Hammer 499 Surface Of The Water 500 Water Drop 501 Atmosphere 502 Clouds 503 Clouds 2 504 Brightness 505 Brightness 2 506 Life 507 Life 2 508 Fresh 509 Fresh 2 510 Goblins 511 Fantasy 512 Space Trojan 513 Ceremony 514 Phonism 515 Phonism 2 516 Echoes 517 Echoes 2 518 Empty 519 Empty 2 520 Deformation 521 Deformation 2 522 Sci-Fi 523 Sci-Fi 2 524 WindBells 525 Artistic 527 Artistic 2 537 Spectrum 536 Spectrum 536 Spectrum 536 Spectrum 536 Spectrum 536 Sitar Sitar Sitar Sitar Sitar Sitar Sitar Sitar EthNIC MISC. 538 Sitar Sitar	496	Fly Into Space	Fly
498 Funny Hammer FunnyHam 499 Surface Of The Water Surface 500 Water Drop WaterWah 501 Atmosphere Atmosphr 502 Clouds Clouds 503 Clouds 2 Clouds2 504 Brightness Bright 505 Brightness 2 Bright2 506 Life Life 507 Life 2 Life2 508 Fresh Fresh 509 Fresh 2 Fresh2 510 Goblins Goblins 511 Fantasy Fantasy 512 Space Trojan SpaceTro 513 Ceremony Ceremony 514 Phonism Phonism 515 Phonism 2 Phonism2 516 Echoes Echoes 517 Echoes 2 Echoes2 518 Empty Empty 519 Empty 2 Empty2 520 Deformation Deformat 521 Deformation 2 Deforma2 522 Sci-Fi Sci-Fi 523 Sci-Fi 2 Sci-Fi 524 WindBells WindBell 525 WindBells 2 WindBell 525 Artistic Artistic 527 Artistic 2 Artisti2 531 Digital Effect DigitaEf 532 Abyss Abyss 533 Abyss 2 Abyss 536 Spectrum 2 Spectru3 ETHNIC MISC. 538 Sitar Sitar	497		-
499 Surface Of The Water Surface 500 Water Drop WaterWah 501 Atmosphere Atmosphr 502 Clouds Clouds 503 Clouds 2 Clouds2 504 Brightness Bright 505 Brightness 2 Bright 505 Brightness 2 Bright 505 Brightness 2 Bright 506 Life Life 507 Life 2 Life 2 508 Fresh Fresh 509 Fresh 2 Life 2 508 Fresh Fresh 509 Fresh 2 Life 2 508 Fresh Fresh 509 Fresh 2 Life 2 508 Fresh 4 Fresh 509 Fresh 2 Life 2 508 Fresh 2 Fresh 2 510 Goblins Goblins 511 Fantasy Fantasy 512 Spectrum 2 <td>498</td> <td>·</td> <td></td>	498	·	
500 Water Drop WaterWah 501 Atmosphere Atmosphr 502 Clouds Clouds 503 Clouds 2 Clouds2 504 Brightness Bright 505 Brightness 2 Bright2 506 Life Life 507 Life 2 Life2 508 Fresh Fresh 509 Fresh 2 Fresh 509 Fresh 2 Fresh 509 Fresh 2 Fresh 509 Fresh 3 Goblins 510 Goblins Goblins 511 Fantasy Fantasy 512 Space Trojan SpaceTro 513 Ceremony Ceremony 514 Phonism Phonism 515 Phonism 2 Phonism 516 Echoes Echoes 517 Echoes 2 Echoes2 518 Empty Empty 519 Empty 2 <	499		
501 Atmosphere 502 Clouds 503 Clouds 2 Clouds 504 Brightness Bright 505 Brightness 2 Bright2 506 Life 507 Life 2 Life 507 Life 2 Life2 508 Fresh Fresh 509 Fresh 2 Fresh2 510 Goblins 511 Fantasy Fantasy 512 Space Trojan SpaceTro 513 Ceremony Ceremony 514 Phonism Phonism 515 Phonism 2 Phonism2 516 Echoes Echoes 517 Echoes 2 Echoes2 518 Empty Empty 519 Empty 2 Empty2 520 Deformation Deformat 521 Deformation 2 Deformat 521 Deformation 2 Deforma2 522 Sci-Fi 523 Sci-Fi 2 Sci-Fi 524 WindBells WindBell 525 WindBells 2 WindBell 526 Artistic Artistic 527 Artistic 2 Artistic 528 Artistic 3 Artisti3 529 Artistic 5 Artisti5 531 Digital Effect DigitaEf 532 Abyss 533 Abyss 2 Abyss 536 Spectrum 536 Spectrum 5505 Bright 518 Empty 519 Empty 519 Empty 519 Empty 519 Empty 519 Empty 510 Deformat 521 Deformation 1 Deformat 522 Deformat 523 Sci-Fi Sci-Fi 524 WindBells 525 WindBells 526 Artistic Artistic 527 Artistic 2 DigitaEf 532 Abyss 533 Abyss 2 Abyss 533 Abyss 3 Abyss 535 Spectrum 536 Spectrum 536 Spectrum 536 Spectrum 537 Spectrum 538 Sitar Sitar	500		WaterWah
502CloudsClouds 2504BrightnessBright505Brightness 2Bright2506LifeLife507Life 2Life2508FreshFresh509Fresh 2Fresh2510GoblinsGoblins511FantasyFantasy512Space TrojanSpaceTro513CeremonyCeremony514PhonismPhonism515Phonism 2Phonism2516EchoesEchoes517Echoes 2Echoes2518EmptyEmpty519Empty 2Empty2520DeformationDeformat521Deformation 2Deforma2522Sci-FiSci-Fi523Sci-Fi 2Sci-Fi524WindBellsWindBell525WindBells 2WindBell526ArtisticArtistic527Artistic 2Artistic528Artistic 3Artisti3529Artistic 4Artisti3529Artistic 5Artisti5531Digital EffectDigitaEf532AbyssAbyss533Abyss 2Abyss534Abyss 3Abyss535SpectrumSpectrum536Spectrum 2Spectrus537Spectrum 3SpectrusETHNIC MISCSitar	501	'	Atmosphr
503 Clouds 2 504 Brightness 505 Brightness 2 506 Life 507 Life 2 508 Fresh 509 Fresh 2 510 Goblins 511 Fantasy 512 Space Trojan 514 Phonism 515 Phonism 2 516 Echoes 517 Echoes 2 518 Empty 519 Empty 2 520 Deformation 521 Deformation 2 522 Sci-Fi 523 Sci-Fi 2 524 WindBells 525 WindBells 2 526 Artistic 527 Artistic 2 537 Spectrum 536 Spectrum 536 Spectrum 536 Spectrum 537 Spectru3 537 Spectrus 538 Sitar 500 Life 1 Life 1 Life 1 Life 1 Life 507 Life 2 1	502	'	· · ·
504BrightnessBright505Brightness 2Bright2506LifeLife507Life 2Life2508FreshFresh509Fresh 2Fresh2510GoblinsGoblins511FantasyFantasy512Space TrojanSpaceTro513CeremonyCeremony514PhonismPhonism515Phonism 2Phonism2516EchoesEchoes517Echoes 2Echoes2518EmptyEmpty519Empty 2Empty2520DeformationDeformat521Deformation 2Deforma2522Sci-FiSci-Fi523Sci-Fi 2Sci-Fi524WindBellsWindBell525WindBellsWindBell526ArtisticArtistic527Artistic 2Artistic528Artistic 3Artisti3529Artistic 4Artisti3529Artistic 5Artisti5531Digital EffectDigitaEf532AbyssAbyss533Abyss 2Abyss534Abyss 3Abyss 3535SpectrumSpectrum536Spectrum 2Spectru537Spectrum 3Spectru3ETHNIC MISCSitar			
505 Brightness 2 Bright2 506 Life Life 507 Life 2 Life2 508 Fresh Fresh 509 Fresh 2 Fresh2 510 Goblins Goblins 511 Fantasy Fantasy 512 Space Trojan SpaceTro 513 Ceremony Ceremony 514 Phonism Phonism 515 Phonism 2 Phonism2 516 Echoes Echoes 517 Echoes 2 Echoes 518 Empty Empty 519 Empty 2 Empty 519 Empty 2 Empty 520 Deformation Deformat 521 Deformation 2 Deforma2 522 Sci-Fi Sci-Fi 523 Sci-Fi 2 Sci-Fi 524 WindBells WindBell 525 WindBells WindBell 526 Artistic 2 <td></td> <td></td> <td></td>			
506 Life 507 Life 2 508 Fresh 509 Fresh 2 509 Fresh 2 510 Goblins 511 Fantasy 512 Space Trojan 513 Ceremony 514 Phonism 515 Phonism 516 Echoes 517 Echoes 517 Echoes 518 Empty 519 Empty 519 Empty 519 Empty 519 Empty 520 Deformation 521 Deformation 521 Deformation 522 Sci-Fi 523 Sci-Fi 524 WindBells 525 WindBells 526 Artistic 527 Artistic 2 528 Artistic 3 529 Artistic 4 531 Digital Effect			
507 Life 2 Life2 508 Fresh Fresh 509 Fresh 2 Fresh2 510 Goblins Goblins 511 Fantasy Fantasy 512 Space Trojan SpaceTro 513 Ceremony Ceremony 514 Phonism Phonism 515 Phonism 2 Phonism2 516 Echoes Echoes 517 Echoes 2 Echoes2 518 Empty Empty 519 Empty 2 Empty2 520 Deformation Deformat 521 Deformation 2 Deforma2 522 Sci-Fi Sci-Fi 523 Sci-Fi 2 Sci-Fi 524 WindBells WindBell 525 WindBells 2 WindBell 526 Artistic Artistic 527 Artistic 2 Artisti3 529 Artistic 5 Artisti5 531 <			
508 Fresh Fresh 2 509 Fresh 2 Fresh2 510 Goblins Goblins 511 Fantasy Fantasy 512 Space Trojan SpaceTro 513 Ceremony Ceremony 514 Phonism Phonism 515 Phonism 2 Phonism 516 Echoes Echoes 517 Echoes 2 Echoes 2 518 Empty Empty 519 Empty 2 Empty 519 Empty 2 Empty 2 520 Deformation Deformat 521 Deformation 2 Deformat 521 Deformation 2 Deformat 522 Sci-Fi Sci-Fi 523 Sci-Fi 2 Sci-Fi 524 WindBells WindBell 525 WindBells 2 WindBell 526 Artistic 2 Artistic 527 Artistic 3 Artisti3 529			
509 Fresh 2 Fresh2 510 Goblins Goblins 511 Fantasy Fantasy 512 Space Trojan SpaceTro 513 Ceremony Ceremony 514 Phonism Phonism 515 Phonism 2 Phonism2 516 Echoes Echoes 517 Echoes 2 Echoes2 518 Empty Empty 519 Empty 2 Empty2 520 Deformation Deformat 521 Deformation 2 Deforma2 522 Sci-Fi Sci-Fi 523 Sci-Fi 2 Sci-Fi 524 WindBells WindBell 525 WindBells WindBell 525 WindBells 2 WindBell 526 Artistic Artistic 527 Artistic 3 Artisti3 529 Artistic 4 Artisti3 529 Artistic 5 Artisti5 531<			
510GoblinsGoblins511FantasyFantasy512Space TrojanSpaceTro513CeremonyCeremony514PhonismPhonism515Phonism 2Phonism2516EchoesEchoes517Echoes 2Echoes2518EmptyEmpty519Empty 2Empty2520DeformationDeformat521Deformation 2Deforma2522Sci-FiSci-Fi523Sci-Fi 2Sci-Fi2524WindBellsWindBell525WindBells 2WindBell526ArtisticArtistic527Artistic 2Artistic528Artistic 3Artisti3529Artistic 4Artisti3529Artistic 5Artisti5531Digital EffectDigitaEf532AbyssAbyss533Abyss 2Abyss534Abyss 3Abyss 3535SpectrumSpectrum536Spectrum 2Spectru537Spectrum 3SpectruETHNIC MISC.Sitar			
511FantasyFantasy512Space TrojanSpaceTro513CeremonyCeremony514PhonismPhonism515Phonism 2Phonism2516EchoesEchoes517Echoes 2Echoes2518EmptyEmpty519Empty 2Empty2520DeformationDeformat521Deformation 2Deforma2522Sci-FiSci-Fi523Sci-Fi 2Sci-Fi2524WindBellsWindBell525WindBells 2WindBell526ArtisticArtistic527Artistic 2Artisti2528Artistic 3Artisti3529Artistic 4Artisti4530Artistic 5Artisti5531Digital EffectDigitaEf532AbyssAbyss533Abyss 2Abyss534Abyss 3Abyss 3535SpectrumSpectrum536Spectrum 2Spectru537Spectrum 3SpectruETHNIC MISC.Sitar			
512 Space Trojan SpaceTro 513 Ceremony Ceremony 514 Phonism Phonism 515 Phonism 2 Phonism2 516 Echoes Echoes 517 Echoes 2 Echoes2 518 Empty Empty 519 Empty 2 Empty 520 Deformation Deformat 521 Deformation 2 Deforma2 522 Sci-Fi Sci-Fi 523 Sci-Fi 2 Sci-Fi 524 WindBells WindBell 525 WindBells WindBell 526 Artistic Artistic 527 Artistic 2 Artistic 528 Artistic 3 Artisti3 529 Artistic 4 Artisti3 529 Artistic 5 Artisti5 531 Digital Effect DigitaEf 532 Abyss Abyss 533 Abyss 2 Abyss 2 5			
513 Ceremony Ceremony 514 Phonism Phonism 515 Phonism 2 Phonism2 516 Echoes Echoes 517 Echoes 2 Echoes2 518 Empty Empty 519 Empty 2 Empty2 520 Deformation Deformat 521 Deformation 2 Deforma2 522 Sci-Fi Sci-Fi 523 Sci-Fi 2 Sci-Fi2 524 WindBells WindBell 525 WindBells WindBell 525 WindBells 2 WindBell 526 Artistic Artistic 527 Artistic 2 Artisti2 528 Artistic 3 Artisti3 529 Artistic 4 Artisti3 529 Artistic 5 Artisti5 531 Digital Effect DigitaEf 532 Abyss Abyss 533 Abyss 2 Abyss 2		,	
514 Phonism Phonism 515 Phonism 2 Phonism2 516 Echoes Echoes 517 Echoes 2 Echoes2 518 Empty Empty 519 Empty 2 Empty2 520 Deformation Deformat 521 Deformation 2 Deforma2 522 Sci-Fi Sci-Fi 523 Sci-Fi 2 Sci-Fi2 524 WindBells WindBell 525 WindBells WindBell 525 WindBells 2 WindBell 526 Artistic Artistic 527 Artistic 2 Artisti2 528 Artistic 3 Artisti3 529 Artistic 4 Artisti3 529 Artistic 5 Artisti5 531 Digital Effect DigitaEf 532 Abyss Abyss 533 Abyss 2 Abyss2 534 Abyss 3 Abyss3 535<	-	-	<u> </u>
515 Phonism 2 Phonism2 516 Echoes Echoes 517 Echoes 2 Echoes2 518 Empty Empty 519 Empty 2 Empty2 520 Deformation Deformat 521 Deformation 2 Deforma2 522 Sci-Fi Sci-Fi 523 Sci-Fi 2 Sci-Fi2 524 WindBells WindBell 525 WindBells WindBell 525 WindBells 2 WindBell 525 WindBells 2 WindBell 526 Artistic Artistic 527 Artistic 2 Artisti2 528 Artistic 3 Artisti3 529 Artistic 4 Artisti3 530 Artistic 5 Artisti5 531 Digital Effect Digital Effect 532 Abyss Abyss 533 Abyss 2 Abyss2 534 Abyss 3 Abyss3		·	
516 Echoes 517 Echoes 2 518 Empty 519 Empty 2 520 Deformation 521 Deformation 2 522 Sci-Fi 523 Sci-Fi 2 524 WindBells 525 WindBells 525 WindBells 2 526 Artistic 527 Artistic 2 528 Artistic 3 529 Artistic 4 530 Artistic 5 531 Digital Effect 532 Abyss 533 Abyss 2 534 Abyss 3 535 Spectrum 536 Spectrum 2 537 Spectrum 3 ETHNIC MISC. 538 Sitar	-		
517 Echoes 2 Echoes 2 518 Empty Empty 519 Empty 2 Empty 2 520 Deformation Deformat 521 Deformation 2 Deforma2 522 Sci-Fi Sci-Fi 523 Sci-Fi 2 Sci-Fi2 524 WindBells WindBell 525 WindBells 2 WindBell 526 Artistic Artistic 527 Artistic 2 Artisti2 528 Artistic 3 Artisti3 529 Artistic 4 Artisti3 529 Artistic 5 Artisti5 531 Digital Effect DigitaEf 532 Abyss Abyss 533 Abyss 2 Abyss 534 Abyss 3 Abyss 2 535 Spectrum Spectrum 536 Spectrum 2 Spectru 2 537 Spectrum 3 Spectru 3 ETHNIC MISC. Sitar			
518 Empty Empty 519 Empty 2 Empty2 520 Deformation Deformat 521 Deformation 2 Deforma2 522 Sci-Fi Sci-Fi 523 Sci-Fi 2 Sci-Fi2 524 WindBells WindBell 525 WindBells 2 WindBel2 526 Artistic Artistic 527 Artistic 2 Artisti2 528 Artistic 3 Artisti3 529 Artistic 4 Artisti3 529 Artistic 5 Artisti5 531 Digital Effect DigitaEf 532 Abyss Abyss 533 Abyss 2 Abyss 534 Abyss 3 Abyss2 535 Spectrum Spectrum 536 Spectrum 2 Spectru2 537 Spectrum 3 Spectru3 ETHNIC MISC. Sitar			
519 Empty 2 Empty2 520 Deformation Deformat 521 Deformation 2 Deforma2 522 Sci-Fi Sci-Fi 523 Sci-Fi 2 Sci-Fi2 524 WindBells WindBell 525 WindBells 2 WindBel2 526 Artistic Artistic 527 Artistic 2 Artisti2 528 Artistic 3 Artisti3 529 Artistic 4 Artisti4 530 Artistic 5 Artisti5 531 Digital Effect DigitaEf 532 Abyss Abyss 533 Abyss 2 Abyss 534 Abyss 3 Abyss3 535 Spectrum Spectrum 536 Spectrum 2 Spectru2 537 Spectrum 3 Spectru3 ETHNIC MISC. Sitar Sitar			
520 Deformation Deformat 521 Deformation 2 Deforma2 522 Sci-Fi Sci-Fi 523 Sci-Fi 2 Sci-Fi2 524 WindBells WindBell 525 WindBells 2 WindBell 526 Artistic Artistic 527 Artistic 2 Artisti2 528 Artistic 3 Artisti3 529 Artistic 4 Artisti4 530 Artistic 5 Artisti5 531 Digital Effect DigitaEf 532 Abyss Abyss 533 Abyss 2 Abyss2 534 Abyss 3 Abyss3 535 Spectrum Spectrum 536 Spectrum 2 Spectru2 537 Spectrum 3 Spectru3 ETHNIC MISC. Sitar Sitar			
521 Deformation 2 Deforma2 522 Sci-Fi Sci-Fi 523 Sci-Fi 2 Sci-Fi2 524 WindBells WindBell 525 WindBells 2 WindBell 525 WindBells 2 WindBell 526 Artistic Artistic 527 Artistic 2 Artisti2 528 Artistic 3 Artisti3 529 Artistic 4 Artisti4 530 Artistic 5 Artisti5 531 Digital Effect DigitaEf 532 Abyss Abyss 533 Abyss 2 Abyss2 534 Abyss 3 Abyss3 535 Spectrum Spectrum 536 Spectrum 2 Spectru2 537 Spectrum 3 Spectru3 ETHNIC MISC. Sitar Sitar			
522 Sci-Fi Sci-Fi 523 Sci-Fi 2 Sci-Fi2 524 WindBells WindBell 525 WindBells 2 WindBel2 526 Artistic Artistic 527 Artistic 2 Artisti2 528 Artistic 3 Artisti3 529 Artistic 4 Artisti4 530 Artistic 5 Artisti5 531 Digital Effect DigitaEf 532 Abyss Abyss 533 Abyss 2 Abyss2 534 Abyss 3 Abyss3 535 Spectrum Spectrum 536 Spectrum 2 Spectru2 537 Spectrum 3 Spectru3 ETHNIC MISC. Sitar Sitar			
523 Sci-Fi 2 Sci-Fi2 524 WindBells WindBell 525 WindBells 2 WindBell 526 Artistic Artistic 527 Artistic 2 Artisti2 528 Artistic 3 Artisti3 529 Artistic 4 Artisti4 530 Artistic 5 Artisti5 531 Digital Effect DigitaEf 532 Abyss Abyss 533 Abyss 2 Abyss 534 Abyss 3 Abyss3 535 Spectrum Spectrum 536 Spectrum 2 Spectru2 537 Spectrum 3 Spectru3 ETHNIC MISC. Sitar Sitar			
524 WindBells WindBell 525 WindBells 2 WindBel2 526 Artistic Artistic 527 Artistic 2 Artisti2 528 Artistic 3 Artisti3 529 Artistic 4 Artisti4 530 Artistic 5 Artisti5 531 Digital Effect DigitaEf 532 Abyss Abyss 533 Abyss 2 Abyss 534 Abyss 3 Abyss 2 534 Abyss 3 Abyss 3 535 Spectrum Spectrum 536 Spectrum 2 Spectru2 537 Spectrum 3 Spectru3 ETHNIC MISC. 538 Sitar Sitar			
525 WindBells 2 WindBel2 526 Artistic Artistic 527 Artistic 2 Artisti2 528 Artistic 3 Artisti3 529 Artistic 4 Artisti4 530 Artistic 5 Artisti5 531 Digital Effect DigitaEf 532 Abyss Abyss 533 Abyss 2 Abyss2 534 Abyss 3 Abyss3 535 Spectrum Spectrum 536 Spectrum 2 Spectru2 537 Spectrum 3 Spectru3 ETHNIC MISC. Sitar Sitar	_		I
526 Artistic Artistic 527 Artistic 2 Artisti2 528 Artistic 3 Artisti3 529 Artistic 4 Artisti4 530 Artistic 5 Artisti5 531 Digital Effect DigitaEf 532 Abyss Abyss 533 Abyss 2 Abyss2 534 Abyss 3 Abyss3 535 Spectrum Spectrum 536 Spectrum 2 Spectru2 537 Spectrum 3 Spectru3 ETHNIC MISC. Sitar Sitar			
527 Artistic 2 Artisti2 528 Artistic 3 Artisti3 529 Artistic 4 Artisti4 530 Artistic 5 Artisti5 531 Digital Effect DigitaEf 532 Abyss Abyss 533 Abyss 2 Abyss2 534 Abyss 3 Abyss3 535 Spectrum Spectrum 536 Spectrum 2 Spectru2 537 Spectrum 3 Spectru3 ETHNIC MISC. Sitar Sitar			
528 Artistic 3 Artisti3 529 Artistic 4 Artisti4 530 Artistic 5 Artisti5 531 Digital Effect DigitaEf 532 Abyss Abyss 533 Abyss 2 Abyss2 534 Abyss 3 Abyss3 535 Spectrum Spectrum 536 Spectrum 2 Spectru2 537 Spectrum 3 Spectru3 ETHNIC MISC. Sitar Sitar			
529 Artistic 4 Artisti4 530 Artistic 5 Artisti5 531 Digital Effect DigitaEf 532 Abyss Abyss 533 Abyss 2 Abyss2 534 Abyss 3 Abyss3 535 Spectrum Spectrum 536 Spectrum 2 Spectru2 537 Spectrum 3 Spectru3 ETHNIC MISC. 538 Sitar Sitar	-		
530 Artistic 5 Artisti5 531 Digital Effect DigitaEf 532 Abyss Abyss 533 Abyss 2 Abyss2 534 Abyss 3 Abyss3 535 Spectrum Spectrum 536 Spectrum 2 Spectru2 537 Spectrum 3 Spectru3 ETHNIC MISC. Sitar Sitar			
531 Digital Effect DigitaEf 532 Abyss Abyss 533 Abyss 2 Abyss2 534 Abyss 3 Abyss3 535 Spectrum Spectrum 536 Spectrum 2 Spectru2 537 Spectrum 3 Spectru3 ETHNIC MISC. Sitar Sitar			
532 Abyss Abyss 533 Abyss 2 Abyss2 534 Abyss 3 Abyss3 535 Spectrum Spectrum 536 Spectrum 2 Spectru2 537 Spectrum 3 Spectru3 ETHNIC MISC. Sitar Sitar			
533 Abyss 2 Abyss2 534 Abyss 3 Abyss3 535 Spectrum Spectrum 536 Spectrum 2 Spectru2 537 Spectrum 3 Spectru3 ETHNIC MISC. Sitar Sitar			
534 Abyss 3 Abyss3 535 Spectrum Spectrum 536 Spectrum 2 Spectru2 537 Spectrum 3 Spectru3 ETHNIC MISC. 538 Sitar Sitar		,	
535SpectrumSpectrum536Spectrum 2Spectru2537Spectrum 3Spectru3ETHNIC MISC.SitarSitar		,	
536 Spectrum 2 Spectru2 537 Spectrum 3 Spectru3 ETHNIC MISC. 538 Sitar Sitar		,	
537 Spectrum 3 Spectru3 ETHNIC MISC. 538 Sitar Sitar		'	
ETHNIC MISC. 538 Sitar Sitar			
538 Sitar Sitar		·	Spectru3
539 Sitar 2 Sitar 2			
	539	Sitar 2	Sitar2

540	Detuned Sitar	DetSitar	
541	Banjo	Banjo	
542	Banjo 2	Banjo2	
543	Shamisen	Shamisn	
544	Shamisen 2	Shamisn2	
545	Shamisen 3	Shamisn3	
546	Koto	Koto	
547	Koto 2	Koto2	
548	Koto 3	Koto3	
549	Kalimba	Kalimba	
550	Kalimba 2	Kalimba2	
551	Kalimba 3	Kalimba3	
552	Bagpipe	Bagpipe	
553	Bagpipe 2	Bagpipe2	
554	Fiddle	Fiddle	
555	Fiddle 2	Fiddle2	
556	Shania	Shania	
557	Shania 2	Shania2	
PERC	CUSSIVE		
558	Tinkle Bell	TnklBell	
559	Agogo	Agogo	
560	Steel Drums	StelDrum	
561	Bass Drum	BassDrum	
562	Wood Block	WoodBlok	
563	Snare	Snare	
564	Taiko Drum	TaikoDrm	
565	Melodic Tom	MelodTom	
566	Synth Drum	SynDrum	
567	Dynamics jump	Dynjump	
568	Reverse Cymbal	RevCymbl	
SFX			
569	Guitar Fret Noise	FretNoiz	
570	Breath Noise	BrthNoiz	
571	Seashore	Seashore	
572	Bird Tweet	Tweet	
573	Telephone Ring	Telphone	
574	Helicopter	Helicptr	
575	Applause	Applause	
576	Gunshot	Gunshot	
577	Fall	Fall	
SYNT	TH SFX		
578	Standard Drum Set	StandSet	
579	Rock Drum Set	RockSet	
580	Electronic Drum Set	ElecSet	













Style List

NI-	Facility Name	LOD Name		
No.	English Name	LCD Name		
LATI				
1	Cha Cha	ChaCha		
2	Pop Cha Cha	P.ChaCha		
3	Rhumba	Rhumba		
4	Pop Rhumba	P.Rhumba		
5	Bossa Nova 1	Bossa1		
6	Bossa Nova 2	Bossa2		
7	Tango	Tango		
8	Jazz Samba	JazSamba		
9	Reggae	Reggae		
10	Pop Reggae	P.Reggae		
DAN	CE 1			
11	Disco 1	Disco1		
12	Disco 2	Disco2		
13	Disco Funk	DiscFunk		
14	Dance	Dance		
15	House 1	House1		
16	House 2	House2		
17	Rap	Rap		
18	Euro Beat	EuroBeat		
19	Нір Нор	НірНор		
20	Techno	Techno		
BEA	T & POP 1			
21	8 Beat 1	8Beat1		
22	8 Beat 2	8Beat2		
23	8 Beat 3	8Beat3		
24	8 Beat 4	8Beat4		
25	60's 8 Beat	60's8Bt		
26	8 Beat Ballad	8BtBld		
27	8 Beat Rock	8BtRock		
28	16 Beat 1	16Beat1		
29	16 Beat 2	16Beat2		
30	16 Beat Pop	16BtPop		
31	16 Beat Shuffle	16BtShfl		
32	Ballad	Ballad		
33	Slow Ballad	SlowBld		
34	16 Beat Ballad	16BtBld		
35	Unplugged	Unpluged		
ROC				
36	Rock	Rock		
37	Pop Rock	PopRock		
38	Fast Rock	FastRock		
39	Slow Rock 1	SlwRock1		
40	Slow Rock 2	SlwRock2		
41	Rock & Roll	RockRoll		
42	Heavy Metal	H.Metal		
43	Blues Boogie	B.Boogie		
44	Blues	Blues		
45	Shuffle	Shuffle		
46	Blues Shuffle	B.Shufle		
47	Rock Shuffle	R.Shufle		
48	Charleston	Charston		
		Ondiaton		
SOUL & FUNK 1				
49 50	Funky Pop	FunkyPop		
50	Jazz Funk	JazzFunk		

_		
51	Cool Funky	CoolFunk
52	Soul 1	Soul1
53	Soul 2	Soul2
54	Soul Shuffle	SoulShfl
55	Soul Blues	SoulBlue
56	R&B	R&B
57	6/8 Gospel	6/8Gospl
58	Pop Groove	PopGrove
JAZZ		FopGiove
59		Curing
60	Swing Cool Jazz	Swing CoolJazz
61	Pop Swing	PopSwing
62	Swing Fox	SwingFox
63	Big Band	BigBand
64	Big Band Medium	BandMedi
65	Jazz Waltz	JazWaltz
66	Ragtime	Ragtime
67	Dixieland	Dixeland
68	Quick Step	QuickStp
COL	INTRY 1	
69	Country 1	Country1
70	Country 2	Country2
71	Pop Country	PopCntry
72	Country Rock	CtryRock
73	Country Folk	CtryFolk
74	3/4 Country	3/4Ctry
75	Country Waltz	C.Waltz
76		
	Country Shuffle	CtryShfl
77	Country Boogie	C.Boogie
78	Country Blues	C.Blues
79	Country Quick Step	CtryStep
_	-	
80	Bluegrass	Bluegras
80 TRA	Bluegrass DITIONAL 1	Bluegras
80 TRA 81	Bluegrass DITIONAL 1 March 1	Bluegras March1
80 TRA 81 82	Bluegrass DITIONAL 1 March 1 March 2	Bluegras March1 March2
80 TRA 81 82 83	Bluegrass DITIONAL 1 March 1	March1 March2 G.March
80 TRA 81 82 83 84	Bluegrass DITIONAL 1 March 1 March 2	Bluegras March1 March2
80 TRA 81 82 83	Bluegrass DITIONAL 1 March 1 March 2 German March	March1 March2 G.March
80 TRA 81 82 83 84	Bluegrass DITIONAL 1 March 1 March 2 German March 6/8 March	March1 March2 G.March 6/8March
80 TRA 81 82 83 84 85	Bluegrass DITIONAL 1 March 1 March 2 German March 6/8 March Polka	March1 March2 G.March 6/8March Polka
80 TRA 81 82 83 84 85	Bluegrass DITIONAL 1 March 1 March 2 German March 6/8 March Polka Pop Polka	March1 March2 G.March 6/8March Polka PopPolka
80 TRA 81 82 83 84 85 86	Bluegrass DITIONAL 1 March 1 March 2 German March 6/8 March Polka Pop Polka Waltz	March1 March2 G.March 6/8March Polka PopPolka Waltz
80 TRA 81 82 83 84 85 86 87	Bluegrass DITIONAL 1 March 1 March 2 German March 6/8 March Polka Pop Polka Waltz Slow Waltz	Bluegras March1 March2 G.March 6/8March Polka PopPolka Waltz SloWaltz
80 TRA 81 82 83 84 85 86 87 88 89	Bluegrass DITIONAL 1 March 1 March 2 German March 6/8 March Polka Pop Polka Waltz Slow Waltz Vienna Waltz Musette	March1 March2 G.March 6/8March Polka PopPolka Waltz SloWaltz VieWaltz
80 TRA 81 82 83 84 85 86 87 88 89 90	Bluegrass DITIONAL 1 March 1 March 2 German March 6/8 March Polka Pop Polka Waltz Slow Waltz Vienna Waltz Musette JIST 1	Bluegras March1 March2 G.March 6/8March Polka PopPolka Waltz SloWaltz VieWaltz Musette
80 TRA 81 82 83 84 85 86 87 88 89 90 PIAN 91	Bluegrass DITIONAL 1 March 1 March 2 German March 6/8 March Polka Pop Polka Waltz Slow Waltz Vienna Waltz Musette IIST 1 Piano 8 Beat	Bluegras March1 March2 G.March 6/8March Polka PopPolka Waltz SloWaltz VieWaltz Musette Pno8Beat
80 TRA 81 82 83 84 85 86 87 88 89 90 PIAN 91	Bluegrass DITIONAL 1 March 1 March 2 German March 6/8 March Polka Pop Polka Waltz Slow Waltz Vienna Waltz Vienna Waltz Musette JIST 1 Piano 8 Beat Piano Ballad	Bluegras March1 March2 G.March 6/8March Polka PopPolka Waltz SloWaltz VieWaltz Musette Pno8Beat PnoBalad
80 TRA 81 82 83 84 85 86 87 88 89 90 PIAN 91 92 93	Bluegrass DITIONAL 1 March 1 March 2 German March 6/8 March Polka Pop Polka Waltz Slow Waltz Vienna Waltz Musette NIST 1 Piano 8 Beat Piano Bolgie	Bluegras March1 March2 G.March 6/8March Polka PopPolka Waltz SloWaltz VieWaltz Musette Pno8Beat PnoBalad PnoBogie
80 TRA 81 82 83 84 85 86 87 88 89 90 PIAN 91 92 93	Bluegrass DITIONAL 1 March 1 March 2 German March 6/8 March Polka Pop Polka Waltz Slow Waltz Vienna Waltz Musette IIST 1 Piano 8 Beat Piano Ballad Piano Boogie Piano Jazz	Bluegras March1 March2 G.March 6/8March Polka PopPolka Waltz SloWaltz VieWaltz Musette Pno8Beat PnoBalad PnoBogie PnoJazz
80 TRA 81 82 83 84 85 86 87 88 89 90 PIAN 91 92 93 94 95	Bluegrass DITIONAL 1 March 1 March 2 German March 6/8 March Polka Pop Polka Waltz Slow Waltz Vienna Waltz Musette IIST 1 Piano 8 Beat Piano Ballad Piano Boogie Piano Jazz Piano Swing	Bluegras March1 March2 G.March 6/8March Polka PopPolka Waltz SloWaltz VieWaltz Musette Pno8Beat PnoBalad PnoBogie PnoJazz PnoSwing
80 TRA 81 82 83 84 85 86 87 88 89 90 PIAN 91 92 93 94 95 96	Bluegrass DITIONAL 1 March 1 March 2 German March 6/8 March Polka Pop Polka Waltz Slow Waltz Vienna Waltz Musette IIST 1 Piano 8 Beat Piano Ballad Piano Boogie Piano Jazz Piano Swing Piano Jazz Waltz	Bluegras March1 March2 G.March 6/8March Polka PopPolka Waltz SloWaltz VieWaltz Musette Pno8Beat PnoBalad PnoBogie PnoJazz PnoSwing P.JWaltz
80 TRA 81 82 83 84 85 86 87 88 89 90 PIAN 91 92 93 94 95 96	Bluegrass DITIONAL 1 March 1 March 2 German March 6/8 March Polka Pop Polka Waltz Slow Waltz Vienna Waltz Musette IIST 1 Piano 8 Beat Piano Ballad Piano Boogie Piano Jazz Piano Swing Piano Jazz Waltz Piano Twist	Bluegras March1 March2 G.March 6/8March Polka PopPolka Waltz SloWaltz VieWaltz Musette Pno8Beat PnoBalad PnoBogie PnoJazz PnoSwing P.JWaltz PnoTwist
80 TRA 81 82 83 84 85 86 87 88 89 90 PIAN 91 92 93 94 95 96 97	Bluegrass DITIONAL 1 March 1 March 2 German March 6/8 March Polka Pop Polka Waltz Slow Waltz Vienna Waltz Musette IIST 1 Piano 8 Beat Piano Ballad Piano Boogie Piano Jazz Piano Swing Piano Jazz Waltz Piano Twist Piano March	Bluegras March1 March2 G.March 6/8March Polka PopPolka Waltz SloWaltz VieWaltz Musette Pno8Beat PnoBalad PnoBogie PnoJazz PnoSwing P.JWaltz PnoTwist PnoMarch
80 TRA 81 82 83 84 85 86 87 88 89 90 PIAN 91 92 93 94 95 96 97 98	Bluegrass DITIONAL 1 March 1 March 2 German March 6/8 March Polka Pop Polka Waltz Slow Waltz Vienna Waltz Vienna Waltz Musette JIST 1 Piano 8 Beat Piano Ballad Piano Boogie Piano Jazz Piano Swing Piano Jazz Waltz Piano Twist Piano March Piano 6/8 March	Bluegras March1 March2 G.March 6/8March Polka PopPolka Waltz SloWaltz VieWaltz Musette Pno8Beat PnoBalad PnoBogie PnoJazz PnoSwing P.JWaltz PnoTwist PnoMarch Pno6/8Mr
80 TRA 81 82 83 84 85 86 87 88 89 90 PIAN 91 92 93 94 95 96 97 98 99	Bluegrass DITIONAL 1 March 1 March 2 German March 6/8 March Polka Pop Polka Waltz Slow Waltz Vienna Waltz Vienna Waltz Musette NST 1 Piano 8 Beat Piano Ballad Piano Boogie Piano Jazz Piano Swing Piano Jazz Waltz Piano Twist Piano March Piano 6/8 March Piano Waltz	Bluegras March1 March2 G.March 6/8March Polka PopPolka Waltz SloWaltz VieWaltz Musette Pno8Beat PnoBalad PnoBogie PnoJazz PnoSwing P.JWaltz PnoTwist PnoMarch
80 TRA 81 82 83 84 85 86 87 88 89 90 PIAN 91 92 93 94 95 96 97 98 99 100 LATI	Bluegrass DITIONAL 1 March 1 March 2 German March 6/8 March Polka Pop Polka Waltz Slow Waltz Vienna Waltz Vienna Waltz Musette JIST 1 Piano 8 Beat Piano Ballad Piano Boogie Piano Jazz Piano Swing Piano Jazz Waltz Piano Twist Piano March Piano 6/8 March Piano Waltz N 2	Bluegras March1 March2 G.March 6/8March Polka PopPolka Waltz SloWaltz VieWaltz Musette Pno8Beat PnoBalad PnoBogie PnoJazz PnoSwing P.JWaltz PnoTwist PnoMarch Pno6/8Mr PnoWaltz
80 TRA 81 82 83 84 85 86 87 88 89 90 PIAN 91 92 93 94 95 96 97 98 99 100 LATI	Bluegrass DITIONAL 1 March 1 March 2 German March 6/8 March Polka Pop Polka Waltz Slow Waltz Vienna Waltz Musette JIST 1 Piano 8 Beat Piano Ballad Piano Boogie Piano Jazz Piano Swing Piano Jazz Waltz Piano Twist Piano March Piano 6/8 March Piano Waltz N 2 Cha Cha-2	Bluegras March1 March2 G.March 6/8March Polka PopPolka Waltz SloWaltz VieWaltz Musette Pno8Beat PnoBalad PnoBogie PnoJazz PnoSwing P.JWaltz PnoTwist PnoMarch Pno6/8Mr PnoWaltz ChaCha2
80 TRA 81 82 83 84 85 86 87 88 89 90 PIAN 91 92 93 94 95 96 97 98 99 100 LATI	Bluegrass DITIONAL 1 March 1 March 2 German March 6/8 March Polka Pop Polka Waltz Slow Waltz Vienna Waltz Musette JIST 1 Piano 8 Beat Piano Ballad Piano Boogie Piano Jazz Piano Swing Piano Jazz Waltz Piano Twist Piano March Piano Waltz N 2 Cha Cha-2 Pop Cha Cha-2	Bluegras March1 March2 G.March 6/8March Polka PopPolka Waltz SloWaltz VieWaltz Musette Pno8Beat PnoBalad PnoBogie PnoJazz PnoSwing P.JWaltz PnoTwist PnoMarch Pno6/8Mr PnoWaltz
80 TRA 81 82 83 84 85 86 87 88 89 90 PIAN 91 92 93 94 95 96 97 98 99 100 LATI	Bluegrass DITIONAL 1 March 1 March 2 German March 6/8 March Polka Pop Polka Waltz Slow Waltz Vienna Waltz Musette JIST 1 Piano 8 Beat Piano Ballad Piano Boogie Piano Jazz Piano Swing Piano Jazz Waltz Piano Twist Piano March Piano 6/8 March Piano Waltz N 2 Cha Cha-2	Bluegras March1 March2 G.March 6/8March Polka PopPolka Waltz SloWaltz VieWaltz Musette Pno8Beat PnoBalad PnoBogie PnoJazz PnoSwing P.JWaltz PnoTwist PnoMarch Pno6/8Mr PnoWaltz ChaCha2
80 TRA 81 82 83 84 85 86 87 88 89 90 PIAN 91 92 93 94 95 96 97 98 99 100 LATI 101	Bluegrass DITIONAL 1 March 1 March 2 German March 6/8 March Polka Pop Polka Waltz Slow Waltz Vienna Waltz Musette JIST 1 Piano 8 Beat Piano Ballad Piano Boogie Piano Jazz Piano Swing Piano Jazz Waltz Piano Twist Piano March Piano Waltz N 2 Cha Cha-2 Pop Cha Cha-2	Bluegras March1 March2 G.March 6/8March Polka PopPolka Waltz SloWaltz VieWaltz Musette Pno8Beat PnoBalad PnoBogie PnoJazz PnoSwing P.JWaltz PnoTwist PnoMarch Pno6/8Mr PnoWaltz ChaCha2 P.ChaCa2
80 TRA 81 82 83 84 85 86 87 88 89 90 PIAN 91 92 93 94 95 96 97 98 99 100 LATI 101 102 103	Bluegrass DITIONAL 1 March 1 March 2 German March 6/8 March Polka Pop Polka Waltz Slow Waltz Vienna Waltz Musette IIST 1 Piano 8 Beat Piano Ballad Piano Boogie Piano Jazz Piano Swing Piano Jazz Waltz Piano March Piano March Piano Waltz N 2 Cha Cha-2 Pop Cha Cha-2 Rhumba-2	Bluegras March1 March2 G.March 6/8March Polka PopPolka Waltz SloWaltz VieWaltz Musette Pno8Beat PnoBalad PnoBogie PnoJazz PnoSwing P.JWaltz PnoTwist PnoMarch Pno6/8Mr PnoWaltz ChaCha2 Rhumba2













162	Swing Fox-2	SwinFox2
	Big Band-2	BigBand2
	Big Band Medium-2	BandMed2
	Jazz Waltz-2	JzWaltz2
	Ragtime-2	Ragtime2
-	Dixieland-2	Dixland2
\vdash	Quick Step-2	QuickSp2
	NTRY 2	- Caronopi
	Country 1-2	Cntry1-2
	Country 2-2	Cntry2-2
-	Pop Country-2	PopCtry2
$\overline{}$	Country Rock-2	CtryRk-2
	Country Folk-2	CtryFok2
	3/4 Country -2	3/4Ctry2
	Country Waltz-2	C.Waltz2
	Country Shuffle-2	CtryShf2
177	Country Boogie-2	C.Bogie2
	Country Blues-2	C.Blues2
	Country Quick Step-2	CtryStp2
180	Bluegrass-2	Bluegra2
	DITIONAL 2	
181	March 1-2	March1-2
182	March 2-2	March2-2
183	German March-2	G.March2
184	6/8 March-2	6/8Marc2
185	Polka-2	Polka-2
186	Pop Polka-2	PopPoka2
187	Waltz-2	Waltz-2
188	Slow Waltz-2	SIWaltz2
189	Vienna Waltz-2	ViWaltz2
190	Musette-2	Musette2
PIAN	IST 2	
191	Piano 8 Beat-2	Pno8Bt-2
192	Piano Ballad-2	PnoBald2
	Piano Boogie-2	PnoBogi2
194	Piano Jazz-2	PnoJazz2
$\overline{}$	Piano Swing-2	PnoSwin2
196	Piano Jazz Waltz-2	P.JWalz2
197	Piano Twist-2	PnoTwis2
198	Piano March-2	PnoMarc2
199	Piano 6/8 March-2	Pno6/8M2
200	Piano Waltz-2	P.Waltz2



•









Song List

No.	English Name	LCD Name
	ASSIC	
1	Chanson Du Toreador	Toreador
2	Meditation	Meditati
3	Wiegenlied	WieGenli
4	A Lover's Concerto	Concerto
5	Whispering Hope	Whisper
6	From The New World	NewWorld
7	O Sole Mio	OSoleMio
8		
9	Auf Flugeln Des Gesanges Santa Lucia	Gesanges SantaLuc
_		SaniaLuc
10	VORITE Deck The Halls	DeckHall
11		
	Old Folks At Home	OldFolks
12	Camptown Races	C.Races
13	Oh! Susanna	Susanna
14	Jeanie With The Light Brown Hair	Jeanie
15	Long Long Ago	LongAgo
16	Annie Laurie	AnnieLa
17	My Old Kentucky Home	Kentucky
18	Turkey In The Straw	TukyStaw
19	Aloha Oe	AlohaOe
20	Carry Me Back To Old Virginny	Virginny
21	The Blue-Bells Of Scotland	BlueBell
22	Joy To The World	JoyWorld
23	Jingle Bells	JingBell
24	Battle Hymne Of The Republic	BatlHyme
25	Silent Night	SltNight
26	Ode To Joy	OdeToJoy
27	My Bonnie	MyBonnie
28	La Cucaracha	Cucarach
29	Yellow Rose Of Texas	YellRose
30	The Wabash Cannon Ball	CannBall
31	Red River Valley	RedRiver
32	Dreaming Of Home And Mother	Dreaming
33	Ring Ring De Banjo	DeBanjo
34	Der Freischutz	DerFreis
35	Tales Of Hoffman	Hoffman
36	Die Forelle	Forelle
FO	LK	
37	Aura Lea	AuraLea
38	When The Saints Go Marching In	Marching
39	Twinkle Twinkle Little Star	Twinkle
40	I've Been Working On The Railroad	WorkRail
41	With Games	WithGame
42	Way Home	WayHome
43	Yankee Doodle	YankeeD
44	Michael Row The Boat Ashore	RowBoat
45	Auld Lang Syne	LangSyne
46	My Darling Clementine	Clemtine
47	Little Brown Jug	BrownJug
48	The House Of The Rising Sun	RiseSun
49	Danny Boy	DannyBoy
50	El Condor Pasa	ElCondor
51	Greensleeves	Sleeves
52	Heidenroslein	Heidenro
J2	I ICIGCIII OSIGIII	I ICIUCIIIU

53	Wiegenlied 2	Wieglid2	
54	Her Bright Smile Haunts Me Still	HerSmile	
55	Old Black Joe	BlackJoe	
56	Old Dog Tray	DogTray	
57	Are You Lonesome Tonight?	Lonesome	
58	Arirang	Arirang	
59	The Quilting Party	TheParty	
60	The Colorado Trail	TheTrail	
61	I'D Like To Be In Texas	InTexas	
62	Shenandoah	Shenando	
63	Down In The Valley	Valley	
64	On Top Of Old Smoky	TopSmoky	
		Allen	
65	Barbara Allen		
66	Careless Love	CaleLove	
67	Sweet Betsy From Pike	SwetPike	
68	Jesse James	James	
69	The Cowboy's Lament	CowboyLa	
KID	'S SONG		
70	Skip To My Lou	SkipMyLo	
71	London Bridge Is Falling Down	Bridge	
72	Home On The Range	HomeRang	
73	This Old Man	OldMan	
74	Polly Wolly Doodle	PlyWlyDo	
75	Sippin' Cider Through A Straw	SipinCid	
76	Home Sweet Home	SwetHome	
77	Mary Had A Little Lamb	MaryLamb	
	-	1	
	TROOM		
	LROOM Valse Brillante Op 34 #3 In F Major	ValOpEMr	
78	Valse Brillante Op 34 #3 In F Major	ValOpFMr MusetDMr	
78 79	Valse Brillante Op 34 #3 In F Major Musette In D Major	MusetDMr	
78 79 80	Valse Brillante Op 34 #3 In F Major Musette In D Major Blue Bird Waltz	· ·	
78 79 80 PIA	Valse Brillante Op 34 #3 In F Major Musette In D Major Blue Bird Waltz NO & KEYBOARD	MusetDMr BlueBird	
78 79 80 PIA 81	Valse Brillante Op 34 #3 In F Major Musette In D Major Blue Bird Waltz NO & KEYBOARD Yankee Doodle (Piano)	MusetDMr BlueBird YankeeD2	
78 79 80 PIA 81 82	Valse Brillante Op 34 #3 In F Major Musette In D Major Blue Bird Waltz NO & KEYBOARD Yankee Doodle (Piano) Kaiser Walzer	MusetDMr BlueBird YankeeD2 Kaiser	
78 79 80 PIA 81 82 83	Valse Brillante Op 34 #3 In F Major Musette In D Major Blue Bird Waltz NO & KEYBOARD Yankee Doodle (Piano) Kaiser Walzer Etude On Leger Lines 2	MusetDMr BlueBird YankeeD2 Kaiser EtudeLL2	
78 79 80 PIA 81 82 83 84	Valse Brillante Op 34 #3 In F Major Musette In D Major Blue Bird Waltz NO & KEYBOARD Yankee Doodle (Piano) Kaiser Walzer Etude On Leger Lines 2 From A Story Book	MusetDMr BlueBird YankeeD2 Kaiser EtudeLL2 StoryBok	
78 79 80 PIA 81 82 83 84 85	Valse Brillante Op 34 #3 In F Major Musette In D Major Blue Bird Waltz NO & KEYBOARD Yankee Doodle (Piano) Kaiser Walzer Etude On Leger Lines 2 From A Story Book Hanon Piano Fingering 1	MusetDMr BlueBird YankeeD2 Kaiser EtudeLL2 StoryBok Hanon1	
78 79 80 PIA 81 82 83 84 85	Valse Brillante Op 34 #3 In F Major Musette In D Major Blue Bird Waltz NO & KEYBOARD Yankee Doodle (Piano) Kaiser Walzer Etude On Leger Lines 2 From A Story Book Hanon Piano Fingering 1 Hanon Piano Fingering 2	MusetDMr BlueBird YankeeD2 Kaiser EtudeLL2 StoryBok Hanon1 Hanon2	
78 79 80 PIA 81 82 83 84 85	Valse Brillante Op 34 #3 In F Major Musette In D Major Blue Bird Waltz NO & KEYBOARD Yankee Doodle (Piano) Kaiser Walzer Etude On Leger Lines 2 From A Story Book Hanon Piano Fingering 1 Hanon Piano Fingering 2 Hanon Piano Fingering 3	MusetDMr BlueBird YankeeD2 Kaiser EtudeLL2 StoryBok Hanon1 Hanon2 Hanon3	
78 79 80 PIA 81 82 83 84 85 86	Valse Brillante Op 34 #3 In F Major Musette In D Major Blue Bird Waltz NO & KEYBOARD Yankee Doodle (Piano) Kaiser Walzer Etude On Leger Lines 2 From A Story Book Hanon Piano Fingering 1 Hanon Piano Fingering 2 Hanon Piano Fingering 3 Hanon Piano Fingering 4	MusetDMr BlueBird YankeeD2 Kaiser EtudeLL2 StoryBok Hanon1 Hanon2	
78 79 80 PIA 81 82 83 84 85 86 87	Valse Brillante Op 34 #3 In F Major Musette In D Major Blue Bird Waltz NO & KEYBOARD Yankee Doodle (Piano) Kaiser Walzer Etude On Leger Lines 2 From A Story Book Hanon Piano Fingering 1 Hanon Piano Fingering 2 Hanon Piano Fingering 3	MusetDMr BlueBird YankeeD2 Kaiser EtudeLL2 StoryBok Hanon1 Hanon2 Hanon3	
78 79 80 PIA 81 82 83 84 85 86 87	Valse Brillante Op 34 #3 In F Major Musette In D Major Blue Bird Waltz NO & KEYBOARD Yankee Doodle (Piano) Kaiser Walzer Etude On Leger Lines 2 From A Story Book Hanon Piano Fingering 1 Hanon Piano Fingering 2 Hanon Piano Fingering 3 Hanon Piano Fingering 4	MusetDMr BlueBird YankeeD2 Kaiser EtudeLL2 StoryBok Hanon1 Hanon2 Hanon3 Hanon4	
78 79 80 PIA 81 82 83 84 85 86 87 88	Valse Brillante Op 34 #3 In F Major Musette In D Major Blue Bird Waltz NO & KEYBOARD Yankee Doodle (Piano) Kaiser Walzer Etude On Leger Lines 2 From A Story Book Hanon Piano Fingering 1 Hanon Piano Fingering 2 Hanon Piano Fingering 3 Hanon Piano Fingering 4 Hanon Piano Fingering 5	MusetDMr BlueBird YankeeD2 Kaiser EtudeLL2 StoryBok Hanon1 Hanon2 Hanon3 Hanon4 Hanon5	
78 79 80 PIA 81 82 83 84 85 86 87 88 89	Valse Brillante Op 34 #3 In F Major Musette In D Major Blue Bird Waltz NO & KEYBOARD Yankee Doodle (Piano) Kaiser Walzer Etude On Leger Lines 2 From A Story Book Hanon Piano Fingering 1 Hanon Piano Fingering 2 Hanon Piano Fingering 3 Hanon Piano Fingering 4 Hanon Piano Fingering 5 Hanon Piano Fingering 6	MusetDMr BlueBird YankeeD2 Kaiser EtudeLL2 StoryBok Hanon1 Hanon2 Hanon3 Hanon4 Hanon5 Hanon6	
78 79 80 PIA 81 82 83 84 85 86 87 88 89 90	Valse Brillante Op 34 #3 In F Major Musette In D Major Blue Bird Waltz NO & KEYBOARD Yankee Doodle (Piano) Kaiser Walzer Etude On Leger Lines 2 From A Story Book Hanon Piano Fingering 1 Hanon Piano Fingering 2 Hanon Piano Fingering 3 Hanon Piano Fingering 4 Hanon Piano Fingering 5 Hanon Piano Fingering 6 Hanon Piano Fingering 7	MusetDMr BlueBird YankeeD2 Kaiser EtudeLL2 StoryBok Hanon1 Hanon2 Hanon3 Hanon4 Hanon5 Hanon6 Hanon7	
78 79 80 PIA 81 82 83 84 85 86 87 88 89 90 91	Valse Brillante Op 34 #3 In F Major Musette In D Major Blue Bird Waltz NO & KEYBOARD Yankee Doodle (Piano) Kaiser Walzer Etude On Leger Lines 2 From A Story Book Hanon Piano Fingering 1 Hanon Piano Fingering 2 Hanon Piano Fingering 3 Hanon Piano Fingering 4 Hanon Piano Fingering 5 Hanon Piano Fingering 6 Hanon Piano Fingering 7 Basic Tutorial Beyer Piano 8	MusetDMr BlueBird YankeeD2 Kaiser EtudeLL2 StoryBok Hanon1 Hanon2 Hanon3 Hanon4 Hanon5 Hanon6 Hanon7 Beyer8	
78 79 80 PIA 81 82 83 84 85 86 87 88 89 90 91 92 93	Valse Brillante Op 34 #3 In F Major Musette In D Major Blue Bird Waltz NO & KEYBOARD Yankee Doodle (Piano) Kaiser Walzer Etude On Leger Lines 2 From A Story Book Hanon Piano Fingering 1 Hanon Piano Fingering 2 Hanon Piano Fingering 3 Hanon Piano Fingering 4 Hanon Piano Fingering 5 Hanon Piano Fingering 6 Hanon Piano Fingering 7 Basic Tutorial Beyer Piano 8 Basic Tutorial Beyer Piano 12 Basic Tutorial Beyer Piano 13	MusetDMr BlueBird YankeeD2 Kaiser EtudeLL2 StoryBok Hanon1 Hanon2 Hanon3 Hanon4 Hanon5 Hanon6 Hanon7 Beyer8 Beyer12 Beyer13	
78 79 80 PIA 81 82 83 84 85 86 87 88 89 90 91 92 93 94	Valse Brillante Op 34 #3 In F Major Musette In D Major Blue Bird Waltz NO & KEYBOARD Yankee Doodle (Piano) Kaiser Walzer Etude On Leger Lines 2 From A Story Book Hanon Piano Fingering 1 Hanon Piano Fingering 2 Hanon Piano Fingering 3 Hanon Piano Fingering 4 Hanon Piano Fingering 5 Hanon Piano Fingering 6 Hanon Piano Fingering 7 Basic Tutorial Beyer Piano 8 Basic Tutorial Beyer Piano 12 Basic Tutorial Beyer Piano 13 Basic Tutorial Beyer Piano 14	MusetDMr BlueBird YankeeD2 Kaiser EtudeLL2 StoryBok Hanon1 Hanon2 Hanon3 Hanon4 Hanon5 Hanon6 Hanon7 Beyer8 Beyer12 Beyer13 Beyer14	
78 79 80 PIA 81 82 83 84 85 86 87 88 90 91 92 93 94 95 96	Valse Brillante Op 34 #3 In F Major Musette In D Major Blue Bird Waltz NO & KEYBOARD Yankee Doodle (Piano) Kaiser Walzer Etude On Leger Lines 2 From A Story Book Hanon Piano Fingering 1 Hanon Piano Fingering 2 Hanon Piano Fingering 3 Hanon Piano Fingering 4 Hanon Piano Fingering 5 Hanon Piano Fingering 6 Hanon Piano Fingering 7 Basic Tutorial Beyer Piano 8 Basic Tutorial Beyer Piano 13 Basic Tutorial Beyer Piano 14 Basic Tutorial Beyer Piano 15	MusetDMr BlueBird YankeeD2 Kaiser EtudeLL2 StoryBok Hanon1 Hanon2 Hanon3 Hanon4 Hanon5 Hanon6 Hanon7 Beyer8 Beyer12 Beyer12 Beyer14 Beyer15	
78 79 80 PIA 81 82 83 84 85 86 87 88 90 91 92 93 94 95 96	Valse Brillante Op 34 #3 In F Major Musette In D Major Blue Bird Waltz NO & KEYBOARD Yankee Doodle (Piano) Kaiser Walzer Etude On Leger Lines 2 From A Story Book Hanon Piano Fingering 1 Hanon Piano Fingering 2 Hanon Piano Fingering 3 Hanon Piano Fingering 4 Hanon Piano Fingering 5 Hanon Piano Fingering 6 Hanon Piano Fingering 7 Basic Tutorial Beyer Piano 8 Basic Tutorial Beyer Piano 12 Basic Tutorial Beyer Piano 14 Basic Tutorial Beyer Piano 15 Basic Tutorial Beyer Piano 15	MusetDMr BlueBird YankeeD2 Kaiser EtudeLL2 StoryBok Hanon1 Hanon2 Hanon3 Hanon4 Hanon5 Hanon6 Hanon7 Beyer8 Beyer12 Beyer13 Beyer14 Beyer15 Beyer16	
78 79 80 PIA 81 82 83 84 85 86 87 88 89 90 91 92 93 94 95 96	Valse Brillante Op 34 #3 In F Major Musette In D Major Blue Bird Waltz NO & KEYBOARD Yankee Doodle (Piano) Kaiser Walzer Etude On Leger Lines 2 From A Story Book Hanon Piano Fingering 1 Hanon Piano Fingering 2 Hanon Piano Fingering 3 Hanon Piano Fingering 4 Hanon Piano Fingering 5 Hanon Piano Fingering 7 Basic Tutorial Beyer Piano 8 Basic Tutorial Beyer Piano 12 Basic Tutorial Beyer Piano 14 Basic Tutorial Beyer Piano 15 Basic Tutorial Beyer Piano 15 Basic Tutorial Beyer Piano 16 Basic Tutorial Beyer Piano 16	MusetDMr BlueBird YankeeD2 Kaiser EtudeLL2 StoryBok Hanon1 Hanon2 Hanon3 Hanon4 Hanon5 Hanon6 Hanon7 Beyer8 Beyer12 Beyer13 Beyer14 Beyer15 Beyer16 Beyer18	
78 79 80 PIA 81 82 83 84 85 86 87 88 89 90 91 92 93 94 95 96 97 98	Valse Brillante Op 34 #3 In F Major Musette In D Major Blue Bird Waltz NO & KEYBOARD Yankee Doodle (Piano) Kaiser Walzer Etude On Leger Lines 2 From A Story Book Hanon Piano Fingering 1 Hanon Piano Fingering 2 Hanon Piano Fingering 3 Hanon Piano Fingering 4 Hanon Piano Fingering 5 Hanon Piano Fingering 7 Basic Tutorial Beyer Piano 8 Basic Tutorial Beyer Piano 12 Basic Tutorial Beyer Piano 13 Basic Tutorial Beyer Piano 14 Basic Tutorial Beyer Piano 15 Basic Tutorial Beyer Piano 16 Basic Tutorial Beyer Piano 18 Basic Tutorial Beyer Piano 18 Basic Tutorial Beyer Piano 18 Basic Tutorial Beyer Piano 19	MusetDMr BlueBird YankeeD2 Kaiser EtudeLL2 StoryBok Hanon1 Hanon2 Hanon3 Hanon4 Hanon5 Hanon6 Hanon7 Beyer8 Beyer12 Beyer13 Beyer14 Beyer15 Beyer16 Beyer18 Beyer19	
78 79 80 PIA 81 82 83 84 85 86 87 88 89 90 91 92 93 94 95 96 97 98 99 100	Valse Brillante Op 34 #3 In F Major Musette In D Major Blue Bird Waltz NO & KEYBOARD Yankee Doodle (Piano) Kaiser Walzer Etude On Leger Lines 2 From A Story Book Hanon Piano Fingering 1 Hanon Piano Fingering 2 Hanon Piano Fingering 3 Hanon Piano Fingering 4 Hanon Piano Fingering 5 Hanon Piano Fingering 6 Hanon Piano Fingering 7 Basic Tutorial Beyer Piano 8 Basic Tutorial Beyer Piano 12 Basic Tutorial Beyer Piano 14 Basic Tutorial Beyer Piano 15 Basic Tutorial Beyer Piano 15 Basic Tutorial Beyer Piano 16 Basic Tutorial Beyer Piano 18 Basic Tutorial Beyer Piano 18 Basic Tutorial Beyer Piano 19 Basic Tutorial Beyer Piano 20	MusetDMr BlueBird YankeeD2 Kaiser EtudeLL2 StoryBok Hanon1 Hanon2 Hanon3 Hanon4 Hanon5 Hanon6 Hanon7 Beyer8 Beyer12 Beyer13 Beyer14 Beyer15 Beyer16 Beyer16 Beyer18 Beyer19 Beyer20	
78 79 80 PIA 81 82 83 84 85 86 87 88 90 91 92 93 94 95 96 97 98 99 1000	Valse Brillante Op 34 #3 In F Major Musette In D Major Blue Bird Waltz NO & KEYBOARD Yankee Doodle (Piano) Kaiser Walzer Etude On Leger Lines 2 From A Story Book Hanon Piano Fingering 1 Hanon Piano Fingering 2 Hanon Piano Fingering 3 Hanon Piano Fingering 4 Hanon Piano Fingering 5 Hanon Piano Fingering 6 Hanon Piano Fingering 7 Basic Tutorial Beyer Piano 8 Basic Tutorial Beyer Piano 12 Basic Tutorial Beyer Piano 13 Basic Tutorial Beyer Piano 14 Basic Tutorial Beyer Piano 15 Basic Tutorial Beyer Piano 16 Basic Tutorial Beyer Piano 18 Basic Tutorial Beyer Piano 18 Basic Tutorial Beyer Piano 19 Basic Tutorial Beyer Piano 20 Cuckoo	MusetDMr BlueBird YankeeD2 Kaiser EtudeLL2 StoryBok Hanon1 Hanon2 Hanon3 Hanon4 Hanon5 Hanon6 Hanon7 Beyer8 Beyer12 Beyer13 Beyer14 Beyer15 Beyer16 Beyer16 Beyer18 Beyer19 Beyer20 Cuckoo	
78 79 80 PIA 81 82 83 84 85 86 87 88 90 91 92 93 94 95 96 97 98 99 100 101 102	Valse Brillante Op 34 #3 In F Major Musette In D Major Blue Bird Waltz NO & KEYBOARD Yankee Doodle (Piano) Kaiser Walzer Etude On Leger Lines 2 From A Story Book Hanon Piano Fingering 1 Hanon Piano Fingering 2 Hanon Piano Fingering 3 Hanon Piano Fingering 4 Hanon Piano Fingering 5 Hanon Piano Fingering 6 Hanon Piano Fingering 7 Basic Tutorial Beyer Piano 8 Basic Tutorial Beyer Piano 12 Basic Tutorial Beyer Piano 14 Basic Tutorial Beyer Piano 15 Basic Tutorial Beyer Piano 15 Basic Tutorial Beyer Piano 16 Basic Tutorial Beyer Piano 18 Basic Tutorial Beyer Piano 18 Basic Tutorial Beyer Piano 19 Basic Tutorial Beyer Piano 19 Basic Tutorial Beyer Piano 20 Cuckoo Basic Tutorial Beyer Piano 21	MusetDMr BlueBird YankeeD2 Kaiser EtudeLL2 StoryBok Hanon1 Hanon2 Hanon3 Hanon4 Hanon5 Hanon6 Hanon7 Beyer8 Beyer12 Beyer13 Beyer14 Beyer15 Beyer16 Beyer16 Beyer18 Beyer19 Beyer20 Cuckoo Beyer21	
78 79 80 PIA 81 82 83 84 85 86 87 88 90 91 92 93 94 95 96 97 98 99 1000	Valse Brillante Op 34 #3 In F Major Musette In D Major Blue Bird Waltz NO & KEYBOARD Yankee Doodle (Piano) Kaiser Walzer Etude On Leger Lines 2 From A Story Book Hanon Piano Fingering 1 Hanon Piano Fingering 2 Hanon Piano Fingering 3 Hanon Piano Fingering 4 Hanon Piano Fingering 5 Hanon Piano Fingering 6 Hanon Piano Fingering 7 Basic Tutorial Beyer Piano 8 Basic Tutorial Beyer Piano 12 Basic Tutorial Beyer Piano 13 Basic Tutorial Beyer Piano 14 Basic Tutorial Beyer Piano 15 Basic Tutorial Beyer Piano 16 Basic Tutorial Beyer Piano 18 Basic Tutorial Beyer Piano 18 Basic Tutorial Beyer Piano 19 Basic Tutorial Beyer Piano 20 Cuckoo	MusetDMr BlueBird YankeeD2 Kaiser EtudeLL2 StoryBok Hanon1 Hanon2 Hanon3 Hanon4 Hanon5 Hanon6 Hanon7 Beyer8 Beyer12 Beyer13 Beyer14 Beyer15 Beyer16 Beyer16 Beyer18 Beyer19 Beyer20 Cuckoo	













Song List

105	Basic Tutorial Beyer Piano 45	Beyer45
106	Christmas Eve	XmasEve
107	Basic Tutorial Beyer Piano 50	Beyer50
108	Basic Tutorial Beyer Piano 52	Beyer52
109	Basic Tutorial Beyer Piano 55	Beyer55
110	Basic Tutorial Beyer Piano 59	Beyer59
111	Beyer Eight Degrees Jump Etude	BeyrJump
112	Basic Tutorial Beyer Piano The Scale Of C Major	BeyerC
113	Basic Tutorial Beyer Piano 65	Beyer65
114	Basic Tutorial Beyer Piano 66	Beyer66
115	Old Folks At Home (Piano)	OldFolk2
116	Basic Tutorial Beyer Piano The Scale Of G Major	BeyerG
117	Basic Tutorial Beyer Piano 70	Beyer70
118	Basic Tutorial Beyer Piano 72	Beyer72
119	Basic Tutorial Beyer Piano 73	Beyer73
120	Basic Tutorial Beyer Piano 74	Beyer74
121	A Little Polish Dance	PolishDc
122	Larghetto	Largheto
123	Minuet 2	Minuet2
124	Prelude	Prelude
125	Duke Aria From "The Rigoletto"	DukeAria
126	Puck	Puck
127	The Happy Farmer	HpFarmer
128	Etude	Etude
129	Dance Of The Four Swans From "Swan Lake"	SwanLake
130	Jesus Saviour Pilot Me	Jesus
131	Old Macdonald Had A Farm	OldAFarm
132	2-Part Invention No.13 In A Minor BWV 784	Invetion
133	Musette	Musette
134	Bourree	Bourree
135	Carl Czerny 599 NO92	599No92
136	Away In A Manger	AwayInAM
137	Marriage Of Figaro	Marriage
138	Angels We Have Heard On High	Angles
139	Waltz	Waltz
140	Did You Ever See A Lassie	Lassie
141	Old France	OldFranc
142	Santa Claus Is Coming To Town	SantComn
143	Minuet 3	Minuet3
144	In The Theatre	Theatre
145	Alfredo And Violetta Column Tower Duet	Alfredo
146	Als Die Alte Mutter Mich Noch lehrte Singen	Mutter
147	At The Ball	AtBall
148	Dancing Raindrops	Raindrop
149	Comin'Round The Mountain	Mountain
150	Song Of The Brook	SofBrook
151	Cotton-pickin' Fingers	CtnPFngs
152	Menuett G Dur 3	MenuettG
153	Knight	Knight
154	Gavotte	Gavotte
155	The Angels Singing	Singing









MIDI Implementation Chart

Function		Transmitted	Recognized	Remarks
Basic Default		1ch	ALL	
Channel	Changed	×	×	
	Default	×	1	
Mode	Messages	×	×	
	Altered	******	×	
Note	Note	12-114	0-127	
Number	:True voice	******	0-127	
Velocity	Note on	○ 9nH,V=1-127	○ 9nH,V=1-127	
,	Note off	× (9nH,V=0)	○(9nH,V=0; 8nH,V=0-127)	
After	key's	×	×	
Touch	Ch's	×	×	
Pitch Bend		0	0	
Control	0	0	0	Bank Select
Change	1	×	0	Modulation
o nango	5	×	×	Portamento Time
	6	×		Data Entry
	7	×		Volume
	10	×		Pan
	11	×	0	Expression
	64	0	0	Sustain Pedal
	65	×	×	Portamento ON/OFF
	66	×		Sostenuto Pedal
	67	×	0	Soft Pedal
	80	×		Reverb Program
	81	×	0	Chorus Program
	91	×		Reverb Level
	93	×		Chorus Level
	120	×		All Sound Off
	121	×		Reset All Controllers
	123	, ,		All Notes Off
Program	0	0	0	All NOIGS OII
Change	:true	******	0-127	
System Exc		×	0	
System	:SongPosition	×	×	
Common	:Song Select	×	×	
Common	:Tune	×	×	
System	:Clock	×	×	
Real Time	:Commands	×	×	
Aux	:LOCAL ON/OFF	^ ×	×	
	:All Notes Off	~ 0	, ° ° ° ° ° ° ° ° ° ° ° ° ° ° ° ° ° ° °	
Messages	:Active sense	×	0	
Moodagoo	:Reset		1	

• Mode 1: OMNI ON, POLY

• Mode 2: OMNI ON MONO

• Mode 3: OMNI OFF, POLY

×: NO

• Mode 4: OMNI OFF, MONO

 $\circ \text{: YES}$

M211K_G03









